

GENERAL CATALOG AND PRODUCT SCHEDULE

Meter Mounting Equipment

www.talonmetering.com





Introduction

Welcome to the Talon utility products catalog and specification guide. This publication is meant to serve as a guide to the various Talon meter socket product families while providing you with a listing of our most common catalog numbers for each family. Only a small percentage of our total offering is listed in this catalog so if you don't see what you are looking for please keep in mind that all of our sockets can be customized to fit your specific needs.

The pages of this catalog will guide you in creating your own catalog number if there isn't one listed to fit your needs. If you need help our network of utility distribution and sales team will be happy to assist you in determining the right socket for you. We've made every effort to make this catalog easy to use and understand. A definition for the headings on the catalog charts is listed to the right. This will assist you in the selection of your meter socket.

Talon has been the standard for quality and innovation for meter mounting equipment for over half a century. The heart of our offering continues to be the HQ lever bypass socket. The basic design of this socket has not changed since its original inception in 1956 making this a solid, time-proven design. We continue to offer the HQ at a competitive price even when faced with lower cost and

lower quality competition. The bypass blade for every HQ is rated for 320 amps making every one of our sockets "Heavy Duty". Our K base products continue to offer the same dependability and cost advantages for "extended range" metering. The residential socket line continues to grow daily as we continuously add or update our products for an ever-changing market.

We hope you find this catalog useful and easy to use. Thank you for your continued support.

Definitions:

Cover Style – Specifies the cover type ring or ringless

Service – UL listed entry points for line side conductors

Terminal – Wide range for line and load lugs

Connector Bypass – Type of bypass installed, if any

Hub Opening – RX = Small base, 2.5" max.;

HD = Large base 4" max.

Barrel Lock – Barrel lock KO and bracket if installed **5th Jaw Catalog Number** – Shows if installed or catalog number to order

RX = Small hub: 3/4'' - -2 - 1/2''HD = Large hub: 3'' - -4''

Index

Product Schedule No.	Applications	Type(s)	Page
402 Residential	135A, 1Ø/3W, OH/UG	UAT1	2 – 3
409 Residential	200A, 1Ø/3W, OH	UAT3	4 – 5
410 Residential	200A, 1Ø/3W, OH/UG	UAT4	6 – 7
411 Residential	200A, 1Ø/3W, UG-sidewire	UAS2,8,9	8 – 9
413 Residential	100A, 1Ø/3W, vertical multi-position	UAXB	10 – 11
414 Residential	100/150A, 1Ø/3W, multi-position	UA12	12 – 13
416 Residential	200A, 1Ø/3W, multi-position	UA14	14 – 15
420 Commercial HQ	200A, 1Ø/3W, 4J, OH/UG- lever bypass	HQ4U	16 – 17
421 Commercial HQ	200A, 1&3Ø/3W, 5J, OH/UG- lever bypass	HQ5U	18 – 19
422 Commercial HQ	200A, 3Ø/4W, 7J, OH/UG- lever bypass	HQ7U	20 – 21
423 Commercial HQ	200A, 1&3Ø/3&4W, 4-7J, OH/UG- lever bypass, stud type	HQSU	22 – 23
424 Commercial HQ	200A, 3Ø/3W, 5J, OH/UG- lever bypass, neutral disc	HQNDU	24 – 25
425 Commercial HQ	200A, 1&3Ø/3&4W, 4-7J, OH/UG- lever bypass, sidewire	HQW	26 – 27
426 Commercial HQ	200A, 1&3Ø/3&4W, 5-7J, OH/UG- lever bypass, multi-position	HQXW	28 – 29
428 Commercial MQ	200A, 1&3Ø/3&4W, 4-7J, OH/UG- non-clamp lever bypass	MQU	30 – 31
430 Commercial HQ	320A, 3/8" Stud, 4-7J, OH/UG- lever bypass, narrow enclosure	HQST	32 – 33
431 Commercial HQ	320A, 3/8" Stud, 4-7J, OH/UG- lever bypass, sidewire, narrow enclosure	HQSWT	34 – 35
435 Commercial HQ	320A, 1/2" Stud, 4-7J, OH/UG- lever bypass, narrow enclosure	HQD	36 – 37
436 Commercial HQ	320A, 1/2" Stud, 4-7J, OH/UG- lever bypass, wide enclosure	HQDB/F	38 – 39
437 Commercial HQ	320A, 1/2"& 3/8" Stud, 4-7J, OH/UG- lever bypass, sidewire, wide enclosure	HQDSW	40 – 41
440 Resi/Comm K4	400A, 1/2" Stud, 1Ø/3W, OH/UG, non-UL, bolt-in meter	K4	42 – 43
443 Resi/Comm K4UT	480A, 1/2" Stud, 1Ø/3W, OH/UG, UL Listed, bolt-in meter	K4UT	44 – 45
447 Commercial K7	400A, 1/2" Stud, 3Ø/4W, OH/UG, UL Listed, bolt-in meter	K7	46 – 47
448 Commercial K7T	480A, 1/2" Stud, 3Ø/4W, OH/UG, UL Listed, bolt-in meter, std & sidewire	K7T & K7SW	48 – 49
418 Residential	200A, 1Ø/3W, multi-position, 1piece lever bypass	UA17	50
465 Commercial PTS	20A, 1&3Ø/3&4W, CT rated w/test switch provision, no bypass	PTS	51
467 Commercial HQT	20A, 1&3Ø/3&4W, CT rated, lever bypass	HQT	52 – 53
469 Commercial HQTS	20A, 1&3Ø/3&4W, CT rated w/test switch provision, lever bypass	HQTS	54 – 55
480 Resi/Comm	100/200/320A pedestals & breaker combos	UAP/UAB	56 – 57
Meter Combinations	·		58
Condominium Meter Paks			59-62
Circuit Breakers			63
Air Conditioner Disconnects			64
Spa Panels			65
Temporary Power Outlet Panels			66-69
497 Lugs	Lugs for devices with studs	N/A	70-71
498 Accessories	Anchor conversion kits, CT conversion kits, hubs, 5th terminals, etc.	N/A	72-73
500 Applications	Electrical service, service type, meter form, socket type	N/A	74
Watthour Meter Forms	7 7		75
Energization of Electrical Equipment			76
Materials and Finishes			77

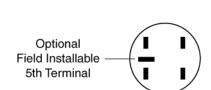
Type UAT1 135A Residential Meter Mounting Equipment

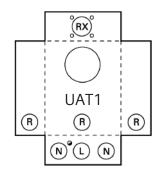
Common Features

- 135A continuous duty rated
- Quad ground on all devices (2) #14-2/0 and (2) #14-#2
- Lay-in 2/0 max lugs
- Steel or aluminum construction
- Glass filled polyester block construction
- Ring or ringless styles
- Horn or no bypass



UAT111-0G



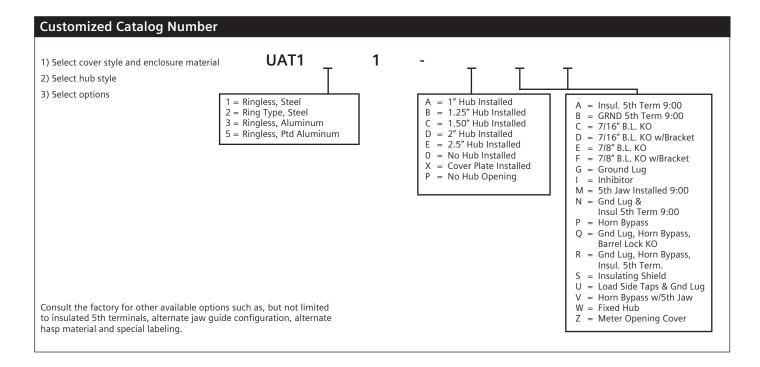


Knock	outs (inches):
① :	1/4
L:	1/2, 3/4, 1, 1-1/4, 1-1/2
N:	3/4, 1, 1-1/4, 1-1/2, 2
R:	1, 1-1/4, 1-1/2, 2
RX:	Ø2.750 HUB OP

										l	
		Terminal		Dime	rsions (i	nches)		Barrel Lock		Catalog Numbe	r
Cover Style	Service	Connector	Bypass	W	Н	D	Hub Opening	Prov.	5th Jaw Kit No.	Aluminum	Steel
Ringless	OH/UG	#14-2/0	None	8.0	11.7	3.6	RX Opening	N/A	H659-0121	UAT131-0G	UAT111-0G
Ringless	OH/UG	#14-2/0	None	8.0	11.7	3.6	RX Opening	N/A	H659-0121	UAT131-0GF	UAT111-0GF ①
Ringless	OH/UG	#14-2/0	None	8.0	11.7	3.6	RX Opening	7/16"	Factory Installed	-	UAT111-0MXA
Ringless	OH/UG	#14-2/0	None	8.0	11.7	3.6	RX Cl. Plate	N/A	H659-0121	-	UAT111-XG
Ringless	OH/UG	#14-2/0	None	8.0	11.7	3.6	RX Cl. Plate	N/A	H659-0121	UAT131-XGF	UAT111-XGF ①
Ringless	ОН	#14-2/0	None	8.0	11.7	3.6	1" Hub Installed	N/A	H659-0121	-	UAT111-AG
Ringless	ОН	#14-2/0	None	8.0	11.7	3.6	1.25" Hub Installed	N/A	H659-0121	-	UAT111-BG
Ringless	ОН	#14-2/0	None	8.0	11.7	3.6	2" Hub Installed	N/A	H659-0121	-	UAT111-DG
Ringless	OH/UG	#14-2/0	Horn	8.0	11.7	3.6	RX Cl. Plate	N/A	H659-0121	-	UAT111-XPQG
Ringless	OH/UG	#14-2/0	Horn	8.0	11.7	3.6	RX Opening	N/A	H659-0121	-	UAT111-0PZ ②
Ringless	OH/UG	#14-2/0	Horn	8.0	11.7	3.6	RX Opening	7/16"	H659-0121	-	UAT111-0PZA
Ringless	OH/UG	#14-2/0	Horn	8.0	11.7	3.6	RX Opening	7/8"	H659-0121	-	UAT111-0PGP
Ringless	OH/UG	#14-2/0	Horn	8.0	11.7	3.6	RX Opening	N/A	H659-0121	UAT131-0PQG	UAT111-0PQG
Ringless	OH/UG	#14-2/0	Horn	8.0	11.7	3.6	RX Cl. Plate	7/16" or 7/8"	Factory Installed	-	UAT111-XQ ③
Ringless	ОН	#14-2/0	Horn	8.0	11.7	3.6	1.25" Hub Installed	N/A	H659-0121	-	UAT111-BPQG
Ringless	ОН	#14-2/0	Horn	8.0	11.7	3.6	1.25" Hub Installed	7/8"	Factory Installed	-	UAT111-BBBU
Ringless	ОН	#14-2/0	Horn	8.0	11.7	3.6	1.50" Hub Installed	N/A	H659-0121	-	UAT111-CP
Ringless	UG	#14-2/0	Horn	8.0	11.7	3.6	Blank Top	N/A	H659-0121	-	UAT111-PH
Ring	OH/UG	#14-2/0	None	8.0	11.7	3.6	RX Cl. Plate	N/A	H659-0121	-	UAT121-XGSP @
Ring	ОН	#14-2/0	None	8.0	11.7	3.6	1.25" Hub Installed	N/A	H659-0121	-	UAT121-BGWR
Ring	UG	#14-2/0	None	8.0	11.7	3.6	Blank Top	N/A	H659-0121	-	UAT121-PGWR
Ring	OH/UG	#14-2/0	None	8.0	11.7	3.6	RX Opening	N/A	Factory Installed	-	UAT121-0BCO ⑤
Ring	ОН	#14-2/0	None	8.0	11.7	3.6	1.25" Hub Installed	N/A	Factory Installed	-	UAT121-BBCO ⑤
Ring	UG	#14-2/0	None	8.0	11.7	3.6	Blank Top	N/A	Factory Installed	-	UAT121-PBCO ⑤
Ringless	ОН	#14-2/0	Horn	8.0	11.7	3.6	1.25" Hub Installed	7/8"	Factory Installed	-	UAT111-XMBL

- ① Includes stainless steel latch and hasp.
- ② Includes cardboard meter opening cover. ③ Includes concentric 7/8" and 7/16" barrel lock K.O.
- (4) Cover attaches via 2 brackets with screws behind meter.
- ⑤ Cover attaches via slider latch behind meter.

Type UAT1 135A Residential Meter Mounting Equipment



General Information:

Capacity: 135 ampere continuous, 600 volts a.c.

Application: Single phase, 3 wire, self-contained convertible to 5 terminal.

Enclosures: All enclosures shown here are ringless, NEMA Type 3R. All enclosures

are available in either 16 gauge painted steel .063 aluminum in natural

finish. (For painted aluminum enclosures, consult factory.)

Block Assembly: Block assemblies are arc and track resistant thermoset.

Terminals: Terminals are lay-in style, tin-plated, extruded aluminum 6061-T6. Blade and external hex types available.

UL: All sockets are UL listed unless otherwise indicated.

ANSI-C12.7: All sockets meet or exceed ANSI-C12-7 standards.

Hubs: Hubs conform to ANSI standard. 2.5" hub maximum.

Barrel Lock Prov.: Includes bracket and knockout.

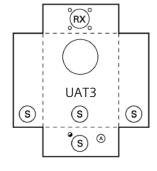
Type UAT3 200A Residential Meter Mounting Equipment

Common Features

- OH only construction
- 200A continuous duty rated
- 250A max rated
- Quad ground on all devices (2) #6-350 kcmil and (2) #2-14
- Lay-in 350 kcmil max lugs
- Steel or aluminum construction
- Glass-filled polyester block construction
- Ring or ringless style
- Horn bypass available







Knock	outs (inches):
① :	1/4
A:	1/2
S:	1, 1-1/4, 1-1/2, 2, 2-1/2
RX:	Ø2.750 HUB 0P



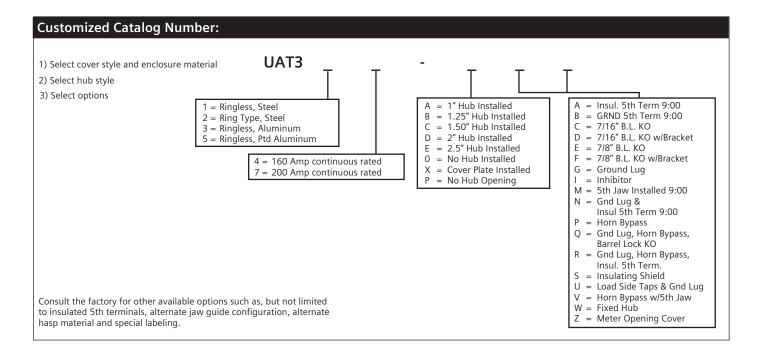
Optional Field Installable 5th Terminal



Cover		Terminal		Dimensions (inches)		nches)		Barrel Lock		Catalog Number		
Style	Service	Connector	Bypass	W	Н	D	Hub Opening	Prov.	5th Jaw Kit No.	Aluminum	Steel	
Ringless	ОН	#6-350 kcmil	None	8.0	14.8	4.5	RX Opening	N/A	H659-0121	-	UAT314-0G ⑦	
Ringless	ОН	#6-350 kcmil	None	8.0	14.8	4.5	1.25" Hub Installed	N/A	H659-0121	-	UAT314-BG ⑦	
Ringless	ОН	#6-350 kcmil	None	8.0	14.8	4.5	RX Opening	N/A	H659-0121	UAT337-0G	UAT317-0G	
Ringless	ОН	#6-350 kcmil	None	8.0	14.8	4.5	RX Opening	N/A	H659-0121	UAT337-0GF①	UAT317-0GF ①	
Ringless	ОН	#6-350 kcmil	None	8.0	14.8	4.5	2" Hub Installed	N/A	H659-0121	UAT337-DG	UAT317-DG	
Ringless	ОН	#6-350 kcmil	None	8.0	14.8	4.5	2.5" Hub Installed	N/A	H659-0121	-	UAT317-EG	
Ringless	ОН	#6-350 kcmil	None	8.0	14.8	4.5	RX Opening	7/16"	Factory Installed	-	UAT317-0MXA	
Ringless	ОН	#6-350 kcmil	Horn	8.0	14.8	4.5	RX Opening	7/16" or 7/8"	Factory Installed	-	UAT317-0Q ③	
Ringless	ОН	#6-350 kcmil	Horn	8.0	14.8	4.5	RX Opening	7/8"	Factory Installed	-	UAT317-0FP	
Ringless	ОН	#6-350 kcmil	Horn	8.0	14.8	4.5	RX Opening	7/8"	H659-0121	-	UAT317-0PGP	
Ringless	ОН	#6-350 kcmil	Horn	8.0	14.8	4.5	RX Opening	N/A	H659-0121	UAT337-0PQG	UAT317-0PQG	
Ringless	ОН	#6-350 kcmil	Horn	8.0	14.8	4.5	RX Opening	7/16"	H659-0121	-	UAT317-0PZA	
Ringless	ОН	#6-350 kcmil	Horn	8.0	14.8	4.5	2" Hub Installed	N/A	Factory Installed	-	UAT317-DVZ ②	
Ringless	ОН	#6-350 kcmil	Horn	8.0	14.8	4.5	2" Hub Installed	7/8"	Factory Installed	-	UAT317-DBBU	
Ringless	ОН	#6-350 kcmil	Horn	8.0	14.8	4.5	2" Hub Installed	N/A	H659-0121	-	UAT317-DPQG	
Ring	ОН	#6-350 kcmil	None	8.0	14.8	4.5	RX Opening	N/A	H659-0121	-	UAT327-0G ⑤	
Ring	ОН	#6-350 kcmil	None	8.0	14.8	4.5	RX Opening	N/A	Factory Installed	-	UAT327-0B ⑤	
Ring	ОН	#6-350 kcmil	None	8.0	14.8	4.5	RX Opening	N/A	H659-0121	-	UAT327-0GSP ④	
Ring	ОН	#6-350 kcmil	None	8.0	14.8	4.5	RX Opening	N/A	H659-0121	-	UAT327-0GWR ⑤	
Ring	ОН	#6-350 kcmil	None	8.0	14.8	4.5	RX Opening	N/A	Factory Installed	-	UAT327-0MCO ⑤	

- 1 Includes stainless steel latch and hasp.
- 2 Includes cardboard meter opening cover.
- ③ Includes concentric 7/8" and 7/16" barrel lock K.O.
 ④ Cover attaches via 2 brackets with screws behind meter.
- ⑤ Cover attaches via slider latch behind meter.
- 6 Catalog numbers listed include KO and bracket for barrel lock.
- ⑦ De-rated to160 amps continuous.

Type UAT3 200A Residential Meter Mounting Equipment



General Information:

Capacity: 200 ampere continuous, 600 volts a.c.

Application: Single phase, 3 wire, self-contained convertible to 5 terminal.

Enclosures: All enclosures shown here are ringless, NEMA Type 3R. All enclosures

are available in either 16 gauge painted steel .063 aluminum in natural

finish. (For painted aluminum enclosures, consult factory.)

Block Assembly: Block assemblies are arc and track resistant thermoset.

Terminals: Terminals are lay-in style, tin-plated, extruded aluminum 6061-T6.

UL: All sockets are UL listed unless otherwise indicated. ANSI-C12.7: All sockets meet or exceed ANSI-C12-7 standards.

Stud-Type: Optional stud-type connectors are available, consult factory.

Hubs: Hubs conform to ANSI standard. 2.5" hub maximum.

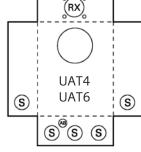
Barrel Lock Prov.: Includes bracket and knockout.

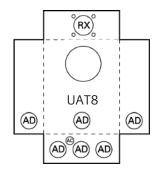
Type UAT4 200A Residential Meter Mounting Equipment

Common Features

- OH/UG construction
- 200A continuous duty rated
- 250A max rated
- Quad ground on all devices (2) #6-350 kcmil and (2) #2-14
- Lay-in 350 kcmil max lugs
- Steel or aluminum construction
- Glass filled polyester block construction
- Ring or ringless style
- Horn bypass available







UAT417-XPQG



Optional
Field Installable
5th Terminal



RX: Ø2.750 HUB 0P AC: 1/4, 1/2 AD: 1-1/4, 1-1/2, 2, 2-1/2, 3

Dimensions (inches) **Catalog Number** Barrel Lock Cover Terminal D 5th Jaw Kit No. W н Aluminum Style Service Connector **Bypass Hub Opening** Prov. Steel OH/UG RX Cl Plate H659-0121 Ringless #14-2/0 None 11 0 148 45 N/A **UAT411-XG** (8) RX Cl. Plate OH/UG #14-2/0 None 11 0 14 8 45 N/A H659-0121 UAT411-XVZ ® Ringless UAT414-0G (7) OH/UG #6-350 kcmil 11 0 14 8 4 5 N/A H659-0121 UAT434-0G Ringless None **RX** Opening #6-350 kcmil UAT434-PG UG 11 0 14 8 4 5 N/A H659-0121 Blank Top Ringless None OH/UG N/A UAT437-0G #6-350 kcmil 11 0 14 8 4 5 H659-0121 UAT417-0G **RX** Opening Ringless None OH/UG #6-350 kcmil 11 0 14 8 4 5 **RX** Opening N/A H659-0121 UAT437-0GF UAT417-0GF ① None Ringless Ringless ОН #6-350 kcmil None 11.0 14.8 4.5 2" Hub Installed N/A H659-0121 UAT417-DG ОН #6-350 kcmil 11.0 14.8 4.5 2.5" Hub Installed N/A H659-0121 UAT417-EG Ringless None UG #6-350 kcmil 11.0 14.8 4.5 Blank Top N/A H659-0121 UAT437-PG UAT417-PG Ringless None UG #6-350 kcmil 11.0 14.8 4.5 Blank Top N/A H659-0121 UAT437-PGF UAT417-PGF (1) Ringless None OH/UG #6-350 kcmil 11.0 14.8 4.5 RX Cl. Plate N/A H659-0121 UAT437-XG UAT417-XG Ringless None UAT417-XGF ① Ringless OH/UG #6-350 kcmil None 11.0 14.8 4.5 RX Cl. Plate N/A H659-0121 UAT437-XGF UAT457-XG Ringless OH/UG #6-350 kcmil 11.0 14.8 4.5 RX Cl. Plate N/A H659-0121 None 7/16 UAT417-X0XA® Ringless OH/UG #6-350 kcmil None 11.0 14.8 4.5 RX Cl. Plate Factory Installed #6-350 kcmil 7/16' Factory Installed Ringless UG 11.0 14.8 4.5 Blank Top UAT417-P0XA® Ringless OH/UG #6-350 kcmil 11.0 14.8 4.5 RX Opening N/A H659-0121 UAT417-0P Ringless OH/UG #6-350 kcmil 11.0 14.8 4.5 **RX** Opening N/A H659-0121 UAT417-0PZ Ringless OH/UG #6-350 kcmil 11.0 14.8 4.5 **RX** Opening N/A H659-0121 UAT417-0PQG OH/UG #6-350 kcmil 11.0 14.8 4.5 RX Cl. Plate 7/16" or 7/8" Factory Installed UAT417-XQ (3)(6) Ringless Ringless OH/UG #6-350 kcmil 11.0 14.8 4.5 RX Cl. Plate 718 Factory Installed **UAT417-XFP** (6) Horn Ringless OH/UG #6-350 kcmil 11.0 14.8 45 RX Cl. Plate N/A Factory Installed UAT417-XVZ ② Horn #6-350 kcmil UAT417-XMBL RX Cl. Plate 7/8 Factory Installed Ringless OH/UG Horn 11.0 14.8 #6-350 kcmil RX Cl. Plate UAT417-XPQG OH/UG 11.0 14.8 N/A H659-0121 Ringless Horn #6-350 kcmil UAT417-PPQG 11.0 14.8 Blank Top N/A H659-0121 Ringless UG Horn

① Includes stainless steel latch and hasp.

OH/UG

OH/UG

OH/UG

OH/UG

OH/UG

OH/UG

UG

UG

- ② Includes cardboard meter opening cover.
- ③ Includes concentric 7/8" and 7/16" barrel lock K.O.

#6-350 kcmil

#6-350 kcmil

#6-350 kcmil

#6-350 kcmil

#6-350 kcmil

#6-350 kcmil

3/8"-24 Stud

#6-350 kcmil

11.0

11.0

11.0

11.0

11.0

11.0

11.0

13.0

None

None

None

None

None

None

None

None

14.8

14.8

14.8

14.8

14.8

14.8

22.0

13.8

4.5

4.5

4.5

4.5

4.5

5.2

- ④ Cover attaches via 2 brackets with screws behind meter.
- (5) Cover attaches via slider latch behind meter.

RX Opening

Blank Top

RX Cl. Plate

Blank Top

(6) Catalog numbers listed include KO and bracket for barrel lock.

N/A

N/A

N/A

N/A

N/A

N/A

N/A

7/16'

H659-0121

H659-0121

H659-0121

H659-0121

H659-0121

Factory Installed

Factory Installed

Factory Installed

 $\colongraph{\textcircled{\scriptsize{7}}}$ De-rated to 160 amps continuous.

UAT427-0G (5)

UAT427-PMCO

UAT427-XG ⑤

UAT427-PB(5)

UAT619-XG[®]

UAT817-XGD

UAT427-XGSP (4)

UAT427-XMWR(5)

- ® De-rated to 125 amps continuous.

Ring

Ring

Ring

Ring

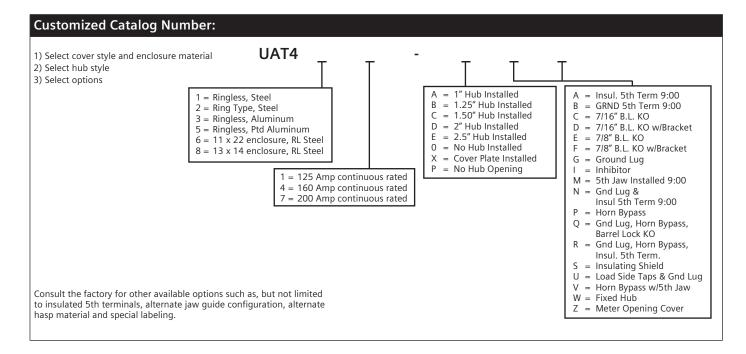
Ring

Ring

Ringless

Ringless

Type UAT4 200A Residential Meter Mounting Equipment



General Information:

Capacity: 200 ampere continuous, 600 volts a.c.

Application: Single phase, 3 wire, self-contained convertible to 5 terminal.

Enclosures: All enclosures shown here are ringless, NEMA Type 3R. All enclosures are available in either 16 gauge painted steel .063

aluminum in natural finish. (For painted aluminum enclosures, consult factory.)

Block Assembly: Block assemblies are arc and track resistant thermoset. Terminals: Lay-in style, tin-plated, extruded aluminum 6061-T6. UL: All sockets are UL listed unless otherwise indicated. ANSI-C12.7: All sockets meet or exceed ANSI-C12-7 standards.

Stud-Type: Optional stud-type connectors are available, consult factory.

Hubs: Hubs conform to ANSI standard. 2.5" hub maximum.

Barrel Lock Prov.: Includes bracket and knockout.

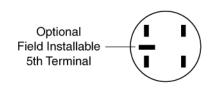
200A Type UAS2/UAS8/UAS9 Residential Meter Mounting Equipment

Common Features

- 200A continuous duty rated
- 250A max rated
- Ground lug on all devices
- Lay-in 350 kcmil lugs or stud connection
- Steel or aluminum construction
- Glass filled polyester block construction
- Left or right hand bus
- Overhead and underground capabilities

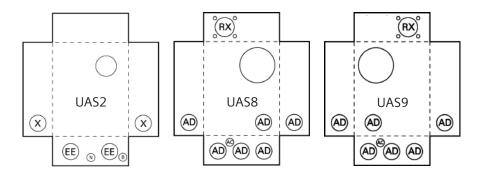






UAS817-PPZA

Knock	outs (inches):
B:	1/2, 3/4
N:	3/4, 1, 1-1/4, 1-1/2
X:	1-1/4, 1-1/2, 2, 2-1/2
AC:	1/4, 1/2
AD:	1-1/4, 1-1/2, 2, 2-1/2, 3
EE:	2, 2-1/2, 3
RX:	Ø2.75



	1	1		1				1	1		1		
		Terminal Con	nector		Dimensions (in.)			Barrel			Catalog Num	ber	
Cover Style	Service	Line	Load	Bypass	w	н	D	Hub Opening	Lock Prov.	5th Jaw Kit Number	Feed Location	Aluminum	Steel
Ringless	OH/UG	#6-350 kcmil	#6-350 kcmil	None	13.0	14.0	5.1	RX Cl. Plate	N/A	H659-0121	Left	UAS837-XG	UAS877-XG ①
Ringless	OH/UG	3/8"- 24 stud	#6-350 kcmil	None	13.0	14.0	5.1	RX Cl. Plate	N/A	H659-0121	Left	-	UAS878-XG ①
Ringless	OH/UG	#6-350 kcmil	#6-350 kcmil	Horn	13.0	14.0	5.1	RX Cl. Plate	N/A	H659-0121	Left	-	UAS877-XPG ①
Ringless	UG	#6-350 kcmil	#6-350 kcmil	None	13.0	14.0	5.1	Blank Top	N/A	H659-0121	Left	UAS837-PG	UAS877-PG
Ringless	UG	#6-350 kcmil	#6-350 kcmil	Horn	13.0	14.0	5.1	Blank Top	7/16"	H659-0121	Left	-	UAS877-PPZA ③
Ringless	UG	#6-350 kcmil	#6-350 kcmil	Horn	13.0	14.0	5.1	Blank Top	7/8"	H659-0121	Left	-	UAS877-PPGP ③
Ringless	UG	#6-350 kcmil	#6-350 kcmil	None	13.0	14.0	5.1	Blank Top	N/A	H659-0121	Right	-	UAS817-PG
Ringless	UG	#6-350 kcmil	#6-350 kcmil	Horn	13.0	14.0	5.1	Blank Top	7/8"	Factory Inst.	Right	-	UAS817-PFP ③
Ringless	UG	#6-350 kcmil	#6-350 kcmil	Horn	13.0	14.0	5.1	Blank Top	7/16"	H659-0121	Right	-	UAS817-PPZA ③
Ringless	UG	#6-350 kcmil	#6-350 kcmil	Horn	13.0	14.0	5.1	Blank Top	7/8"	H659-0121	Right	-	UAS817-PPGP ③
Ringless	UG	#6-350 kcmil	#6-350 kcmil	None	13.0	14.0	5.1	Blank Top	7/16"	Factory Inst.	Right	-	UAS817-P0XA ③
Ringless	UG	3/8"- 24 stud	#6-350 kcmil	None	13.0	14.0	5.1	Blank Top	7/8"	H659-0121	Right	-	UAS818-PGNM
Ringless	OH/UG	#6-350 kcmil	#6-350 kcmil	None	13.0	18.0	5.1	RX Opening	N/A	H659-0121	Right	UAS937-0G	UAS917-0G ②
Ringless	OH/UG	#6-350 kcmil	3/8"- 24 stud	None	13.0	18.0	5.1	RX Opening	N/A	H659-0121	Right	-	UAS917-0GLE ②
Ringless	OH/UG	#6-350 kcmil	#6-350 kcmil	None	13.0	18.0	5.1	RX Opening	N/A	H659-0121	Right	-	UAS917-0GSK ②
Ringless	UG	#6-350 kcmil	#6-350 kcmil	None	13.0	18.0	5.1	Blank Top	N/A	H659-0121	Right	-	UAS917-PG
Ringless	OH/UG	#6-350 kcmil	#6-350 kcmil	None	13.0	18.0	5.1	RX Cl. Plate	N/A	H659-0121	Right	-	UAS917-XG ②
Ringless	OH/UG	#6-350 kcmil	#6-350 kcmil	None	13.0	18.0	5.1	RX Cl. Plate	N/A	H659-0121	Left	-	UAS977-XG ②
Ringless	UG	#6-350 kcmil	#6-350 kcmil	None	13.0	19.0	5.1	Blank Top	N/A	H659-0121	Left	UAS237-PG	UAS277-PG ④
Ringless	UG	3/8"-24 stud	3/8"- 24 stud	None	13.0	19.0	5.1	Blank Top	N/A	H659-0121	Left	-	UAS278-PG ④

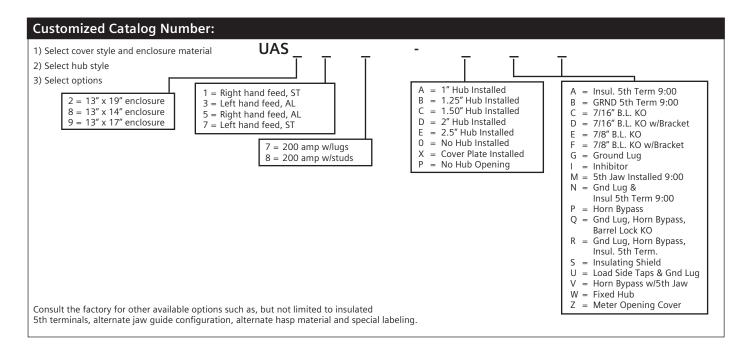
 $[\]ensuremath{\textcircled{1}}$ UL listed for underground use. OH service does not meet UL wire bend requirements.

② UL listed for overhead and underground use.

③ Includes barrel lock bracket.

UG device with interior moved up.

200A Type UAS2/UAS8/UAS9 Residential Meter Mounting Equipment



General Information:

Capacity: 200 ampere continuous.

Application: Single phase, 3 wire, self-contained convertible to 5 terminal.

Enclosures: All enclosures shown here are ringless, NEMA Type 3R. All enclosures

are available in 16 gauge painted steel finish. (For aluminum enclosures, consult factory.)

Block Assembly: Block assemblies are arc and track resistant thermoset.

Terminals: Terminals are lay-in style, tin-plated, extruded aluminum 6061-T6.

UL: All sockets are UL listed. Underground feed only for Type AS-2 and AS-8.

ANSI-C12.7: All sockets meet or exceed ANSI-C12-7 standards. Hubs: Hubs conform to ANSI standard. 2.5" hub maximum.

Barrel Lock Prov.: Includes bracket and knockout.

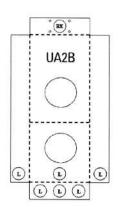
Type UAXB Vertical Multi-Position Residential/Commercial

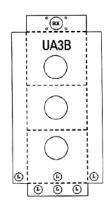
Common Features

- 100A continuous duty rated
- 125A max. rated
- Ground lug on all devices
- Lay-in 350 kcmil lugs or stud connections
- Steel or aluminum construction
- Glass filled polyester block construction
- Left or right hand bus
- Overhead and underground capabilities

Knock	outs (inches):
L:	1/2, 3/4, 1, 1-1/4, 1-1/2
S:	1, 1-1/4, 1-1/2, 2, 2-1/2
AC:	1/4, 1/2
RX:	Ø2.750 HUB OP

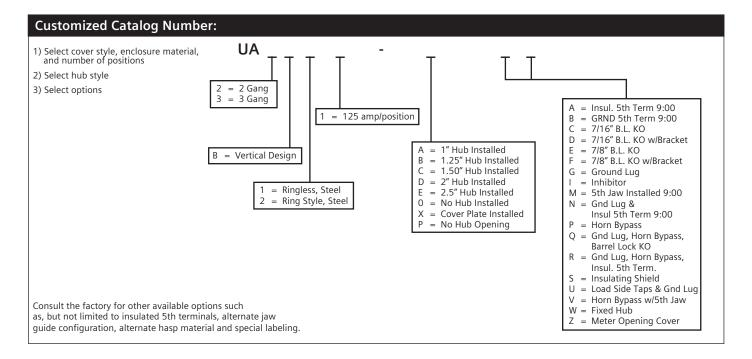






		Terminal Con	nector			Dimensions (in.)			Barrel				
Cover Style	Service	Line	Load	Bypass	w	н	D	Hub Opening	Lock Prov.	5th Jaw Kit Number	No. of Pos.	Cont. Amps/Pos.	Catalog Number
Ringless	ОН	#8-350 kcmil	#8-20	None	8.0	25.6	4.4	RX Cl. Plate	7/16"	H659-0121	2	125	UA2B11-XG
Ringless	ОН	#8-350 kcmil	#8-2/0	Horn	8.0	25.6	4.4	RX Opening	7/16"	H659-0121	2	125	UA2B11-0PZA
Ringless	ОН	#8-350 kcmil	#8-2/0	Horn	8.0	35.9	4.4	RX Opening	7/16"	H659-0121	3	125	UA3B11-0PZA
Ring Type	ОН	#8-350 kcmil	#8-2/0	None	8.0	25.6	4.4	RX Opening	7/16"	Installed	2	125	UA2B21-0MCO
Ring Type	ОН	#8-350 kcmil	#8-2/0	None	8.0	35.9	4.4	RX Opening	7/16"	Installed	3	125	UA3B21-0MCO
Ringless	ОН	#8-350 kcmil	#8-2/0	Horn	8.0	25.6	4.4	RX Opening	7/8"	H659-0121	2	125	UA2B11-0PGP
Ringless	ОН	#8-350 kcmil	#8-2/0	Horn	8.0	35.9	4.4	RX Opening	7/8"	H659-0121	3	125	UA3B11-0PGP

Type UAXB Vertical Multi-Position Residential/Commercial



General Information:

Capacity: 200 ampere continuous, 600 volts a.c.

Application: 1 phase, 3 wire wye or 3 wire delta services using self-contained Class 100 or Class 200 meters.

Enclosures: Constructed of 16 gauge galvannealed steel with polyester powder finish, suitable for indoor or outdoor installation. Also

available in aluminum and different sizes upon request. All boxes have ringless covers. All enclosures are NEMA type 3R.

Block Assembly: Glass fiber reinforced polyester mounted on metal baseplate. High strength, arc and track resistant.

Safety Shield: Track resistant polycarbonate insulating safety shield provides protection from accidental shorts and shocks.

Terminals: Lay-in type with dome point screw. Conservatively rated at 200 amperes, terminals will accommodate conductors from #8

to 350 MCM copper or aluminum.

Hubs: Single, removable, gasketless hub; cover plate, or no hub. Hubs and cover plate are interchangeable.

UL: These mounting devices are listed by UL for use on continuous loads up to 200 amperes and 600 volts.

ANSI-C12.7: All sockets meet or exceed ANSI-C12-7 standards.

100/150A/Pos Multi-Position Residential Type A12

Common Features

- Ground lug on all devices
- Lay-in 350 kcmil lugs or stud connection
- Steel or aluminum construction
- Glass filled polyester block construction
- Left- or right-hand bus
- Overhead and underground capabilities





UA2311-XBBU

Cover	Terminal Connector		ector		nsions	(in.)		Barrel Lock KO	5th Jaw Kit	No. of	Cont. Amps/	Catalog Num	ıber	
Cover Style	Service	Line	Load	Bypass	w	н	D	Hub Opening	Prov. (6)	Number	No. of Pos.	Pos.	Aluminum	Steel
Ringless	OH/UG	#6-350 kcmil	#14-2/0	None	24.0	12.0	4.5	RX Opening	N/A	H659-0121	2	100	-	A2311-0PZ ①
Ringless	OH/UG	#6-350 kcmil	#14-2/0	None	24.0	12.0	4.5	RX Opening	N/A	H659-0121	2	100	UA2331-0G	UA2311-0G
Ringless	OH/UG	#6-350 kcmil	#14-2/0	Horn	24.0	12.0	4.5	RX Opening	N/A	H659-0121	2	100	-	UA2311-0P
Ringless	OH/UG	#6-350 kcmil	#14-2/0	Horn	24.0	12.0	4.5	RX Opening	7/16"	H659-0121	2	100	-	UA2311-0PZA ③
Ringless	OH/UG	#6-350 kcmil	#14-2/0	Horn	24.0	12.0	4.5	RX Opening	7/8"	H659-0121	2	100	-	UA2311-0PGP ③
Ringless	OH/UG	#6-350 kcmil	#14-2/0	Horn	24.0	12.0	4.5	RX Opening	N/A	H659-0121	2	100	-	UA2311-0PQG ②
Ringless	OH/UG	#6-350 kcmil	#14-2/0	Horn	24.0	12.0	4.5	RX Cl. Plate	7/8"	Factory Inst.	2	100	-	UA2311-XBBU ③
Ringless	OH/UG	#6-350 kcmil	#6-350 kcmil	Horn	24.2	12.0	5.2	HD Opening	N/A	H659-0121	2	160	-	UA2533-YG
Ringless	OH/UG	#6-350 kcmil	#14-2/0	Horn	32.0	12.0	4.5	RX Opening	N/A	H659-0121	3	100	-	A3311-0PZ ①
Ringless	OH/UG	#6-350 kcmil	#14-2/0	None	32.0	12.0	4.5	RX Opening	N/A	659-0121	3	100	UA3331-0G	UA3311-0G
Ringless	OH/UG	#6-350 kcmil	#14-2/0	Horn	32.0	12.0	4.5	RX Opening	N/A	H659-0121	3	100	-	UA3311-0PZ
Ringless	OH/UG	#6-350 kcmil	#14-2/0	Horn	32.0	12.0	4.5	RX Opening	7/16"	H659-0121	3	100	-	UA3311-0PZA ③
Ringless	OH/UG	#6-350 kcmil	#14-2/0	Horn	32.0	12.0	4.5	RX Opening	7/8"	H659-0121	3	100	-	UA3311-0PGP ③
Ringless	OH/UG	#6-350 kcmil	#14-2/0	Horn	32.0	12.0	4.5	RX Opening	N/A	H659-0121	3	100	-	UA3311-0PQG ②
Ringless	OH/UG	#6-350 kcmil	#14-2/0	Horn	32.0	12.0	4.5	RX Cl. Plate	7/8"	Factory Inst.	3	100		UA3311-XBBU ③
Ringless	OH/UG	#6-350 kcmil	#14-2/0	Horn	40.0	12.0	4.5	RX Opening	N/A	H659-0121	4	100	-	A4311-0PZ ①
Ringless	OH/UG	#6-350 kcmil	#14-2/0	None	40.0	12.0	4.5	RX Opening	N/A	H659-0121	4	100	UA4331-0G	UA4311-0G
Ringless	OH/UG	#6-350 kcmil	#14-2/0	Horn	40.0	12.0	4.5	RX Opening	N/A	H659-0121	4	100	-	UA4311-0PZ
Ringless	OH/UG	#6-350 kcmil	#14-2/0	Horn	40.0	12.0	4.5	RX Opening	7/16"	H659-0121	4	100	-	UA4311-0PZA ③
Ringless	OH/UG	#6-350 kcmil	#14-2/0	Horn	40.0	12.0	4.5	RX Opening	7/8"	H659-0121	4	100	-	UA4311-0PGP ③
Ringless	OH/UG	#6-350 kcmil	#14-2/0	Horn	40.0	12.0	4.5	RX Opening	N/A	H659-0121	4	100	-	UA4311-0PQG ②
Ringless	OH/UG	#6-350 kcmil	#14-2/0	Horn	40.0	12.0	4.5	RX Cl. Plate	7/8"	Factory Inst.	4	100	-	UA4311-XBBU ③
Ringless	OH/UG	#6-350 kcmil	#6-350 kcmil	None	24.0	12.0	4.5	RX Opening	N/A	H659-0121	2	160	UA2333-0G	UA2313-0G
Ringless	OH/UG	#6-350 kcmil	#6-350 kcmil	None	24.0	12.0	4.5	RX Cl. Plate	N/A	H659-0121	2	160	-	UA2313-XG
Ringless	OH/UG	#6-350 kcmil	#6-350 kcmil	None	32.0	12.0	4.5	RX Opening	N/A	H659-0121	3	160	UA3333-0G	UA3313-0G
Ringless	OH/UG	#6-350 kcmil	#6-350 kcmil	None	32.0	12.0	4.5	RX Cl. Plate	N/A	H659-0121	3	160	-	UA3313-XG
Ringless	OH/UG	#6-350 kcmil	#6-350 kcmil	None	40.0	12.0	4.5	RX Opening	N/A	H659-0121	4	160	UA4333-0G	UA4313-0G
Ringless	OH/UG	#6-350 kcmil	#6-350 kcmil	None	40.0	12.0	4.5	RX Cl. Plate	N/A	H659-0121	4	160	-	UA4313-XG
Ring	OH/UG	#6-350 kcmil	#14-2/0	None	24.0	12.0	4.5	RX Opening	N/A	H659-0121	2	100	-	UA2321-0G
Ring	OH/UG	#6-350 kcmil	#14-2/0	None	32.0	12.0	4.5	RX Opening	N/A	H659-0121	3	100	-	UA3321-0G
Ring	OH/UG	#6-350 kcmil	#14-2/0	None	40.0	18.1	5.4	RX Cl. Plate	N/A	H659-0121	4	100	-	UA4321-0G

① Non-UL listed.

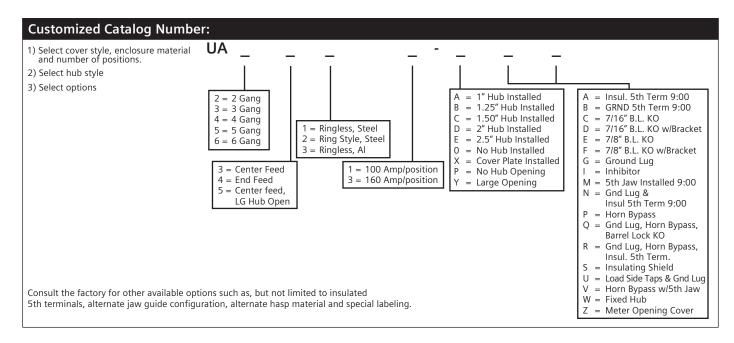
② Two (2) ground lugs/position included.

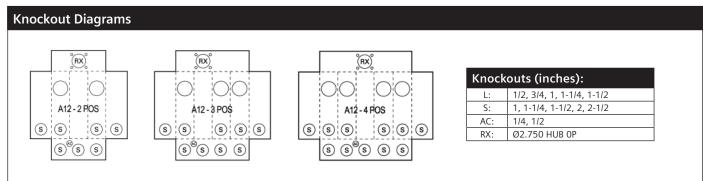
③ Includes barrel lock bracket.

Note: End feed units listed below

Note. Life feed diffes listed below														
Cover	Terminal Connector		Dimensions (in.)		Barrel Lock KO		5th Jaw Kit	No. of	Cont. Amps/	Catalog Number				
Style	Service	Line	Load	Bypass	w	н	D	Hub Opening		Number	Pos.	Pos.	Aluminum	Steel
Ringless	OH/UG	#6-250 kcmil	#6-2/0	None	24.2	18.1	5.4	RX Cl. Plate	N/A	H659-0121	2	100	-	UA2411-XG
Ringless	OH/UG	#6-250 kcmil	#6-2/0	None	34.4	18.1	5.4	RX Cl. Plate	N/A	H659-0121	3	100	-	UA3411-XG
Ringless	OH/UG	#6-250 kcmil	#6-2/0	None	40.5	18.1	5.4	RX Cl. Plate	N/A	H659-0121	4	100	-	UA4411-XG
Ringless	OH/UG	#6-250 kcmil	#6-2/0	None	48.6	18.1	5.4	RX Cl. Plate	N/A	H659-0121	5	100	-	UA5411-XG
Ringless	OH/UG	#6-350 kcmil	#6-2/0	None	56.8	18.1	5.4	RX Cl. Plate	N/A	H659-0121	6	100	-	UA6411-XG
Ringless	ОН	#6-250 kcmil	#6-2/0	None	24.2	18.1	5.4	2" Hub Inst.	N/A	H659-0121	2	100	-	UA2411-DG
Ringless	ОН	#6-250 kcmil	#6-2/0	None	34.4	18.1	5.4	2" Hub Inst.	N/A	H659-0121	3	100	-	UA3411-DG
Ringless	ОН	#6-250 kcmil	#6-2/0	None	40.5	18.1	5.4	2" Hub Inst.	N/A	H659-0121	4	100	-	UA4411-DG
Ringless	ОН	#6-250 kcmil	#6-2/0	None	48.6	18.1	5.4	2" Hub Inst.	N/A	H659-0121	5	100	-	UA5411-DG
Ringless	ОН	#6-350 kcmil	#6-2/0	None	56.8	18.1	5.4	2" Hub Inst.	N/A	H659-0121	6	100	-	UA6411-DG

100/150A/Pos Multi-Position Residential Type A12





General Information:

Capacity: 100 and 150 amps continuous.

Application: Single phase, 3 wire, self-contained convertible to 5 terminal.

Enclosures: All enclosures shown here are ringless, NEMA Type 3R. All enclosures are available in 16 gauge painted steel finish.

(For aluminum enclosures, consult factory.)

Block Assembly: Block assemblies are arc and track resistant thermoset.

Terminals: Terminals are lay-in style, tin-plated, extruded aluminum 6061-T6.

UL: All sockets are UL listed.

ANSI-C12.7: All sockets meet or exceed ANSI-C12-7 standards. Hubs: Hubs conform to ANSI standard. 2.5" hub maximum.

Barrel Lock Prov.: Includes bracket and knockout.

200A Multi-Position Meter Mounting Devices

Common Features

- 200A continuous duty rated per position
- Factory installed lugs or studs
- Ground lug on all devices
- Lay-in line side lugs
- Steel or aluminum construction
- Glass-filled polyester block construction
- Available with or without barrel lock provision
- OH and UG capabilities



UA291A-YFG

Cover		Terminal Connect		Dimensions (in.)			5th Jaw Kit	No. of	Cont.	Catalog Number			
Style	Service	Line	Load	Bypass	w	Н	D	Hub Opening	Number	Pos.	Amps/Pos.	Steel	Aluminum
Ringless	OH/UG	#6-350 kcmil	#6-350 kcmil	None	24.0	14.5	5.1	RX Opening	H659-0121	2	200	UA2716-0G ①	-
Ringless	OH/UG	#6-350 kcmil	#6-350 kcmil	Horn	24.0	14.5	5.1	RX Opening	H659-0121	2	200	UA2716-0P	-
Ringless	OH/UG	#6-350 kcmil	#6-350 kcmil	None	24.0	14.5	5.1	RX Cl. Plate	H659-0121	2	200	UA2716-XG ①	-
Ringless	OH/UG	#6-350 kcmil	#6-350 kcmil	None	24.0	14.5	5.1	HD Opening	H659-0121	2	200	UA2716-YG ①	UA2736-YG ①
Ringless	OH/UG	#6-350 kcmil	#6-350 kcmil	None	24.0	14.5	5.1	HD Cl. Plate	H659-0121	2	200	UA2716-ZGF ①③	UA2736-ZGF ①3
Ringless	OH/UG	1/0-600 kcmil	#6-350 kcmil	None	24.0	14.5	5.1	HD Opening	H659-0121	2	200	UA2717-YG	UA2737-YG
Ringless	OH/UG	1/0-600 kcmil	#6-350 kcmil	Horn	24.0	14.5	5.1	HD Opening	H659-0121	2	200	UA2717-YPZ	-
Ringless	OH/UG	1/0-600 kcmil	#6-350 kcmil	Horn	24.0	14.5	5.1	HD Opening	H659-0121	2	200	UA2717-YPQG ②	-
Ringless	OH/UG	1/0-600 kcmil	#6-350 kcmil	Horn	24.0	14.5	5.1	HD Opening	H659-0121	2	200	UA2717-YPGP ⑤	-
Ringless	OH/UG	1/0-600 kcmil	#6-350 kcmil	Horn	24.0	14.5	5.1	HD Opening	H659-0121	2	200	UA2717-YPRG	-
Ringless	OH/UG	1/0-600 kcmil	#6-350 kcmil	Horn	24.0	14.5	5.1	HD Opening	H659-0121	2	200	UA2717-YPZA ⑥	-
Ringless	OH/UG	3/8-24 Stud	#6-350 kcmil	None	27.0	17.0	5.1	HD Opening	H659-0121	2	200	UA291A-YFG ①⑤	-
Ringless	OH/UG	1/0-600 kcmil	#6-350 kcmil	None	32.0	14.5	5.1	HD Opening	H659-0121	3	200	UA3717-YG ①	UA3737-YG ①
Ringless	OH/UG	1/0-600 kcmil	#6-350 kcmil	None	32.0	14.5	5.1	HD Cl. Plate	H659-0121	3	200	UA3717-ZG ①	-
Ringless	OH/UG	1/0-600 kcmil	#6-350 kcmil	None	32.0	14.5	5.1	HD Cl. Plate	H659-0121	3	200	UA3717-ZGF ③	UA3737-ZGF ③
Ringless	OH/UG	#6-350 kcmil	#6-350 kcmil	Horn	32.0	14.5	5.1	HD Opening	H659-0121	3	200	UA3717-YPQG ②	-
Ringless	OH/UG	1/0-600 kcmil	#6-350 kcmil	Horn	32.0	14.5	5.1	HD Opening	H659-0121	3	200	UA3717-YPGP ⑤	-
Ringless	OH/UG	1/0-600 kcmil	#6-350 kcmil	Horn	32.0	14.5	5.1	HD Opening	H659-0121	3	200	UA3717-YPRG	-
Ringless	OH/UG	1/0-600 kcmil	#6-350 kcmil	Horn	32.0	14.5	5.1	HD Opening	H659-0121	3	200	UA3717-YPZA 6	-
Ringless	OH/UG	3/8-24 Stud	#6-350 kcmil	None	32.0	17.0	5.1	HD Opening	H659-0121	3	200	UA391A-YFG (1)(5)	-
Ringless	OH/UG	(2) 1/0-600 kcmil	#6-350 kcmil	None	43.0	14.5	5.1	HD Opening	H659-0121	4	200	UA4719-YG (1)	UA4739-YG (1)
Ringless	OH/UG	(2) 1/0-600 kcmil	#6-350 kcmil	None	43.0	14.5	5.1	HD Cl. Plate	H659-0121	4	200	UA4719-ZG ①	-
Ringless	OH/UG	(2) 1/0-600 kcmil	#6-350 kcmil	None	43.0	14.5	5.1	HD Cl. Plate	H659-0121	4	200	UA4719-ZGF ③	UA4739-ZGF ③
Ringless	OH/UG	(2) 1/0-600 kcmil	#6-350 kcmil	Horn	43.0	14.5	5.1	HD Opening	H659-0121	4	200	UA4719-YPQG ②	-
Ringless	OH/UG	(2) 1/0-600 kcmil	#6-350 kcmil	Horn	43.0	14.5	5.1	HD Opening	H659-0121	4	200	UA4719-YPGP ⑤	-
Ringless	OH/UG	(2) 1/0-600 kcmil	#6-350 kcmil	Horn	43.0	14.5	5.1	HD Opening	H659-0121	4	200	UA4719-YPRG	-
Ringless	OH/UG	(2) 1/0-600 kcmil	#6-350 kcmil	Horn	43.0	14.5	5.1	HD Opening	H659-0121	4	200	UA4719-YPZA 6	-
Ringless	OH/UG	3/8-24 Stud	#6-350 kcmil	None	43.0	17.0	5.1	HD Opening	H659-0121	4	200	UA491A-YFG ①⑤	-
Ringless	OH/UG	(2) 1/0-600 kcmil	#6-350 kcmil	None	51.0	14.5	5.1	(2) HD Openings	H659-0121	5	200	UA5719-KG ①	UA5739-KG ①
Ringless	OH/UG	(2) 1/0-600 kcmil	#6-350 kcmil	None	51.0	14.5	5.1	(2) HD Cl. Plates	H659-0121	5	200	UA5719-MG ①	-
Ringless	OH/UG	(2) 1/0-600 kcmil	#6-350 kcmil	None	51.0	14.5	5.1	(2) HD Cl. Plates	H659-0121	5	200	UA5719-MGF ③	UA5739-MGF ③
Ringless	OH/UG	(2) 1/0-600 kcmil	#6-350 kcmil	Horn	51.0	14.5	5.1	(2) HD Openings	H659-0121	5	200	UA5719-KPQG ②	-
Ringless	OH/UG	(2) 1/0-600 kcmil	#6-350 kcmil	Horn	51.0	14.5	5.1	(2) HD Openings	H659-0121	5	200	UA5719-KPGP ⑤	-
Ringless	OH/UG	(2) 1/0-600 kcmil	#6-350 kcmil	Horn	51.0	14.5	5.1	(2) HD Openings	H659-0121	5	200	UA5719-KPRG	-
Ringless	OH/UG	(2) 1/0-600 kcmil	#6-350 kcmil	Horn	51.0	14.5	5.1	(2) HD Openings	H659-0121	5	200	UA5719-KPZA ⑥	-
Ringless	OH/UG	(2) 1/0-600 kcmil	#6-350 kcmil	None	59.0	14.5	5.1	(2) HD Openings	H659-0121	6	200	UA6719-KG ①	UA6739-KG ①
Ringless	OH/UG	(2) 1/0-600 kcmil	#6-350 kcmil	None	59.0	14.5	5.1	(2) HD Cl. Plates	H659-0121	6	200	UA6719-MG ①	-
Ringless	OH/UG	(2) 1/0-600 kcmil	#6-350 kcmil	None	59.0	14.5	5.1	(2) HD Cl. Plates	H659-0121	6	200	UA6719-MGF ③	UA6739-MGF ③
Ringless	OH/UG	(2) 1/0-600 kcmil	#6-350 kcmil	Horn	59.0	14.5	5.1	(2) HD Openings	H659-0121	6	200	UA6719-KPQG ②	-
Ringless	OH/UG	(2) 1/0-600 kcmil	#6-350 kcmil	Horn	59.0	14.5	5.1	(2) HD Openings		6	200	UA6719-KPGP (5)	-
Ringless	OH/UG	(2) 1/0-600 kcmil	#6-350 kcmil	Horn	59.0	14.5	5.1	(2) HD Openings	H659-0121	6	200	UA6719-KPRG	-
Ringless	OH/UG	(2) 1/0-600 kcmil	#6-350 kcmil	Horn	59.0	14.5	5.1	(2) HD Openings		6	200	UA6719-KPZA ⑥	-
Ring-Style	+	1/0-500 kcmil	#8-250 kcmil	None	28.0	14.0	5.3	HD Opening	H659-0121	2	200	UA2728-YMCO (4)	-
Ring-Style	_	1/0-500 kcmil	#8-250 kcmil	None	38.0	14.0	5.3	HD Opening	H659-0121	3	200	UA3728-YMCO (4)	-
Ring-Style	+	1/0-500 kcmil	#8-250 kcmil	None	48.0	14.0	5.3	HD Opening	H659-0121	4	200	UA4728-YMCO (4)	-

① Ground lug included.

^{2 2} ground lugs included.

③ Stainless steel latch and hasp.

⑤ 7/8" Barrel Lock Provision, KO and Bracket Installed. 4 Lugs must be reversed for OH feed in the field.

^{(6) 7/16&}quot; Barrel Lock Provision, KO and Bracket Installed.

200A Multi-Position Meter Mounting Devices

General Information:

Capacity: 200 ampere continuous per position.

Application: Single phase, 3 wire self-contained, convertible to five terminal.

Enclosures: All enclosures shown here are ringless. All enclosures are available in either 16 gauge painted steel or .063 aluminum in

natural finish. (For painted aluminum or ring-style enclosures, consult factory). All enclosures are NEMA type 3R.

Bypass: Optional horn-type available. Consult factory.

Terminals: Wiring terminals are lay-in style tin-plated extruded aluminum 6063-T6 or equivalent.

UL: All sockets are available with UL label.

ANSI-C12.7: All sockets meet or exceed ANSI-C12.7 standards.

5th Terminal: Order kit 659-0121.



Optional Field Installable 5th Terminal

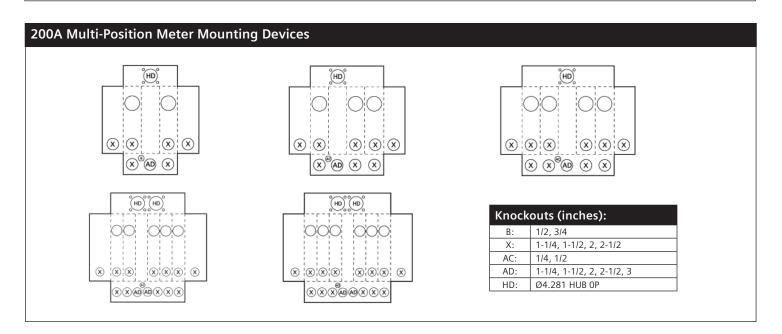


Hub Options: First character after "-" in catalog number.

C 1-1/2" hub N Large-to-small adapter Small opening 2" hub 0 2-1/2" hub Ρ No hub opening Υ 3" hub Large opening 3-1/2" hub Ζ G Large CP

H 4" hub

NOTE: Small hub opening accepts interchangeable hubs from 1" to 2-1/2". Large hub opening accepts interchangeable hubs from 3" to 4". To adapt large opening to small opening, order catalog number 9747-1112 (steel) or 9747-1113 (aluminum).

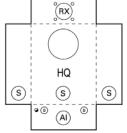


Type HQ/HQU 4 Terminal Clamping Jaw Lever Bypass

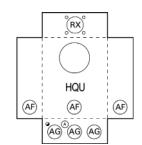
Common Features

- 200A continuous duty rated
- Silver brazed meter jaw
- 100% rated lever bypass w/clamping action on meter
- Lay-in 350 kcmil max lugs
- Steel or aluminum construction
- Glass filled polyester block construction
- Field addable 5th terminal
- Track resistant lexan shield
- Plated copper current path
- Ringless style cover





Knockouts (inches): 1/4



40404-025



Consult the factory for other available options such as, but not limited to 5th terminals, alternate hasp material, aluminum enclosures and special labeling.

	A:	1/2
(1 I)	S:	1, 1-1/4, 1-1/2, 2, 2-1/2
()	AF:	1, 1-1/2, 2, 2-1/2, 3
(I I)	AG:	3/4, 1, 1-1/4, 1-1/2, 2, 2-1/2, 3
	RX:	.Ø 2.750 HUB 0P
4 Terminal		

Cont.			Dimen	sions (i	n.)					Catalog Number		
Ampere Rating	Service	Terminal Connector	w	н	D	Hub Opening	Barrel Lock K.O. Prov.	No. of Terminals	5th Jaw Kit No. ③	Steel	Aluminum	Туре
200	ОН	#6-350 kcmil	10.0	17.5	5.2	RX Opening	N/A	4	H35815-2	40804-01QG ①	-	HQ
200	ОН	#6-350 kcmil	10.0	17.5	5.2	RX Cl. Plate	N/A	4	H35815-2	40804-02	-	HQ
200	ОН	#6-350 kcmil	10.0	17.5	5.2	RX Opening	N/A	4	H35815-2	40804-016 ①	-	HQ
200	ОН	#6-350 kcmil	10.0	17.5	5.2	RX Opening	N/A	4	H35815-2	40804-01	-	HQ
200	ОН	#6-350 kcmil	10.0	17.5	5.2	2" Hub Inst.	N/A	4	H35815-2	40824-02	41824-02	HQ
200	ОН	#6-350 kcmil	10.0	17.5	5.2	2" Hub Inst.	N/A	4	H35815-2	40824-026 ①	-	HQ
200	ОН	#6-350 kcmil	10.0	17.5	5.2	2" Hub Inst.	N/A	4	H35815-2	40824-0202	-	HQ
200	ОН	#6-350 kcmil	10.0	17.5	5.2	2.5" Hub Inst.	N/A	4	H35815-2	40834-02	-	HQ
200	ОН	#6-350 kcmil	10.0	17.5	5.2	2.5" Hub Inst.	N/A	4	H35815-2	40834-026 ①	-	HQ
200	OH/UG	#6-350 kcmil	13.0	19.0	5.2	RX Cl. Plate	N/A	4	H35815-2	40404-02QG ②	-	HQ
200	UG	#6-350 kcmil	10.0	17.0	5.2	Blank Top	N/A	4	H35815-2	40404-05	-	HQU
200	OH/UG	#6-350 kcmil	10.0	17.0	5.2	RX Opening	N/A	4	H35815-2	40404-015	41404-015F	HQU
200	OH/UG	#6-350 kcmil	10.0	17.0	5.2	RX Cl. Plate	N/A	4	H35815-2	40404-025	-	HQU
200	UG	#6-350 kcmil	13.0	19.0	5.2	Blank Top	N/A	4	H35815-2	40404-056 ①	-	HQU
200	OH/UG	#6-350 kcmil	13.0	19.0	5.2	RX Opening	N/A	4	H35815-2	40404-0150 ①	-	HQU
200	OH/UG	#6-350 kcmil	13.0	19.0	5.2	RX Cl. Plate	N/A	4	H35815-2	40404-0250 ①	-	HQU
200	UG	#6-350 kcmil	13.0	19.0	5.2	Blank Top	N/A	4	H35815-2	40404-9	-	HQU
200	UG	#6-350 kcmil	13.0	19.0	5.2	Blank Top	N/A	4	H35815-2	40404-906 ①	-	HQU
200	OH/UG	#6-350 kcmil	13.0	19.0	5.2	2" Hub Inst.	N/A	4	H35815-2	40424-025	-	HQU
200	OH/UG	#6-350 kcmil	13.0	19.0	5.2	2.5" Hub Inst.	N/A	4	H35815-2	40434-025	-	HQU

① Includes ground lug 36503, #14-2/0. ② Includes 2 ground lugs.

③ Kit includes new shield and 5th jaw at 9:00. Lead not included.

Type HQ/HQU 4 Terminal Clamping Jaw Lever Bypass

General Information:

Capacity: 200 ampere continuous, 600 volts a.c.

Application: Single phase 3 wire self-contained, 4 terminal (convertible to 5 terminal).

Enclosures: Constructed of 16 gauge G90 galvanized steel and coated with light gray polyester powder coat finish for maximum corrosion

protection. Consult factory for alternate .080 aluminum construction. Latches are made from series 300 stainless steel.

All enclosures are NEMA type 3R.

Block Assembly: Glass fiber reinforced polyester. High strength arc and track resistant.

Bypass: Lever operated jaw release. Full 200 ampere rating. Moving lever up bypasses meter and releases pressure on meter jaws.

Cover cannot be replaced with lever in bypass position.

Terminals: Types HQ-4G and HQ-4GU are lay-in type with dome point screw. Rated for conductors from #6 to 350 MCM CU/AL.

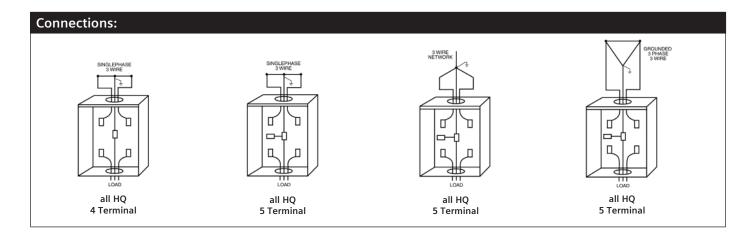
Hubs: Single removable gasketless hub, conforms to ANSI C12.7 specifications for interchangeability.

UL: All units are UL listed.

Safety Shield: Track resistant polycarbonate insulating safety shield provides added protection from accidental shorts and shocks.

Ground Lug: Optional ground lug available. Consult factory.

Torque: Wire connections: 400 in. - lbs.



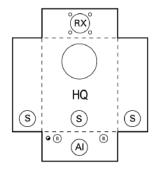
Type HQ/HQU/HQUW 5 Terminal Clamping Jaw Lever Bypass

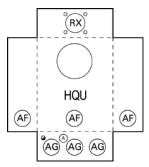
Common Features

- 200A continuous duty rated
- Silver brazed connections
- 100% rated lever bypass w/clamping action on meter
- Lay-in 350 kcmil max lugs
- Steel or aluminum construction
- Glass filled polyester block construction
- 5th terminal placement in 3/6/9 o'clock positions
- Track resistant lexan shield
- Plated copper current path
- Ringless style cover









40005-01F





Consult the factory for other available options such as, but not limited to insulated 5th terminals, alternate hasp material, aluminum enclosures, alternate 5th jaw placement and special labeling.

Knock	outs (inches):
① :	1/4
A:	1/2
S:	1, 1-1/4, 1-1/2, 2, 2-1/2
AF:	1, 1-1/2, 2, 2-1/2, 3
AG:	3/4, 1, 1-1/4, 1-1/2, 2, 2-1/2, 3
AI:	1, 1-1/4, 1-1/2, 2, 2-1/2, 3
RX:	Ø2.750 HUB OP

Cont. Ampere		Terminal	Dimer	sions (ii	ı.)		Barrel Lock	No. of	5th Jaw	Catalog Number		
Rating	Service	Connector	w	Н	D	Hub Opening	K.O. Prov.	Terminals	Position	Steel	Aluminum	Туре
200	ОН	#6-350 kcmil	10.0	17.5	5.2	3" Hub Inst.	N/A	5	6:00	40045 ①	-	HQ
200	ОН	#6-350 kcmil	10.0	17.5	5.2	RX Opening	N/A	5	6:00	40005-01 ①	-	HQ
200	ОН	#6-350 kcmil	10.0	17.5	5.2	RX Opening	N/A	5	9:00	40005-013 ①	-	HQ
200	ОН	#6-350 kcmil	10.0	17.5	5.2	RX Opening	N/A	5	9:00	40005-01F ①④	41005-01F ①④	HQ
200	ОН	#6-350 kcmil	10.0	17.5	5.2	RX Opening	7/16"	5	6:00	40005-01NU ①	-	HQ
200	ОН	#6-350 kcmil	10.0	17.5	5.2	RX Opening	N/A	5	6:00	40005-01QG ②	-	HQ
200	ОН	#6-350 kcmil	10.0	17.5	5.2	RX Opening	7/16"	5	6:00	40005-02 ①	-	HQ
200	ОН	#6-350 kcmil	10.0	17.5	5.2	RX Opening	N/A	5	6:00	40005-02F ①④	-	HQ
200	ОН	#6-350 kcmil	10.0	17.5	5.2	RX Opening	7/16"	5	9:00	40005-0BNU	-	HQ
125	ОН	#6-350 kcmil	10.0	17.5	5.2	RX Opening	N/A	5	6:00	40005-B2F ①④	-	HQ
200	ОН	#6-350 kcmil	10.0	17.5	5.2	2" Hub Inst.	N/A	5	6:00	40025-02 ①	-	HQ
200	ОН	#6-350 kcmil	10.0	17.5	5.2	2" Hub Inst.	N/A	5	9:00	40025-02F ①④	-	HQ
200	ОН	#6-350 kcmil	10.0	17.5	5.2	2" Hub Inst.	7/8"	5	9:00	40025-02SP	-	HQ
200	ОН	#6-350 kcmil	10.0	17.5	5.2	2.5" Hub Inst.	N/A	5	6:00	40035-02 ①	41035-02 ①	HQ
200	ОН	#6-350 kcmil	10.0	17.5	5.2	1.25" Hub Inst.	N/A	5	6:00	40095-0202 ①	-	HQ
200	OH/UG	#6-350 kcmil	13.0	19.0	5.2	RX Opening	7/16"	5	9:00	40405-0BNU	-	HQU
200	OH/UG	#6-350 kcmil	13.0	19.0	5.2	RX Opening	7/16"	5	6:00	40405-01NU ①	-	HQU
200	OH/UG	#6-350 kcmil	13.0	19.0	5.2	RX CI. Plate	N/A	5	6:00	40405-02CD	-	HQU
200	OH/UG	#6-350 kcmil	13.0	19.0	5.2	RX Opening	7/8"	5	9:00	40405-02CO	-	HQU
200	OH/UG	#6-350 kcmil	13.0	19.0	5.2	RX Opening	N/A	5	6:00	40405-02QG ②	-	HQU
200	OH/UG	#6-350 kcmil	13.0	19.0	5.2	RX Cl. Plate	7/8"	5	9:00	40405-02SP	-	HQU
200	UG	#6-350 kcmil	13.0	19.0	5.2	Blank Top	N/A	5	6:00	40405-05 ①	-	HQU
200	OH/UG	#6-350 kcmil	13.0	19.0	5.2	RX Opening	N/A	5	6:00	40405-015 ①	-	HQU
200	OH/UG	#6-350 kcmil	13.0	19.0	5.2	RX Opening	N/A	5	6:00	40405-015F ①④	41405-015F ①④	HQU
200	OH/UG	#6-350 kcmil	13.0	19.0	5.2	RX Cl. Plate	N/A	5	6:00	40405-025 ①	-	HQU
200	OH/UG	#6-350 kcmil	13.0	19.0	5.2	RX Cl. Plate	N/A	5	9:00	40405-025F ①④	41405-025F ①④	HQU
200	OH/UG	#6-350 kcmil	13.0	19.0	5.2	RX Cl. Plate	N/A	5	6:00	-	41405-02PT ①③	HQU
200	OH/UG	#6-350 kcmil	13.0	19.0	5.2	2.5" Hub Inst.	N/A	5	6:00	40435-025 ①	-	HQU
200	OH/UG	#6-350 kcmil	16.0	22.0	5.2	RX Cl. Plate	7/16"	5	9:00	48805-0BNU ①	-	HQUW

① Includes ground lug 36503, #14-2/0. ② Includes 2 ground lugs.

³ Painted aluminum.

⁽⁴⁾ Stainless steel latch and hasp.

Type HQ/HQU/HQUW 5 Terminal Clamping Jaw Lever Bypass

General Information:

Capacity: 200 ampere continuous, 600 volts a.c.

Application: Single phase 3 wire self-contained, 5 terminal. 3 phase, 3 wire when used with isolated neutral.

Enclosures: Constructed of 16 gauge G90 galvanized steel and coated with light gray polyester powder coat finish for maximum corrosion

protection. Consult factory for alternate .080 aluminum construction. Latches are made from series 300 stainless steel.

Block Assembly: Glass fiber reinforced polyester. High strength arc and track resistant. All enclosures are NEMA type 3R.

Bypass: Lever operated jaw release. Full 200 ampere rating. Moving lever up bypasses meter and releases pressure on meter jaws.

Cover cannot be replaced with lever in bypass position.

Terminals: Types HO-5 and HO-5U are lay-in type with dome point screw. Rated for conductors from #6 to 350 MCM CU/AL.

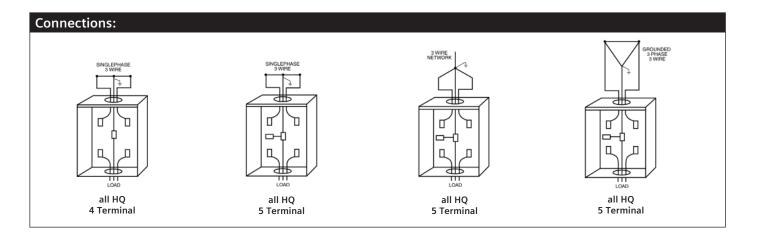
Hubs: Single removable gasketless hub, conforms to ANSI C12.7 specifications for interchangeability.

UL: All units are UL listed.

Safety Shield: Track resistant polycarbonate insulating safety shield provides added protection from accidental shorts and shocks.

Ground Lug: Optional ground lug available. Consult factory.

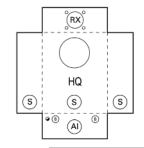
Torque: Wire connections: 400 in. - lbs.

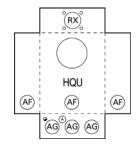


Type HQ/HQU 7 Terminal Clamping Jaw Lever Bypass

Common Features

- 200A continuous duty rated
- Silver brazed connections
- 100% rated lever bypass w/clamping action on meter
- Lay-in 350 kcmil max lugs
- Steel or aluminum construction
- Glass filled polyester block construction
- Track resistant lexan shield
- Plated copper current path
- Ringless style cover





40407-025



7 Terminal

Knock	outs (inches):
① :	1/4
A:	1/2
S:	1, 1-1/4, 1-1/2, 2, 2-1/2
AF:	1, 1-1/2, 2, 2-1/2, 3
AG:	3/4, 1, 1-1/4, 1-1/2, 2, 2-1/2, 3
RX.	Ø2 750 HUB OP

Consult the factory for other available options such as, but not limited to alternate hasp material, aluminum enclosures, hubs, alternate enclosure sizes and special labeling.

Cont.		Terminal	Dime	nsions	(in.)		Dawel Lask		Catalog Number		
Ampere Rating	Service	Connector	w	н	D	Hub Opening	Barrel Lock K.O. Prov.	No. of Terminals	Steel	Aluminum	Туре
200	ОН	#6-350 kcmil	10.0	17.5	5.2	3" Hub Inst.	N/A	7	40047	-	HQ
200	ОН	#6-350 kcmil	10.0	17.5	5.2	RX Opening	N/A	7	40007-01	-	HQ
200	ОН	#6-350 kcmil	10.0	17.5	5.2	RX Opening	N/A	7	40007-016	-	HQ
200	ОН	#6-350 kcmil	10.0	17.5	5.2	RX Opening	N/A	7	40007-01F ①④	41007-01F ①④	HQ
200	ОН	#6-350 kcmil	10.0	17.5	5.2	RX Opening	7/8"	7	40007-01GP ①	-	HQ
200	ОН	#6-350 kcmil	10.0	17.5	5.2	RX Opening	7/8"	7	40007-01NM	-	HQ
200	ОН	#6-350 kcmil	10.0	17.5	5.2	RX Opening	7/16"	7	40007-01NU ①	-	HQ
200	ОН	#6-350 kcmil	10.0	17.5	5.2	RX Opening	N/A	7	40007-01QG ②	-	HQ
200	ОН	#6-350 kcmil	10.0	17.5	5.2	RX Cl. Plate	N/A	7	40007-02	-	HQ
200	ОН	#6-350 kcmil	10.0	17.5	5.2	2" Hub Inst.	N/A	7	40027-02	-	HQ
200	ОН	#6-350 kcmil	10.0	17.5	5.2	2.5" Hub Inst.	N/A	7	40037-02	-	HQ
200	OH/UG	#6-350 kcmil	13.0	19.0	5.2	RX Opening	N/A	7	40407-015	-	HQU
200	OH/UG	#6-350 kcmil	13.0	19.0	5.2	RX Opening	N/A	7	40407-015F ①④	41407-015F ①④	HQU
200	OH/UG	#6-350 kcmil	13.0	19.0	5.2	RX Opening	7/16"	7	40407-01NU ①	-	HQU
200	OH/UG	#6-350 kcmil	13.0	19.0	5.2	RX Cl. Plate	7/8"	7	40407-02SP	-	HQU
200	OH/UG	#6-350 kcmil	13.0	19.0	5.2	RX Cl. Plate	N/A	7	40407-025	-	HQU
200	OH/UG	#6-350 kcmil	13.0	19.0	5.2	RX Cl. Plate	N/A	7	40407-0250 ①	-	HQU
200	OH/UG	#6-350 kcmil	13.0	19.0	5.2	RX Cl. Plate	N/A	7	40407-025F ①④	41407-025F ①④	HQU
200	OH/UG	#6-350 kcmil	13.0	19.0	5.2	RX Cl. Plate	7/8"	7	40407-02CO	-	HQU
200	OH/UG	#6-350 kcmil	13.0	19.0	5.2	RX Cl. Plate	N/A	7	40407-02QG ②	-	HQU
200	UG	#6-350 kcmil	13.0	19.0	5.2	Blank Top	N/A	7	40407-05	-	HQU
200	UG	#6-350 kcmil	13.0	19.0	5.2	Blank Top	N/A	7	40407-056	-	HQU
200	UG	#6-350 kcmil	13.0	19.0	5.2	Blank Top	N/A	7	40407-9	-	HQU
200	UG	#6-350 kcmil	13.0	19.0	5.2	Blank Top	N/A	7	40407-906 ①	-	HQU
200	OH/UG	#6-350 kcmil	13.0	19.0	5.2	RX Cl. Plate	N/A	7	40417-025	-	HQU
200	OH/UG	#6-350 kcmil	13.0	19.0	5.2	2" Hub Inst.	N/A	7	40427-025	-	HQU
200	OH/UG	#6-350 kcmil	13.0	19.0	5.2	2.5" Hub Inst.	N/A	7	40437-025	-	HQU
200	OH/UG	#6-350 kcmil	13.0	19.0	5.2	RX Cl. Plate	N/A	7	-	41407-01PT ①③	HQU
200	OH/UG	#6-350 kcmil	13.0	19.0	5.2	RX Cl. Plate	N/A	7	-	41407-02PT ①③	HQU
200	OH/UG	#6-350 kcmil	13.0	19.0	5.2	HD Opening (large)	N/A	7	44307-9102	1-	HQU
200	OH/UG	#6-350 kcmil	13.0	19.0	5.2	HD Opening (large)	N/A	7	44307-92	-	HQU

① Includes ground lug 36503, #14-2/0. ② Includes 2 ground lugs.

③ Painted aluminum.

⁴ Stainless steel latch and hasp.

Type HQ/HQU 7 Terminal Clamping Jaw Lever Bypass

General Information:

Capacity: 200 ampere continuous, 600 volts a.c.

Application: 3 phase, 4 wire wye or 4 wire delta services using self-contained Class 100 or Class 200 meters.

Enclosures: Ringless cover. Constructed of 16 gauge galvannealed steel with polyester powder finish, suitable for indoor or outdoor

installations. Also available in 12 gauge aluminum. All enclosures are NEMA type 3R.

Block Assembly: Glass fiber reinforced polyester. High strength arc and track resistant.

Bypass: Lever operated jaw release. Full 200 ampere bypass capacity. Moving lever up closes bypass and releases pressure on meter

terminals. Cover cannot be replaced with lever in bypassed position.

Terminals: Lay-in type with dome point screw. Conservatively rated at 200 amperes, terminals will accommodate conductors from #1 to

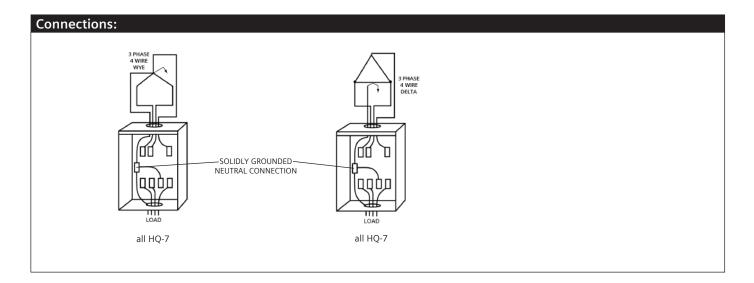
350 MCM copper or aluminum.

Hubs: Single removable gasketless hub, cover plate or no hub. Hubs and cover plate are interchangeable.

UL: All units are UL listed for use on loads up to 200 amperes; 600 volts a.c.

Safety Shield: Polycarbonate track resistant insulating safety shield provides protection from accidental shorts and shocks.

Torque: Wire connections: 400 in. - lbs.



Type HQSU Clamping Jaw Lever Bypass

Common Features

- 200A continuous duty rated
- Silver brazed connections
- 100% rated lever bypass w/clamping action on meter
- 3/8" stud connection available with bolt -on lugs
- Steel or aluminum construction
- Glass filled polyester block construction
- Track resistant lexan shield
- Plated copper current path
- Ringless style cover



42505-025





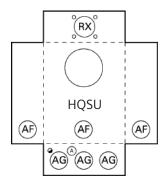




erminal 5 Terminal

7 Terminal

Consult the factory for other available options such as, but not limited to alternate hasp material, aluminum enclosures, hubs, alternate enclosure sizes, and special labeling.



Knock	outs (inches):
① :	1/4
A:	1/2
S:	1, 1-1/4, 1-1/2, 2, 2-1/2
AF:	1, 1-1/2, 2, 2-1/2, 3
AG:	3/4, 1, 1-1/4, 1-1/2, 2, 2-1/2, 3
RX:	Ø2.750 HUB OP

Cont.			Dime	nsions	(in.)		Barrel Lock	No. of	Catalog Number	
Ampere Rating	Service	Terminal Connector	w	н	D	Hub Opening	K.O. Prov.	Terminals	Steel	Туре
200	OH/UG	#6-350 kcmil (55890)	13.0	19.0	5.2	RX Cl. Plate	N/A	4	9804-8714	HQSU
200	OH/UG	(2) #6-250 kcmil	13.0	19.0	5.2	RX Cl. Plate	N/A	4	9804-8715	HQSU
200	OH/UG	3/8-24 Stud	13.0	19.0	5.2	2.5" Hub Installed	N/A	4	9804-8716	HQSU
200	OH/UG	#6-350 kcmil (55890)	13.0	19.0	5.2	2.5" Hub Installed	N/A	4	9804-8717	HQSU
200	OH/UG	(2) #6-250 kcmil	13.0	19.0	5.2	2.5" Hub Installed	N/A	4	9804-8718	HQSU
200	UG	#6-350 kcmil (55890)	13.0	19.0	5.2	Blank Top	N/A	4	9804-8739	HQSU
200	OH/UG	#6-350 kcmil (55890)	13.0	19.0	5.2	2" Hub Installed	N/A	4	9804-8740	HQSU
200	OH/UG	(2) #6-250 kcmil	13.0	19.0	5.2	RX Cl. Plate	N/A	4	9804-8745	HQSU
200	OH/UG	3/8-24 Stud	13.0	19.0	5.2	RX Cl. Plate	N/A	4	42504-025	HQSU
200	OH/UG	3/8-24 Stud	13.0	19.0	5.2	RX Cl. Plate	N/A	4	42504-0250 ①	HQSU
200	OH/UG	3/8-24 Stud	13.0	19.0	5.2	RX Cl. Plate	N/A	5	42505-025	HQSU
200	OH/UG	#6-350 kcmil (55890)	13.0	19.0	5.2	RX Cl. Plate	N/A	5	42505-0251	HQSU
200	OH/UG	3/8-24 Stud	13.0	19.0	5.2	RX Cl. Plate	7/8"	5	42505-02RG	HQSU
200	UG	3/8-24 Stud	13.0	19.0	5.2	Blank Top	N/A	5	42505-05	HQSU
200	OH/UG	#6-350 kcmil (55890)	13.0	19.0	5.2	2" Hub Installed	N/A	5	42525-0251	HQSU
200	OH/UG	#6-350 kcmil (55890)	13.0	19.0	5.2	RX Opening	N/A	7	42507-0151	HQSU
200	OH/UG	#6-350 kcmil (55890)	13.0	19.0	5.2	RX Opening	N/A	7	42507-0161 ①	HQSU
200	OH/UG	3/8-24 Stud	13.0	19.0	5.2	RX Cl. Plate	N/A	7	42507-025	HQSU
200	OH/UG	#6-350 kcmil (55890)	13.0	19.0	5.2	RX Cl. Plate	N/A	7	42507-0251	HQSU
200	OH/UG	3/8-24 Stud	13.0	19.0	5.2	RX Cl. Plate	7/8"	7	42507-02NM	HQSU
200	UG	3/8-24 Stud	13.0	19.0	5.2	Blank Top	N/A	7	42507-05	HQSU
200	UG	#6-350 kcmil (55890)	13.0	19.0	5.2	Blank Top	N/A	7	42507-9001	HQSU
200	OH/UG	#6-350 kcmil (55890)	13.0	19.0	5.2	2" Hub Installed	N/A	7	42527-0251	HQSU
200	OH/UG	#6-350 kcmil (55890)	13.0	19.0	5.2	2.5" Hub Installed	N/A	7	42537-0251	HQSU
200	OH/UG	#6-350 kcmil (55890)	13.0	19.0	5.2	HD Opening (large)	N/A	7	44407-0161 ①	HQSU

Type HQSU Clamping Jaw Lever Bypass

General Information:

Hubs:

Capacity: 200 ampere - 600 volts a.c.

Application: 4 Jaw: 1 phase, 3 wire, 5 Jaw: 1 or 3 phase, 3 wire, 7 Jaw: 3 phase, 4 wire

Enclosures: Adequately dimensioned for ease in wiring and constructed of 16 gauge steel with polyester powder coat finish for indoor or

outdoor installations. Also available in 12 gauge aluminum upon request. All enclosures are NEMA type 3R.

Block Assembly: Glass fiber reinforced polyester plastic. High strength arc and track resistant.

Bypass: Lever operated - full 200 ampere rating. Moving lever up closes bypass and releases pressure on meter terminals. Cover can

not be replaced with lever in bypassed position.

Terminals: 3/8" x 3/4" cold headed cadmium plated steel studs to accommodate various screw type or compression lugs for conductors to

350 MCM. Tin plated copper mounting plate is compatible with aluminum or copper lugs. Type HQ-4SU are 3/8" - 24 x 3/4"

plated steel studs to accommodate various screw-type or compression lugs up to single 350 MCM or parallel 250 MCM.

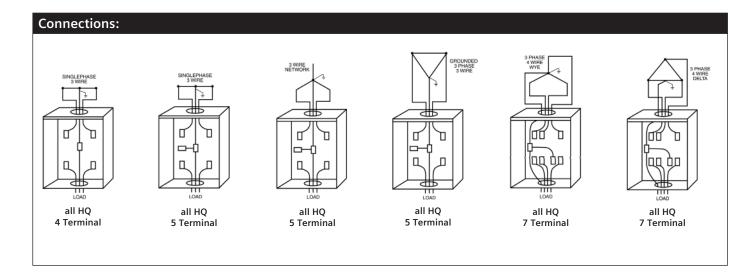
No hub. 1 1/2", 2" and 2 1/2" single removable hub construction. Interchangeable hubs and hub opening cover plates create a

"universal" mounting device for both underground and overhead service applications.

UL: Units with 425/444 prefix are UL listed.

Safety Shield: Polycarbonate track resistant transparent insulating safety shield provides protection from accidental shorts and shocks.

Torque: Lug connections: 400 in. - lbs., Wire connections: 300 in. - lbs.



Type HQND 5 Terminal Clamping Jaw Lever Bypass W/Neutral Disconnect

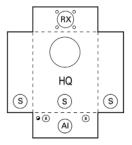
Common Features

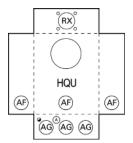
- Isolated neutral with disconnect capability for use on 3 phase, 3 wire systems
- 200A continuous duty rated
- Silver brazed connections
- 100% rated lever bypass w/clamping action on meter
- Lay-in 350 kcmil max lugs
- Steel or aluminum construction
- Glass filled polyester block construction
- Track-resistant lexan shield
- Plated copper current path
- Ringless style cover

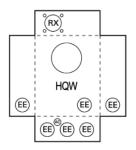












Knock	outs (inches):
① :	1/4
A:	1/2
S:	1, 1-1/4, 1-1/2, 2, 2-1/2
AC:	1/4, 1/2
AF:	1, 1-1/2, 2, 2-1/2, 3
AG:	3/4, 1, 1-1/4, 1-1/2, 2, 2-1/2, 3
EE:	2, 2-1/2, 3
RX:	Ø2.750 HUB OP

Consult the factory for other available options such as, but not limited to alternate hasp material, aluminum enclosures, alternate 5th jaw placement and special labeling.

Cont.		Terminal Connector		Dimensions (in.)		(in.)			5th				
Amp Rating	Service	Line	Load	w	н	D	Hub Barrel Lock Opening	No. of K.O. Prov.	Jaw Term.	Position	Catalog Number Steel	Enclosure Material	Туре
200	ОН	#6-350 kcmil	#6-350 kcmil	10.0	17.5	5.2	2" Hub Inst.	N/A	5	6:00	9804-8578 ①	Steel	HQND
200	ОН	#6-350 kcmil	#6-350 kcmil	10.0	17.5	5.2	2.5" Hub Inst.	N/A	5	6:00	9804-8579 ①	Steel	HQND
200	ОН	#6-350 kcmil	#6-350 kcmil	10.0	17.5	5.2	RX Cl. Plate	N/A	5	6:00	9804-8583 ①	Steel	HQND
200	ОН	#6-350 kcmil	#6-350 kcmil	10.0	17.5	5.2	2-2.5" Hubs Inst.	N/A	5	6:00	9804-8582 ①	Steel	HQND
200	ОН	#6-350 kcmil	#6-350 kcmil	10.0	17.5	5.2	2" Hub Inst.	N/A	5	6:00	9804-8596 ①	Alum	HQND
200	ОН	#6-350 kcmil	#6-350 kcmil	10.0	17.5	5.2	2" Hub Inst.	N/A	5	6:00	9804-8736 ①③	Alum	HQND
200	ОН	#6-350 kcmil	#6-350 kcmil	10.0	17.5	5.2	2" Hub Inst.	N/A	5	6:00	9804-9106 ①	Steel	HQND
200	OH/UG	#6-350 kcmil	#6-350 kcmil	13.0	19.0	5.2	RX Cl. Plate	N/A	5	6:00	9804-8586 ①	Steel	HQNDU
200	OH/UG	#6-350 kcmil	#6-350 kcmil	13.0	19.0	5.2	RX Opening	N/A	5	6:00	9804-8591 ①	Steel	HQNDU
200	OH/UG	#6-350 kcmil	#6-350 kcmil	13.0	19.0	5.2	RX Cl. Plate	N/A	5	6:00	9804-8592 ①	Steel	HQNDU
200	OH/UG	#6-350 kcmil	#6-350 kcmil	13.0	19.0	5.2	2" Hub Inst.	N/A	5	6:00	9804-9085 ①②	Steel	HQNDU
200	OH/UG	3/8-24 Stud	#6-350 kcmil	16.0	20.0	5.0	RX Cl. Plate	N/A	5	6:00	9804-8986	Steel	HQ5CND-2W
200	OH/UG	#6-350 kcmil	#6-350 kcmil	16.0	20.0	5.0	RX Cl. Plate	N/A	5	6:00	9804-8991 ④	Steel	HQ5CND-2W
200	OH/UG	#6-350 kcmil	#6-350 kcmil	16.0	20.0	5.0	RX Cl. Plate	N/A	5	6:00	9804-9127 ①④	Steel	HQ5CND-2W

- ① Includes ground lug 36503, #14-2/0.
- ② Bonded neutral also included. ③ 480V warning label included. ④ Line side lugs are 55890-1.

Type HQND 5 Terminal Clamping Jaw Lever Bypass W/Neutral Disconnect

General Information:

Capacity: 200 ampere continuous - 600 volts a.c.

Application: 1or 3 phase, 3 wire and 3 wire network services using self-contained Class 100 or Class 200 meters (ANSI form 12S). The

HQ-5ND and HQ-5NDU devices are specifically designed for 3 phase, 3 wire ungrounded services when it is desirable to open the common phase and remove potential from the load when the meter is removed. The center phase is equipped with a 200

amp sliding clamp disconnect that is operable by a nut and captive Belleville washer.

Enclosures: Ringless cover. Constructed of 16 gauge galvannealed steel with polyester powder coat suitable for indoor or outdoor

installation. Also available in 12 gauge aluminum upon request. All enclosures are NEMA type 3R.

Block Assembly: Glass fiber reinforced polyester. High strength arc and track resistant.

Bypass: Lever operated jaw release. Full 200 ampere capacity. Moving lever up closes bypass and releases pressure on meter terminals.

Cover cannot be replaced with lever in bypassed position.

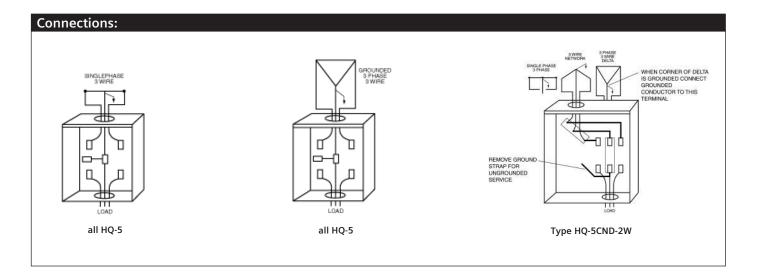
Terminals: Lay-in type with dome point screw. Conservatively rated at 200 amperes, terminals will accommodate conductors from #1 to

350 MCM copper or aluminum.

Hubs: Single removable gasketless hub, cover plate or no hub. Hubs and cover plate are interchangeable.

UL: These mounting devices are listed by UL for use on loads up to 200 amp 600 volts a.c.

Safety Shield: Track resistant polycarbonate insulating safety shield provides protection from accidental shorts and shocks.



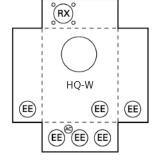
Type HQW 4, 5, 7 Terminal Clamping Jaw Lever Bypass

Common Features

- Offset side wire design
- 200A continuous duty rated
- Silver brazed connections
- 100% rated lever bypass w/clamping action on meter
- 350 kcmil max lugs or 3/8" stud connections
- Steel or aluminum construction
- Glass filled polyester block construction
- Track resistant lexan shield
- Plated copper current path
- Ringless style cover



9804-9142



Knock	outs (inches):
AC:	1/4, 1/2
EE:	2, 2-1/2, 3
RX:	Ø2.750 HUB 0P







4 Terminal 5 Terminal

Consult the factory for other available options such as, but not limited to alternate hasp material, aluminum enclosures, 5 terminal devices and special labeling.

Cont.		Terminal Connector		Dime	Dimensions (in.)								
Amp Rating	Service	Line	Load	w	н	D	Hub Opening	Barrel Lock K.O. Prov.	No. of Terminals	5th Jaw Term.	Catalog Number	Enclosure Material	Туре
200	OH/UG	3/8-24 Stud	3/8-24 Stud	16.0	20.0	5.0	RX Cl. Plate	N/A	4	H35815-2	9804-8926	Steel	HQ4SW
200	OH/UG	3/8-24 Stud	#6-350 kcmil	16.0	20.0	5.0	RX Cl. Plate	N/A	4	H35815-2	9804-8946 ③	Steel	HQ4-2W
200	OH/UG	3/8-24 Stud	#6-350 kcmil	16.0	20.0	5.0	RX Cl. Plate	N/A	4	H35815-2	9804-894736	Steel	HQ4-2W
200	OH/UG	#6-350 kcmil	#6-350 kcmil	16.0	20.0	5.0	RX Cl. Plate	N/A	4	H35815-2	9804-8951 ①②	Steel	HQ4-2W
200	OH/UG	#6-350 kcmil	(2) #6-350	16.0	20.0	5.0	RX Cl. Plate	N/A	4	H35815-2	9804-9124 ②④	Steel	HQ4SW
			kcmil										
200	OH/UG	3/8-24 Stud	3/8-24 Stud	16.0	20.0	5.0	RX Cl. Plate	N/A	7	N/A	9804-9006	Steel	HQ7SW
200	OH/UG	3/8-24 Stud	#6-350 kcmil	16.0	20.0	5.0	RX Cl. Plate	N/A	7	N/A	9804-9026	Steel	HQ7-2W
200	OH/UG	3/8-24 Stud	#6-350 kcmil	16.0	20.0	5.0	2.5" Hub Inst.	N/A	7	N/A	9804-9027	Steel	HQ7-2W
200	OH/UG	#6-350 kcmil	#6-350 kcmil	16.0	20.0	5.0	RX Cl. Plate	N/A	7	N/A	9804-9031 ①③	Steel	HQ7-2W
200	OH/UG	#6-350 kcmil	#6-350 kcmil	16.0	20.0	5.0	RX Cl. Plate	N/A	7	N/A	9804-9034 ①②	Steel	HQ7-2W
200	OH/UG	3/8-24 Stud	#6-350 kcmil	16.0	20.0	5.0	RX Cl. Plate	N/A	7	N/A	9804-9096	Steel	HQ7-2W
200	OH/UG	#6-350 kcmil	#6-350 kcmil	16.0	20.0	5.0	RX Cl. Plate	N/A	7	N/A	9804-9126 ①③	Steel	HQ7-2W
200	OH/UG	#4-600 kcmil	#6-350 kcmil	16.0	20.0	5.0	RX Cl. Plate	7/8"	7	N/A	9804-9142 ⑤	Steel	HQ7-2W

- ① Left side studs with lug 55890-1 installed.
- ② Off-set socket no bussing. ③ Ground lug, 36503, included
- ④ Line and load studs with 55890-1 and 56732-2 lugs installed.
- (5) Line side studs with lug 60162 installed.
- Neutral lug included #55890.

Type HQW 4, 5, 7 Terminal Clamping Jaw Lever Bypass

General Information:

Capacity: 200 ampere, 600 volts a.c.

Application: Single phase, 3 wire, 1, 2 or 3 phase, 3 wire, 3 phase, 4 wire wye or delta

Enclosures: Outdoor enclosure #16 gauge galvannealed steel with polyester powder coat finish.

Block Assembly: Glass fiber reinforced polyester. High strength arc and track resistant.

Bypass: Lever-arm bypass with jaw tension release. Cover cannot be closed with lever in bypass position. NOTE: Bypass is not for use as

a circuit interrupter.

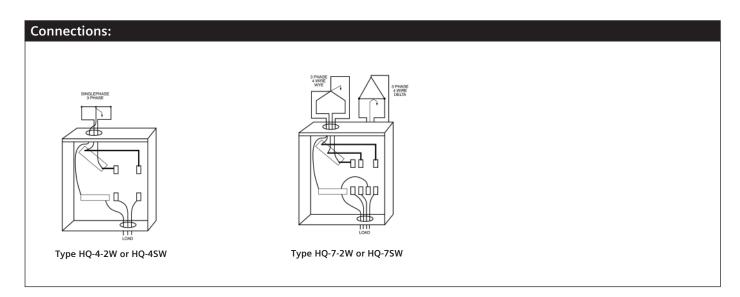
Terminals: Stud-type terminals with lay-in or stud-type load terminals. Stud-type terminals are 3/8" - 24, zinc-plated steel studs with

Belleville washer nut assemblies for copper or aluminum lugs with up to 1/2" thick mounting tongue. Recommended lugs: Talon numbers 57606, 57606-1, 55890, 55890-1, 58022. Lay-in type terminals with dome point screws are for copper

or aluminum wire from #1 AWG to 350 MCM.

UL: All units are UL listed.

Safety Shield: Track resistant polycarbonate safety shield provides protection against accidental shorts and shocks.



Type HQ-4S 200A Multi-Position Lever Bypass

Common Features

- 200A/Position Continuous Duty
- 600 V AC Max Rating
- Lay-in 500 KCMIL line lugs
- High quality HQ lever bypass block
- 5th terminal installed on single phase devices
- Barrel lock knock out and bracket
- Hub enclosure plate installed
- Removable load side lugs
- Overhead/Underground capability



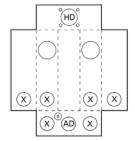


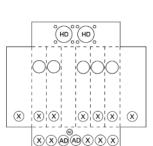


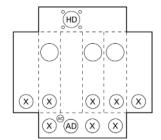


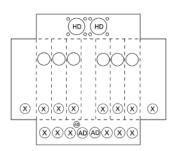


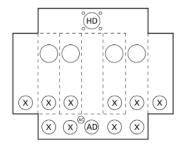
7 Termina











Knock	Knockouts (inches):											
B:	1/2, 3/4											
X:	1-1/4, 1-1/2, 2, 2-1/2											
AC:	1/4, 1/2											
AD:	1-1/4, 1-1/2, 2, 2-1/2, 3											
HD:	Ø4.281 HUB 0P											

No. of	o. of Cont. Amp	Overall	Overall	Overall	Overall	Overall	Overall	Overall	Overall	Overall	Overall	Overall	Overall	Overall	Overall	Overall	Overall	Overall		Connectors	Dimen	sions (i	n.)		No. of		Enclosure	
Pos.	Rating	Ampacity	Service	Line	Load		н	D	Hub Opening		Bypass ②	Material	Catalog Number (1)															
120/240	OV AC MAX 1	Phase 3 Wi	ire			•																						
2	200	250	OH/UG	1/0-500 kcmil	#6-350 kcmil	32.78	23.19	6.00	HD Coverplate	4	Lever	Steel	404042-01															
2	200	250	OH/UG	1/0-500 kcmil	#6-350 kcmil	32.78	23.19	6.00	HD Coverplate	5	Lever	Steel	404052-023NU 34															
3	200	250	OH/UG	1/0-500 kcmil	#6-350 kcmil	43.86	23.19	6.00	HD Coverplate	5	Lever	Steel	404053-023NU 34															
4	200	300	OH/UG	(2) 1/0-500 kcmil	#6-350 kcmil	61.00	23.19	6.00	(2) HD Cvrplates	5	Lever	Steel	404054-223NU 34															
5	200	300	OH/UG	(2) 1/0-500 kcmil	#6-350 kcmil	72.13	23.19	6.00	(2) HD Cvrplates	5	Lever	Steel	404055-223NU 34															
6	200	410	OH/UG	(2) 1/0-500 kcmil	#6-350 kcmil	83.16	23.19	6.00	(2) HD Cvrplates	5	Lever	Steel	404056-223NU 34															
600V A	C MAX 3 Pha	se 4 Wire		•					•																			
2	200	410	OH/UG	1/0-500 kcmil	#6-350 kcmil	32.78	23.19	6.00	HD Coverplate	7	Lever	Steel	404072-023NU4															
3	200	500	OH/UG	1/0-500 kcmil	#6-350 kcmil	43.88	23.19	6.00	HD Coverplate	7	Lever	Steel	404073-023NU4															
4	200	500	OH/UG	(2) 1/0-500 kcmil	#6-350 kcmil	61.00	23.19	6.00	(2) HD Cvrplates	7	Lever	Steel	404074-223NU4															
5	200	620	OH/UG	(2) 1/0-500 kcmil	#6-350 kcmil	72.13	23.19	6.00	(2) HD Cvrplates	7	Lever	Steel	404075-223NU4															
6	200	608	OH/UG	(2) 1/0-500 kcmil	#6-350 kcmil	83.16	23.19	6.00	(2) HD Cyrplates	7	Lever	Steel	404076-223NU(4)															

- ① All units are UL listed and are equipped with a ground lug. ② Bypass is clamp jaw, lever operated and is rated for 100%.
- ③ 5th Terminal included at 9:00 position.
- 4 7/16" Barrel Lock KO and Bracket Installed

Type HQ-4S 200A Multi-Position Lever Bypass

General Information:

Capacity: 200 ampere continuous, 310 ampere total ampacity, 600 volts a.c.

Application: HQ-4, single phase, 3 wire, 4 terminal (convertible to 5 terminal using shield assembly #35815-2 for grounded service only),

HQ7, 3 phase, 4 wire.

Enclosures: All enclosures shown here are ringless NEMA type 3R, 16 gauge painted steel. Block Assy.: Block assemblies are arc and track resistant glass fiber reinforced polyester.

Bypass: Lever operated jaw release. Moving lever up closes bypass and unclamps meter blades. Bypass connection is completed before

meter blade is released, thus eliminating meter blade-to-jaw terminal arcing. The cover cannot be replaced with the lever in the

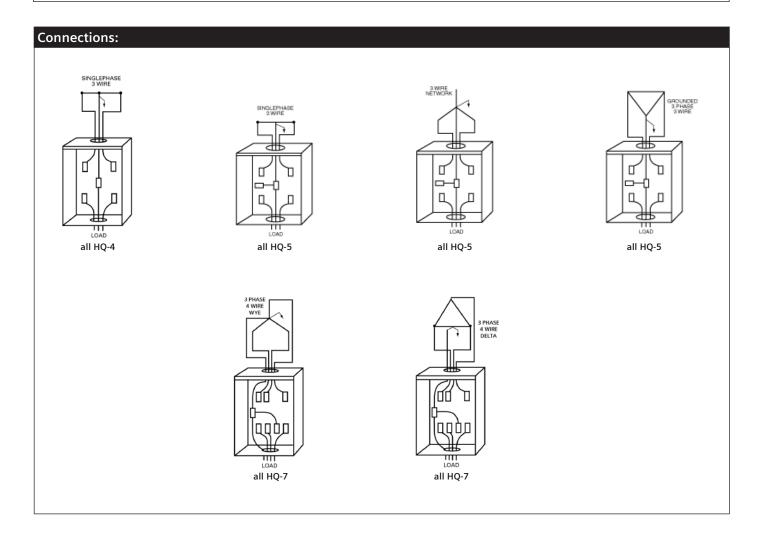
bypassed position. Bypass capacity: 200 amperes continuous.

Terminals: Terminals are 3/8"-24 cold headed, zinc-plated, steel studs with nuts and captive Belleville washers to accommodate various

pressure type lugs. The flat washer supplied must be installed directly beneath the Belleville washer.

UL: All sockets shown are UL. approved.

ANSI-C12.7: All sockets meet or exceed ANSI-C12.7 standards.

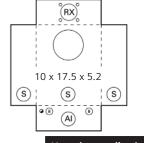


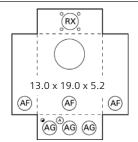
200A Non-Clamping Lever Bypass Residential/Commercial Type MQ-U

Common Features

- 200A continuous duty rated
- 250A max. rated
- Ground lug available
- Lay-in 350 kcmil lugs
- Steel or aluminum construction
- Glass filled polyester block construction
- 100% rated bypass
- Overhead and underground capabilities
- 600V rated
- Strongest non-clamp jaw block available
- 5th Jaw Assembly Available Use #H8059864 40605-025







Knock	Knockouts (inches):											
① :	1/4											
A:	1/2											
B:	1/2, 3/4											
S:	1, 1-1/4, 1-1/2, 2, 2-1/2											
AF:	1, 1-1/2, 2, 2-1/2, 3											
AG:	3/4, 1, 1-1/4, 1-1/2, 2, 2-1/2, 3											
AI:	1, 1-1/4, 1-1/2, 2, 2-1/2, 3											
RX:	Ø2.750 HUB 0P											



4 Terminal





5 Terminal

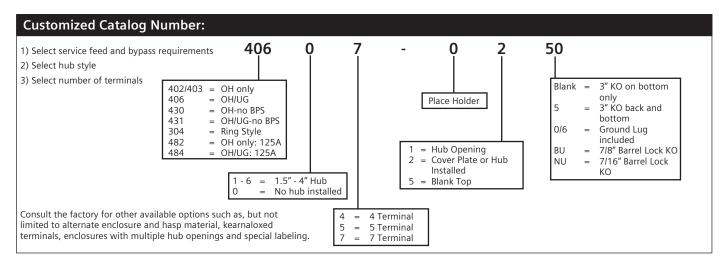
7 Terminal

Cover			Dimensions (in.)				Barrel Lock	5th Jaw	No. of	Catalog Number ④	Catalog Number	
Style	Service	Connectors	W	H D		Hub Opening	KO Prov. (6)	Kit No.	Terminals	with Lever Bypass	Without Bypass	
Ringless	ОН	#6-300 kcmil (6)	10.0	17.5	5.2	RX Opening	N/A	H8059864	4	40204-01	-	
Ringless	ОН	#6-300 kcmil (6)	10.0	17.5	5.2	RX Opening	N/A	H8059864	4	40204-010 ①	-	
Ringless	ОН	#6-300 kcmil (6)	10.0	17.5	5.2	2" Hub Installed	N/A	H8059864	4	40224-02	43024-02	
Ringless	ОН	#6-300 kcmil (6)	10.0	17.5	5.2	2" Hub Installed	N/A	H8059864	4	40224-026 ①	-	
Ringless	ОН	#6-300 kcmil (6)	10.0	17.5	5.2	2.5" Hub Installed	N/A	H8059864	4	40234-02	-	
Ringless	OH/UG	#6-350 kcmil	13.0	19.0	5.2	RX Opening	N/A	H8059864	4	40604-015	-	
Ringless	OH/UG	#6-350 kcmil	13.0	19.0	5.2	RX Cl. Plate	N/A	H8059864	4	40604-025	43104-025	
Ringless	OH/UG	#6-350 kcmil	13.0	19.0	5.2	RX Cl. Plate	N/A	H8059864	4	40604-0250 ①	43104-0250 ①	
Ringless	UG	#6-350 kcmil	13.0	19.0	5.2	Blank Top	N/A	H8059864	4	40604-05	-	
Ringless	UG	#6-350 kcmil	13.0	19.0	5.2	Blank Top	N/A	H8059864	4	40604-056 ①	-	
Ringless	OH/UG	#6-350 kcmil	13.0	19.0	5.2	2" Hub Installed	N/A	H8059864	4	40624-025	-	
Ringless	ОН	#6-300 kcmil ⑥	10.0	17.5	5.2	RX Opening	N/A	Factory Inst.	5	40205-01	-	
Ringless	ОН	#6-300 kcmil 6	10.0	17.5	5.2	RX Cl. Plate	N/A	Factory Inst.	5	40205-02	-	
Ringless	ОН	#6-300 kcmil ⑥	10.0	17.5	5.2	2.5" Hub Installed	N/A	Factory Inst.	5	40235-02	-	
Ringless	ОН	#6-300 kcmil ⑥	10.0	17.5	5.2	RX Opening	7/16"	Factory Inst.	5	40205-01NU	-	
Ringless	OH/UG	#6-350 kcmil	13.0	19.0	5.2	RX Opening	7/16"	Factory Inst.	5	40605-02NU	-	
Ringless	OH/UG	#6-350 kcmil	13.0	19.0	5.2	RX Cl. Plate	7/8"	Factory Inst.	5	40605-02BU	-	
Ringless	OH/UG	#6-350 kcmil	13.0	19.0	5.2	RX Cl. Plate	N/A	Factory Inst.	5	40605-02DU	-	
Ringless	OH/UG	#6-350 kcmil	13.0	19.0	5.2	RX Cl. Plate	N/A	Factory Inst.	5	40605-025	-	
Ringless	OH/UG	#6-350 kcmil	13.0	19.0	5.2	RX Opening	N/A	Factory Inst.	5	42905-01 ②	-	
Ringless	OH/UG	#6-350 kcmil	13.0	19.0	5.2	RX Opening	N/A	Factory Inst.	5	42905-01SP ③	-	
Ringless	OH/UG	#6-350 kcmil	13.0	19.0	5.2	RX Cl. Plate	N/A	Factory Inst.	5	-	43125-025	
Ringless	OH/UG	#6-350 kcmil	13.0	19.0	5.2	RX Cl. Plate	N/A	Factory Inst.	5	-	43125-0250 ①	
Ringless	ОН	#6-250 kcmil ⑥	10.0	17.5	5.2	RX Opening	N/A	N/A	7	40307-01	-	
Ringless	ОН	#6-250 kcmil ⑥	10.0	17.5	5.2	RX Opening	7/8"	N/A	7	40307-01BU ①	-	
Ringless	ОН	#6-250 kcmil ⑥	10.0	17.5	5.2	RX Opening	7/16"	N/A	7	40307-01NU ①	-	
Ringless	ОН	#6-250 kcmil ⑥	10.0	17.5	5.2	RX Cl. Plate	N/A	N/A	7	40307-02	-	
Ringless	OH	#6-250 kcmil ⑥	10.0	17.5	5.2	2" Hub Installed	N/A	N/A	7	40327-02	-	
Ringless	ОН	#6-250 kcmil ⑥	10.0	17.5	5.2	2" Hub Installed	N/A	N/A	7	40327-026 ①	-	
Ringless	ОН	#6-250 kcmil 6	10.0	17.5	5.2	2.5" Hub Installed	N/A	N/A	7	40337-02	-	
Ringless	OH/UG	#6-350 kcmil	13.0	19.0	5.2	RX Cl. Plate	7/8″	N/A	7	40607-02BU ①	-	
Ringless	OH/UG	#6-350 kcmil	13.0	19.0	5.2	RX Cl. Plate	7/16"	N/A	7	40607-01NU ①	-	
Ringless	OH/UG	#6-350 kcmil	13.0	19.0	5.2	RX Cl. Plate	N/A	N/A	7	N40607-025	-	
Ringless	OH/UG	#6-350 kcmil	13.0	19.0	5.2	RX Cl. Plate	N/A	N/A	7	N40607-0250 ①	43107-02NB ①	
Ringless	UG	#6-350 kcmil	13.0	19.0	5.2	Blank Top	N/A	N/A	7	N40607-05	-	
Ringless	OH/UG	#6-350 kcmil	13.0	19.0	5.2	2" Hub Installed	N/A	N/A	7	N40627-025	-	
Ring Type	OH/UG	#6-350 kcmil	13.0	19.0	5.2	RX Cl. Plate	N/A	N/A	7	-	30407-025 ①	
Ringless	ОН	#6-2/0 kcmil ⑥	10.0	17.5	5.2	RX Opening	7/16"	Factory Inst.	5	48205-01NU①⑤	-	
Ringless	ОН	#6-2/0 kcmil ⑥	10.0	17.5	5.2	RX Opening	7/16"	N/A	7	48207-01NU16	-	
Ringless	OH/UG	#6-2/0 kcmil ⑥	13.0	19.0	5.2	RX Cl. Plate	7/16"	Factory Inst.	5	48405-02NU①⑤	-	

① Ground lug included.

- ③ Isolated, non-bonded neutral.
- All catalog numbers are steel construction. Contact factory for aluminum.
- ⑤ Derated and marked for 125A continuous.
- Wire size limited due to wire bend space and/or labeling restrictions.

200A Non-Clamping Lever Bypass Residential/Commercial Type MQ-U



General Information:

Terminals:

Capacity: 200 ampere continuous, 600 volts a.c.

Application: 1 phase, 3 wire; 3 phase, 4 wire wye or 4 wire delta services using self-contained Class 100 or Class 200 meters.

Enclosures: Constructed of 16 gauge galvannealed steel with polyester powder finish, suitable for indoor or outdoor installation. Also

available in aluminum and different sizes upon request. All boxes have ringless covers. All enclosures are NEMA type 3R.

Block Assembly: Glass fiber reinforced polyester mounted on metal baseplate. High strength, arc and track resistant.

Bypass: Lever-operated. Moving lever up closes bypass. Cover cannot be replaced with lever in bypassed position. Bypass capacity:

200 amperes continuous.

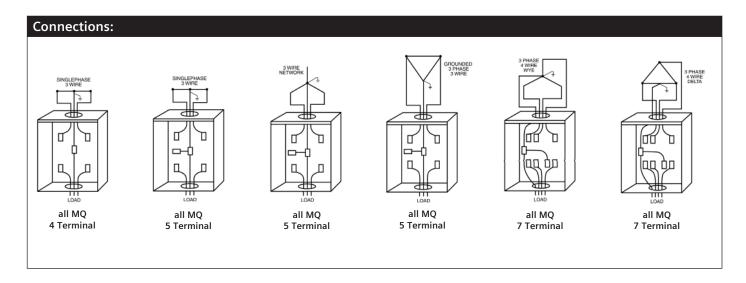
Lay-in type with dome point screw. Conservatively rated at 200 amperes, terminals will accommodate conductors from

#6-350 kcmil copper or aluminum.

Safety Shield: Track resistant polycarbonate insulating safety shield provides protection from accidental shorts and shocks. Hubs: Single, removable, gasketless hub; cover plate, or no hub. Hubs and cover plate are interchangeable. UL: These mounting devices are listed by UL for use on continuous loads up to 200 amperes and 600 volts.

oc: These mounting devices are listed by Oc for use on continuous loads up to 200 amper

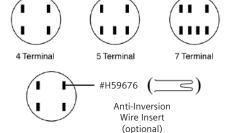
ANSI-C12.7: All sockets meet or exceed ANSI-C12-7 standards.



Type HQST 4-7 Terminal Clamping Jaw Lever Bypass

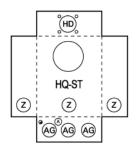
Common Features

- 320A continuous duty rated
- Silver-brazed connections
- 100% rated lever bypass w/clamping action
- Factory installed lugs or 3/8" stud connection
- Steel or aluminum construction
- Glass-filled polyester block construction
- Track-resistant lexan shield
- Plated copper current path









Knockouts (inches):											
① :	1/4										
A:	1/2										
Z:	1-1/2, 2, 2-1/2										
AG:	3/4, 1, 1-1/4, 1-1/2, 2, 2-1/2, 3										
HD:	Ø4.281 HUB OP										

Consult the factory for other available options such as, but not limited to alternate hasp material, aluminum enclosures, 5 terminal devices and special labeling.

	Cont.		Terminal Con	Dime	nsions	(in.)					Catalog Number			
Cover Style	Amp Rating	Service	Line	Load	w	н	D	Hub Opening	Barrel Lock KO Prov.	No. of Term.	5th Jaw Kit	Steel	Aluminum	Туре
Ringless	320	OH/UG	3/8"-24 Stud	3/8"-24 Stud	13	28	5	HD Opening	N/A	4	H35815-2	47604-01FL 6(8)	47604-A1FL @®	HQ4ST
Ringless	320	OH/UG	3/8"-24 Stud	3/8"-24 Stud	13	28	5	HD Cl. Plate	N/A	4	H35815-2	47604-02	-	HQ4ST
Ringless	320	OH/UG	3/8"-24 Stud	3/8"-24 Stud	13	28	5	HD Cl. Plate	N/A	4	H35815-2	47604-02QG ⑥	-	HQ4ST
Ringless	320	OH/UG	#4-600 kcmil	#4-600 kcmil	13	28	5	HD Opening	7/8"	4	H35815-2	47604-81GP ①	-	HQ4ST
Ringless	320	OH/UG	#4-600 kcmil	#4-600 kcmil	13	28	5	HD Cl. Plate	N/A	4	H35815-2	47604-82 ①	-	HQ4ST
Ringless	320	OH/UG	(2) #6-350 kcmil	(2) #6-350 kcmil	13	28	5	HD Cl. Plate	N/A	4	H35815-2	47604-8203 ②	-	HQ4ST
Ringless	320	OH/UG	3/8"-24 Stud	3/8"-24 Stud	13	28	5	HD Opening	N/A	5	Installed	47605-015F 6®	47605-A15F 6®	HQ5ST
Ringless	320	OH/UG	3/8"-24 Stud	3/8"-24 Stud	13	28	5	HD Cl. Plate	N/A	5	Installed	47605-02FL 68	47105-02FL 68	HQ5ST
Ringless	320	OH/UG	(2) #6-350 kcmil	(2) #6-350 kcmil	13	28	5	2.5" Hub Inst.	N/A	4	H35815-2	47634-8103 ⑤	-	HQ4ST
Ringless	320	OH/UG	#4-600 kcmil	#4-600 kcmil	13	28	5	3" Hub Inst.	N/A	4	H35815-2	47644-82 ①	-	HQ4ST
Ringless	320	UG	3/8"-24 Stud	3/8"-24 Stud	13	28	5	Blank Top	N/A	4	H35815-2	48504-92 ⑦	-	HQ4SUT
Ringless	320	OH/UG	3/8"-24 Stud	3/8"-24 Stud	13	19	5	HD Cl. Plate	N/A	4	H35815-2	9804-8713	-	HQ4ST
		-non UL												
Ringless	320	OH/UG	#6-350 kcmil	#6-350 kcmil	13	19	5	HD Cl. Plate	N/A	4	H35815-2	9804-8714 ③	-	HQ4ST
		-non UL												
Ringless	320	OH/UG	(2) #6-250 kcmil	(2) #6-250 kcmil	13	19	5	HD Cl. Plate	N/A	4	H35815-2	9804-8715 ④	-	HQ4ST
		-non UL												
Ringless	320	OH/UG	3/8"-24 Stud	3/8"-24 Stud	13	19	5	2.5" Hub Inst.	N/A	4	H35815-2	9804-8716	-	HQ4ST
		-non UL												
Ringless	320	OH/UG	#6-350 kcmil	#6-350 kcmil	13	19	5	2.5" Hub Inst.	N/A	4	H35815-2	9804-8717 ③	-	HQ4ST
		-non UL												
Ringless	320	OH/UG	(2) #6-250 kcmil	(2) #6-250 kcmil	13	19	5	2.5" Hub Inst.	N/A	4	H35815-2	9804-8718 ④	-	HQ4ST
		-non UL												
Ringless	200	OH/UG	3/8"-24 Stud	3/8"-24 Stud	13	28	5	HD Opening	N/A	5	Installed	47605-01FL ®	-	HQ5ST
Ringless	200	OH/UG	3/8"-24 Stud	3/8"-24 Stud	13	28	5	HD Cl. Plate	N/A	5	Installed	46705-025F @®	-	HQ5ST
Ringless	200	OH/UG	3/8"-24 Stud	3/8"-24 Stud	13	28	5	HD Cl. Plate	N/A	7	N/A	46707-025F @®	-	HQ7ST
Ringless	200	OH/UG	3/8"-24 Stud	3/8"-24 Stud	13	28	5	HD Opening	N/A	7	N/A	47607-01FL ®	-	HQ7ST

- ① 60162 and 61300 lugs are also rated for (2) 250 kcmil.

- © 56732-1 lugs on line and load side.
 ③ 55890 lugs on line and load side.
 ④ 58022 lugs on line and load side.

- ⑤ 56732 lugs on line and load side.
- (a) 10732 lags of fille and load state.
 (b) Includes ground lug #67554.
 (c) UG only design-wire cables straight in, socket has been moved up.
 (d) Includes stainless steel latch and hasp.

Type HQST 4-7 Terminal Clamping Jaw Lever Bypass

General Information:

Capacity: 320 ampere continuous, 400 ampere maximum, when wired to National Electrical Code ampacity; 600 volts a.c.

Application: 4 jaw: 1 phase, 3 wire, 5 jaw: 1 or 3 phase, 3 wire, 7 jaw: 3 phase, 4 wire.

Enclosures: Constructed of galvannealed steel with polyester powder finish. All boxes have a ringless cover. All enclosures are NEMA type 3R.

Block Assembly: Glass fiber reinforced polyester plastic. High strength arc and track resistant.

Bypass: Lever-operated jaw release. Moving lever up closes bypass and unclamps meter blades. Bypass connection is completed before

meter blade is released, thus eliminating meter blade to jaw terminal arcing The cover cannot be replaced with the lever in the

bypassed position. Bypass capacity: 320 amperes continuous.

Terminals: 3/8" - 24 cold-headed zinc-plated steel studs with nuts and captive Belleville washers to accommodate various pressure type

lugs. The flat washer supplied must be installed directly beneath the Belleville washer.

Lugs: Six lugs are required for the HQ-4S mounting device, eight for HQ7S.

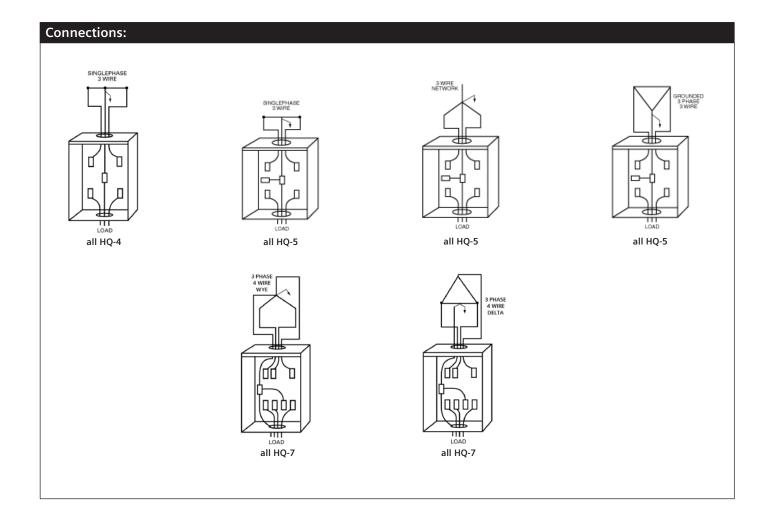
UL: All units are UL listed.

Safety Shield: Track resistant transparent polycarbonate insulating safety shield provides protection from accidental shorts and shocks.

Anti-Inversion An optional wire-type jaw insert (#H59676) can be used with HQ-4S to prevent inverted installation of Talon Class 320 single phase meters. The insert rejects normal width terminal blades, yet admits the Talon Class 320 narrower upper

right-hand blade. The insert is field-installable but cannot be removed in the field.

Hubs: Single, removable, gasketless hub, cover plate or hub opening only. Hubs and cover plate are interchangeable.

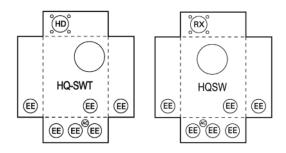


Type HQSW/T 4-5 Terminal Clamping Jaw Lever Bypass -- Offset Style

Common Features

- 320A continuous duty rated
- Offset design for easier UG wiring
- Silver-brazed connections
- 100% rated lever bypass w/clamping action
- Factory installed lugs or 3/8" stud connection
- Steel or aluminum construction
- Glass-filled polyester block construction
- Track-resistant lexan shield
- Plated copper current path



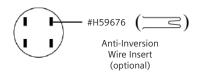


Knockouts (inches): 1/4, 1/2 2, 2-1/2, 3 HD: Ø4.281 HUB 0P RX: Ø2.750 HUB 0P



4 Terminal





Consult the factory for other available options such as, but not limited to alternate hasp material, aluminum enclosures, 5 terminal devices and special labeling.

Cover	Cont.		Terminal Connector		Dimensions (in.)				Barrel Lock	No. of	5th Jaw		Enclosure	
Style	Rating	Service	Line	Load	w	н	D	Hub Opening	KO Prov.	Term.	Kit	Catalog Number	Material	Туре
Ringless	320	OH/UG	3/8-24 Stud	3/8-24 Stud	16.0	20.0	5.0	HD Cl. Plate	N/A	4	H35815-5	44604-02 ⑨	Steel	HQ4SW
Ringless	320	OH/UG	#4-600 kcmil	#4-600 kcmil	16.0	20.0	5.0	HD Cl. Plate	N/A	4	H35815-5	44604-82 ①⑨	Steel	HQ4SW
Ringless	320	OH/UG	3/8-24 Stud	3/8-24 Stud	16.0	20.0	5.0	HD Opening	N/A	5	Installed	44605-036 89	Steel	HQ4SW
Ringless	320	UG	3/8-24 Stud	3/8-24 Stud	16.0	31.0	5.0	HD Cl. Plate	N/A	4	H35815-5	48004-02RG⑩	Steel	HQ4SW
Ringless	320	UG	#4-600 kcmil	(2) #4-350 kcmil	16.0	31.0	5.0	HD Cl. Plate	N/A	4	H35815-5	48004-82①⑩	Steel	HQ4SW
Ringless	320	UG	#4-600 kcmil	(2) #4-350 kcmil	16.0	31.0	5.0	HD Cl. Plate	N/A	5	Installed	48005-82①⑩	Steel	HQ4SW
Ringless	320	OH/UG	3/8-24 Stud	3/8-24 Stud	16.0	31.0	5.0	HD Cl. Plate	N/A	4	H35815-5	48104-02 ®	Steel	HQ4SWT
Ringless	320	OH/UG	#4-600 kcmil	(2) #4-350 kcmil	16.0	31.0	5.0	HD Cl. Plate	N/A	4	H35815-5	48104-82 ②	Steel	HQ4SWT
Ringless	320	OH/UG	#4-600 kcmil	#4-600 kcmil	16.0	31.0	5.0	3" Hub Inst.	N/A	4	H35815-5	48144-82 ①	Steel	HQ4SWT
Ringless	320	OH/UG	3/8-24 Stud	3/8-24 Stud	16.0	31.0	5.0	HD Cl. Plate	N/A	5	Installed	48105-02FL ®	Steel	HQ5SWT
Ringless	320	OH/UG	#4-600 kcmil	(2) #4-350 kcmil	16.0	31.0	5.0	HD Cl. Plate	7/8"	4	H35815-5	48104-82BP ②	Steel	HQ4SWT
Ringless	320	OH/UG	3/8-24 Stud	3/8-24 Stud	16.0	31.0	5.0	HD Cl. Plate	N/A	4	H35815-5	48104-82WI	Steel	HQ4SWT
Ringless	320	OH/UG	#6-350 kcmil	(2) #4-350 kcmil	16.0	31.0	5.0	HD Cl. Plate	N/A	4	H35815-5	48104-8201 ④⑧	Steel	HQ4SWT
Ringless	320	OH/UG	(2) #4-350 kcmil	(2) #4-350 kcmil	16.0	31.0	5.0	HD Cl. Plate	N/A	4	H35815-5	48104-8203 ⑤⑧	Steel	HQ4SWT
Ringless	320	OH/UG	(2) #4-350 kcmil	(2) #4-350 kcmil	16.0	31.0	5.0	HD Cl. Plate	N/A	4	H35815-5	48104-8263 @8	Steel	HQ4SWT
Ringless	320	OH/UG	#4-600 kcmil	#4-600 kcmil	16.0	31.0	5.0	HD Cl. Plate	7/8"	5	Installed	48105-83BU ①	Steel	HQ5SWT
Ringless	320	OH/UG	#4-600 kcmil	#4-600 kcmil	16.0	31.0	5.0	HD Cl. Plate	N/A	4	H35815-5	48104-82TS ①③	Steel	HQ4SWT
Ringless	320	OH/UG	#4-600 kcmil	(2) #4-500 kcmil	16.0	31.0	5.0	HD Cl. Plate	N/A	4	H35815-5	48104-82TX ⑦⑧	Steel	HQ4SWT

- ① 60162 lugs are also rated for (2) 2/0-250 kcmil.
- ② 60162 line lugs, 56732 load side lugs.
- 3 Anti-inversion clip, 59676D, included.
 4 58490-1 line lugs and 56732-2 load lugs, 13/32" opening on lugs.
- ⑤ 56732-2 line and load lugs (13/32" opening).
- (a) 56732 line and load lugs (13/32 opening).
 (b) 60162 line lugs and 56732M load lugs.
- ® Ground lug included.
- HQSW (446 prefix) are not UL listed for OH applications.
- 10 480XX Series UG only meter moved up in device.

Type HQSW/T 4-5 Terminal Clamping Jaw Lever Bypass -- Offset Style

General Information:

Capacity: 320 ampere continuous, 400 ampere maximum, when wired to National Electrical Code ampacity; 600 volts.

Application: Single phase, 3 wire.

Enclosures: Constructed of 14 gauge galvanized steel with polyester powder finish. All enclosures are NEMA type 3R.

Block Assembly: Glass fiber reinforced polyester plastic. High strength arc and track resistant.

Bypass: Lever-operated jaw release. Moving lever up closes bypass and unclamps meter. Meter blade to jaw terminal arcing is

eliminated. The cover cannot be replaced with lever in bypass position. Bypass capacity: 320 ampere continuous.

Terminals: 3/8" - 24 cold-headed zinc-plated steel studs with nuts and captive Belleville washers to accommodate various pressure type

lugs. Supplied with or without lugs.

Lugs: Connection lugs are available for use with these mounting devices. Recommended lugs are type #60162, which handle a single

conductor up to 600 MCM or two conductors up to 250 MCM. 6 lugs are required.

UL: Type HQ-4SWT mounting devices are listed by UL for use on loads up to 320 ampere continuous, 600 volts a.c. HQ4SW devices

are not listed.

Safety Shield: Track resistant transparent polycarbonate insulating safety shield and fiber insulating barriers provide protection from accidental

shorts and shocks.

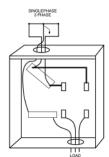
Anti-Inversion An optional wire-type jaw insert (#H59676) can be used with HQ-4S to prevent inverted installation of Talon Class 320

Insert: single phase meters. The insert rejects normal width terminal blades, yet admits the Talon Class 320 narrower upper

right-hand blade. The insert is field-installable but cannot be removed in the field.

Hubs: Single, removable, gasketless hub, cover plate or no hub. Hubs and cover plate are interchangeable.

Connections:



Type HQ-4SW, HQ-4SWT

Type HQD 4-7 Terminal Clamping Jaw Lever Bypass

Common Features

- 320A continuous duty rated
- Silver-brazed connections
- 100% rated lever bypass w/clamping action on meter
- Factory installed lugs or 1/2" stud connection
- Steel or aluminum construction
- Heavy duty glass-filled polyester block construction
- Track-resistant lexan shield
- Plated copper current path




4 Terminal





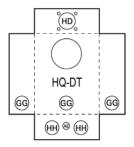
5 Terminal

7 Terminal





47707-02



Knock	Knockouts (inches):											
AE:	1/4,1/2, 3/4, 1, 1-1/4											
GG:	2-1/2, 3, 3-1/2											
HH:	2-1/2, 3, 3-1/2, 4											
HD:	Ø4.281 HUB OP											

Consult the factory for other available options such as, but not limited to alternate hasp material, aluminum enclosures and special labeling.

	Cont.		Terminal Connector		Dimensions (in.)									
Cover Style	Amp Rating	Service	Line	Load	w	н	D	Hub Opening	Barrel Lock KO Prov.	No. of Term.	5th Jaw Kit	Catalog Number	Enclosure Material	Туре
Ringless	320	OH/UG	1/2"-20 Stud	1/2"-20 Stud	14.0	28.0	6.0	HD Opening	N/A	4	H35815-2	47704-01	Steel	HQ4D
Ringless	320	OH/UG	1/2"-20 Stud	1/2"-20 Stud	14.0	28.0	6.0	HD Opening	N/A	4	H35815-2	47704-01FL	Steel	HQ4D
Ringless	320	OH/UG	1/2"-20 Stud	1/2"-20 Stud	14.0	28.0	6.0	HD Opening	7/16"	4	H35815-2	47704-01NU	Steel	HQ4D
Ringless	320	OH/UG	1/2"-20 Stud	1/2"-20 Stud	14.0	28.0	6.0	HD Cl. Plate	N/A	4	H35815-2	47704-02	Steel	HQ4D
Ringless	320	OH/UG	#4-600 kcmil	#4-600 kcmil	14.0	28.0	6.0	HD Cl. Plate	N/A	4	H35815-2	47704-82 ①	Steel	HQ4D
Ringless	320	OH/UG	#4-600 kcmil	#4-600 kcmil	14.0	28.0	6.0	2.5" Hub Inst.	N/A	4	H35815-2	47734-82 ①	Steel	HQ4D
Ringless	320	OH/UG	1/2"-20 Stud	1/2"-20 Stud	14.0	28.0	6.0	3" Hub Inst.	N/A	4	H35815-2	47744-02	Steel	HQ4D
Ringless	320	OH/UG	#4-600 kcmil	#4-600 kcmil	14.0	28.0	6.0	3" Hub Inst.	N/A	4	H35815-2	47744-82 ①	Steel	HQ4D
Ringless	320	OH/UG	1/2"-20 Stud	1/2"-20 Stud	14.0	28.0	6.0	HD Opening	N/A	5	Installed	47705-01FL ②⑤	Steel	HQ5D
Ringless	320	OH/UG	1/2"-20 Stud	1/2"-20 Stud	14.0	28.0	6.0	HD Cl. Plate	N/A	5	Installed	47705-02 ②⑤	Steel	HQ5D
Ringless	320	OH/UG	1/2"-20 Stud	1/2"-20 Stud	14.0	28.0	6.0	HD Cl. Plate	N/A	5	Installed	47705-02FL	Steel	HQ5D
Ringless	320	OH/UG	#4-600 kcmil	#4-600 kcmil	14.0	28.0	6.0	HD Opening	N/A	5	Installed	47705-81 ①②⑤	Steel	HQ5D
Ringless	320	OH/UG	#4-600 kcmil	#4-600 kcmil	14.0	28.0	6.0	HD Cl. Plate	N/A	5	Installed	47705-82 ①②⑤	Steel	HQ5D
Ringless	320	OH/UG	#4-600 kcmil	#4-600 kcmil	14.0	28.0	6.0	HD Cl. Plate	N/A	5	Installed	47705-826 ①②③	Steel	HQ5D
Ringless	320	OH/UG	#4-600 kcmil	#4-600 kcmil	14.0	28.0	6.0	3" Hub Inst.	N/A	5	Installed	47745-826 ①②③	Steel	HQ5D
Ringless	320	OH/UG	#4-600 kcmil	#4-600 kcmil	14.0	28.0	6.0	3.5" Hub Inst.	N/A	5	Installed	47755-82 ①②	Steel	HQ5D
Ringless	320	OH/UG	1/2"-20 Stud	1/2"-20 Stud	14.0	28.0	6.0	HD Opening	N/A	7	N/A	47707-01	Steel	HQ7D
Ringless	320	OH/UG	1/2"-20 Stud	1/2"-20 Stud	14.0	28.0	6.0	HD Opening	N/A	7	N/A	47707-01FL	Steel	HQ7D
Ringless	320	OH/UG	1/2"-20 Stud	1/2"-20 Stud	14.0	28.0	6.0	HD Opening	7/16"	7	N/A	47707-01NU	Steel	HQ7D
Ringless	320	OH/UG	1/2"-20 Stud	1/2"-20 Stud	14.0	28.0	6.0	HD Cl. Plate	N/A	7	N/A	47707-02 ⑤	Steel	HQ7D
Ringless	320	OH/UG	#4-600 kcmil	#4-600 kcmil	14.0	28.0	6.0	HD Cl. Plate	N/A	7	N/A	47707-82 ①	Steel	HQ7D
Ringless	320	OH/UG	1/2"-20 Stud	1/2"-20 Stud	14.0	28.0	6.0	3" Hub Inst.	N/A	7	N/A	47747-02	Steel	HQ7D
Ringless	320	OH/UG	#4-600 kcmil	#4-600 kcmil	14.0	28.0	6.0	HD Opening	N/A	7	N/A	47707-81TH	Steel	HQ7D
Ringless	320	OH/UG	#4-600 kcmil	#4-600 kcmil	14.0	28.0	6.0	HD Cl. Plate	N/A	7	N/A	47707-82TH	Steel	HQ7D
Ringless	320	OH/UG	#4-600 kcmil	#4-600 kcmil	14.0	28.0	6.0	3" Hub Inst .	N/A	7	N/A	47747-82 ①	Steel	HQ7D
Ringless	320	OH/UG	#4-600 kcmil	#4-600 kcmil	14.0	28.0	6.0	3.5" Hub Inst.	N/A	7	N/A	47757-826 ①③	Steel	HQ7D
Ringless	320	OH/UG	#4-600 kcmil	#4-600 kcmil	14.0	28.0	6.0	4" Hub Inst.	N/A	7	N/A	47767-826 ①③	Steel	HQ7D
Ringless	320	OH/UG	#4-600 kcmil	(2) #4-350 kcmil	14.0	28.0	6.0	HD Cl. Plate	N/A	7	N/A	9804-9082 ①④	Steel	HQ7D

① 60162 lugs are also rated for (2) 2/0-250 kcmil. ② 5th jaw at 6:00 position.

③ Ground lug included.④ 60162 line side lugs, 56732 load side lugs.

⑤ Can be used 3-Ph 3-W application.

Type HQD 4-7 Terminal Clamping Jaw Lever Bypass

General Information:

Insert:

Capacity: 320 ampere continuous, 400 ampere maximum, when wired to National Electrical Code ampacity: 600 volts.

Application: HQ-4D: 1 phase, 3 wire; HQ-5D: 1, or 3 phase, 3 wire grounded or ungrounded; HQ-7D: 3 phase, 4 wire wye or 4 wire delta. Enclosures: Constructed of 14 gauge galvannealed steel with polyester powder finish. Also available in 28" H x 16" W aluminum box or in

31-1/2" H x 18" W steel box upon request. When ordering specify "same as Cat. # 477xx-xx except..." All boxes have ringless

cover. All enclosures are NEMA type 3R.

Block Assembly: Glass fiber reinforced polyester plastic. High strength arc and track resistant.

Bypass: Lever-operated jaw release. Moving lever up closes bypass and unclamps meter. Meter blade to jaw terminal arcing is

eliminated. The cover cannot be replaced with lever in bypassed position. Bypass capacity: 320 ampere continuous.

Terminals: 1/2" cold-headed zinc-plated steel studs with nuts and captive Belleville washers to accommodate various pressure type lugs.

Supplied without lugs.

Lugs: Connection lugs are available for use with these mounting devices. Recommended lugs are type #60162, which handle single

conductor up to 600 MCM or two conductors up to 250 MCM.

UL: HQ-4D, HQ-5D and HQ-7D mounting devices are listed by UL for use on loads up to 320 ampere continuous, 600 volts a.c.

Safety Shield: Track resistant transparent polycarbonate insulating safety shield and fiber insulating barriers provide protection from accidental

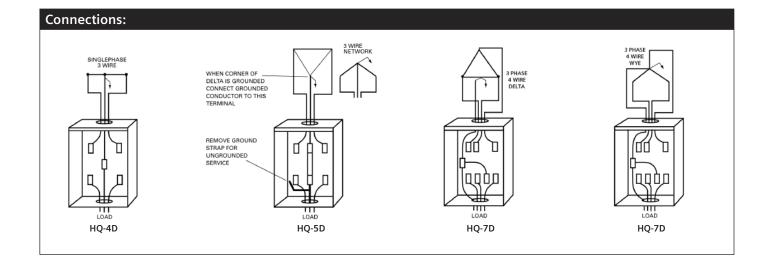
shorts and shocks

Anti-Inversion An optional wire-type jaw insert (#H59676) can be used with HQ-4S to prevent inverted installation of Talon Class 320

single phase meters. The insert rejects normal width terminal blades, yet admits the Talon Class 320 narrower upper

right-hand blade. The insert is field-installable but cannot be removed in the field.

Hubs: Single, removable, gasketless hub, cover plate or no hub. Hubs and cover plate are interchangeable.



Type HQD/F 4-7 Terminal Clamping Jaw Lever Bypass

Common Features

- Narrow enclosure design
- 320A continuous duty rated
- Silver-brazed connections
- 100% rated lever bypass w/clamping action on meter
- Factory installed lugs or stud connection
- Steel or aluminum construction
- Glass-filled polyester block construction
- Track-resistant lexan shield
- Plated copper current path



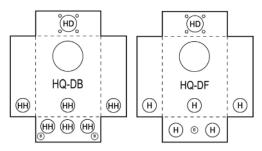








41704-01



Knock	Knockouts (inches):										
B:	1/2, 3/4										
HH:	2-1/2, 3, 3-1/2, 4										
HD:	Ø4.281 HUB 0P										

Consult the factory for other available options such as, but not limited to alternate hasp material, aluminum enclosures, alternate 5 terminal devices and special labeling.

Cont.		Terminal Connec	Dimensions (in.)				No.		Catalog Number			
Amp Rating	Service	Line	Load	w	н	D	Hub Opening	of Term.	5th Jaw Kit	Steel	Aluminum	Туре
320	OH/UG	3/8"-24 stud	3/8"-24 stud	15.8	20.0	6.0	HD Opening	5	Installed	-	41105-02FL	HQS
320	OH/UG	1/2"-20 Stud	1/2"-20 Stud	15.8	20.0	6.0	HD Opening	4	H35815-2	-	41704-01	HQDF
320	OH/UG	#4-600 kcmil	#4-600 kcmil	15.8	20.0	6.0	HD Opening	7	N/A	-	41707-8108 ①	HQDF
320	OH/UG	(2) #4-350 kcmil	(2) #4-350 kcmil	15.8	20.0	6.0	HD Cl. Plate	7	N/A	-	41707-826 ③④	HQDF
320	OH/UG	#4-600 kcmil	#4-600 kcmil	15.8	20.0	6.0	3" Hub Incl.	7	N/A	-	41747-8268 ①②	HQDF
320	OH/UG	#4-600 kcmil	#4-600 kcmil	15.8	20.0	6.0	3.5" Hub Inst.	7	N/A	-	41757-8208 ①②	HQDF
320	OH/UG	3/8"-24 stud	3/8"-24 stud	20.0	34.0	6.0	HD Opening	7	N/A	40107-02DU	-	HQS⑥
320	OH/UG	1/2"-20 Stud	1/2"-20 Stud	20.0	34.0	6.0	HD Cl. Plate	5	Installed	49005-02FL 4657	49105-02FL 4657	HQDB
320	OH/UG	1/2"-20 Stud	1/2"-20 Stud	20.0	34.0	6.0	HD Cl. Plate	7	N/A	49007-02FL ④	49107-02FL ④	HQDB

- ① 60162 lugs are also rated for (2) 2/0-250 kcmil.
- ② Lugs are included, not installed.
- 3 56732 line and load lugs.

- ④ Ground lug included.
- ⑤ 5th terminal in 6:00 position.
- Meter offset no bussing
- 7 Can be used for 3-Ph 3-W applications.

Type HQD/F 4-7 Terminal Clamping Jaw Lever Bypass

General Information:

Capacity: 320 ampere continuous, 400 ampere maximum, when wired to National Electrical Code ampacity: 600 volts.

Application: HQ-4D: 1 phase, 3 wire; HQ-5D: 1, 2, or 3 phase, 3 wire grounded or ungrounded; HQ-7D: 3 phase, 4 wire wye or 4 wire delta. Enclosures: Constructed of 14 gauge galvannealed steel with polyester powder finish. Also available in 28" H x 16" W aluminum box or in

31-1/2" H x 18" W steel box upon request. When ordering specify "same as Cat. # 477xx-xx except..." All boxes have ringless

cover. All enclosures are NEMA type 3R.

Block Assembly: Glass fiber reinforced polyester plastic. High strength arc and track resistant.

Bypass: Lever-operated jaw release. Moving lever up closes bypass and unclamps meter. Meter blade to jaw terminal arcing is

eliminated. The cover cannot be replaced with lever in bypassed position. Bypass capacity: 320 ampere continuous.

Terminals: 1/2" cold-headed zinc-plated steel studs with nuts and captive Belleville washers to accommodate various pressure type lugs.

Supplied without lugs.

Lugs: Connection lugs are available for use with these mounting devices. Recommended lugs are type #60162, which handle single

conductor up to 600 MCM or two conductors up to 250 MCM.

UL: HQ-4D, HQ-5D and HQ-7D mounting devices are listed by UL for use on loads up to 320 ampere continuous, 600 volts a.c.

Safety Shield: Track resistant transparent polycarbonate insulating safety shield and fiber insulating barriers provide protection from accidental

shorts and shocks.

Anti-Inversion A wire-type jaw insert (#59676) can be used with HQ-4D to prevent inverted installation of Type MS-E single phase meters.

Insert: The insert rejects normal width terminal blades, yet admits the MS-E's narrower upper right-hand blade. The insert is

field-installable but cannot be removed in the field.

Hubs: Single, removable, gasketless hub, cover plate or no hub. Hubs and cover plate are interchangeable.

Type HQDSW/SWD 4-7 Terminal Clamping Jaw Lever Bypass

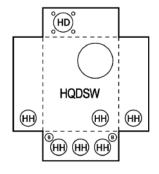
Common Features

- Large enclosure
- 320A continuous duty rated
- Offset design for easier UG wiring also OH rated
- Silver-brazed connections
- 100% rated lever bypass w/clamping action on meter
- Factory installed lugs or 3/8" stud connection
- Steel or aluminum construction
- Glass-filled polyester block construction
- Track-resistant lexan shield
- Plated copper current path
- 1/2" or 3/8" stud models available



48707-82GP

#H59676



Knockouts (inches):										
B:	1/2, 3/4									
HH:	2-1/2, 3, 3-1/2, 4									
HD:	Ø4.281 HUB 0P									





5 Terminal



7 Terminal



Anti-Inversion Wire Insert (optional)

Consult the factory for other available options such as, but not limited to alternate hasp material, aluminum enclosures, alternate 5 terminal devices and special labeling.

Carran	A		Terminal Connector		Dimer	nsions	(in.)		Danual Lask				Enclosure	
Cover Style	Amp Rating	Service	Line	Load	w	н	D	Hub Opening	Barrel Lock KO Prov.	No. of Term.	5th Jaw Kit	Catalog Number	Enclosure Material	Туре
Ringless	320	OH/UG	1/2"-20 Stud	1/2"-20 Stud	20.0	34.0	6.0	HD Opening	N/A	4	H35815-5	44704-01	Steel	HQ4DSW
Ringless	320	OH/UG	1/2"-20 Stud	1/2"-20 Stud	20.0	34.0	6.0	HD Opening	7/16"	4	H35815-5	44704-01NU	Steel	HQ4DSW
Ringless	320	OH/UG	1/2"-20 Stud	1/2"-20 Stud	20.0	34.0	6.0	HD Cl. Plate	N/A	4	H35815-5	44704-02	Steel	HQ4DSW
Ringless	320	OH/UG	#4-600 kcmil	1/2"-20 Stud	20.0	34.0	6.0	HD Cl. Plate	N/A	4	H35815-5	44704-82 ④	Steel	HQ4DSW
Ringless	320	OH/UG	3/0-800 kcmil	3/8"-24 Stud	20.0	34.0	6.0	HD Cl. Plate	7/8"	4	H35815-5	44704-82PP	Steel	HQ4DSW
Ringless	320	OH/UG	#4-600 kcmil	#4-600 kcmil	20.0	34.0	6.0	HD Cl. Plate	N/A	4	H35815-5	44704-8265 ①3⑧	Steel	HQ4DSW
Ringless	320	OH/UG	1/2"-20 Stud	1/2"-20 Stud	20.0	34.0	6.0	HD Cl. Plate	N/A	5	Installed	44705-02 ⑨	Steel	HQ5DSW
Ringless	320	OH/UG	1/2"-20 Stud	1/2"-20 Stud	20.0	34.0	6.0	HD Opening	N/A	7	N/A	44707-01	Steel	HQ7DSW
Ringless	320	OH/UG	1/2"-20 Stud	1/2"-20 Stud	20.0	34.0	6.0	HD Opening	7/16"	7	N/A	44707-01NU	Steel	HQ7DSW
Ringless	320	OH/UG	1/2"-20 Stud	1/2"-20 Stud	20.0	34.0	6.0	HD Cl. Plate	N/A	7	N/A	44707-02	Steel	HQ7DSW
Ringless	320	OH/UG	1/2"-20 Stud	1/2"-20 Stud	20.0	34.0	6.0	HD Cl. Plate	N/A	7	N/A	44707-02FL	Steel	HQ7DSW
Ringless	320	OH/UG	3/0-800 kcmil	1/2"-20 Stud	20.0	34.0	6.0	HD Cl. Plate	N/A	7	N/A	44707-02PP	Steel	HQ5SWD
Ringless	320	OH/UG	#4-600 kcmil	#4-600 kcmil	20.0	34.0	6.0	HD Cl. Plate	N/A	7	N/A	44707-826 ①⑧	Steel	HQ7DSW
Ringless	320	OH/UG	#4-600 kcmil	(2) #4-350 kcmil	20.0	34.0	6.0	HD Cl. Plate	N/A	7	N/A	44707-82TX ②	Steel	HQ7DSW
Ringless	320	OH/UG	1/2"-20 Stud	1/2"-20 Stud	20.0	34.0	6.0	3" Hub Inst.	N/A	4	H35815-5	44744-02	Steel	HQ4DSW
Ringless	320	OH/UG	1/2"-20 Stud	1/2"-20 Stud	20.0	34.0	6.0	3" Hub Inst.	N/A	7	N/A	44747-02	Steel	HQ7DSW
Ringless	320	OH/UG	1/2"-20 Stud	1/2"-20 Stud	20.0	34.0	6.0	3.5" Hub Inst.	N/A	4	H35815-5	44754-02	Steel	HQ4DSW
Ringless	320	UG	#4-600 kcmil	(2) #2-500 kcmil	20.0	34.0	6.0	HD Cl. Plate	N/A	4	H35815-5	47404-82 3568	Steel	HQ4SWD
Ringless	320	OH/UG	3/8"-24 Stud	3/8"-24 Stud	20.0	34.0	6.0	HD Cl. Plate	7/8"	4	H35815-5	48704-02	Steel	HQ4SWD
Ringless	320	OH/UG	#4-600 kcmil	#4-600 kcmil	20.0	34.0	6.0	HD Cl. Plate	7/8"	4	H35815-5	48704-82GP 138	Steel	HQ4SWD
Ringless	320	OH/UG	#4-600 kcmil	(2) #2-500 kcmil	20.0	34.0	6.0	HD Cl. Plate	N/A	4	H35815-5	48704-82GU 358	Steel	HQ4SWD
Ringless	320	OH/UG	3/8"-24 Stud	3/8"-24 Stud	20.0	34.0	6.0	HD Cl. Plate	7/8"	5	Installed	48705-02FE	Steel	HQ5SWD
Ringless	320	OH/UG	3/8"-24 Stud	3/8"-24 Stud	20.0	34.0	6.0	HD Cl. Plate	N/A	5	Installed	48705-08	Steel	HQ5SWD
Ringless	320	OH/UG	3/8"-24 Stud	3/8"-24 Stud	20.0	34.0	6.0	HD Cl. Plate	7/8"	7	N/A	48707-02	Steel	HQ7SWD
Ringless	320	OH/UG	3/8"-24 Stud	3/8"-24 Stud	20.0	34.0	6.0	HD Cl. Plate	7/16"	7	N/A	48707-029	Steel	HQ7SWD
Ringless	320	OH/UG	3/8"-24 Stud	3/8"-24 Stud	20.0	34.0	6.0	HD Cl. Plate	N/A	7	N/A	48707-02FE	Steel	HQ7SWD
Ringless	320	OH/UG	(2)#4-350kcmil	(2)#6-250kcmil	20.0	34.0	6.0	HD Cl. Plate	N/A	7	N/A	48707-82	Steel	HQ7SWD

OH/UG (1) 60162 lugs are also rated for (2) 2/0-250 kcmil.

OH/UG

OH/UG

OH/UG

OH/UG

#4-600 kcmil

3/8"-24 Stud

3/8"-24 Stud

3/8"-24 Stud

#4-600 kcmil

3/8"-24 Stud

3/8"-24 Stud

3/8"-24 Stud

(2)#4-350 kcmil (2)#4-350 kcmil

- ② 60162 line lugs, 56732-1 load side lugs.
- 3 Anti-inversion clip, 59676D, included.
- 4 56476 line lugs, 60162 line neutral lug.

34.0 6.0

34.0 6.0

34.0 6.0

34.0 6.0 HD Cl. Plate

34.0 6.0 HD Cl. Plate

HD Cl. Plate

HD Cl. Plate

HD Cl. Plate

7/8

7/16"

7/16"

N/A

7/8"

- ⑤ 60162 line lugs, 56490 load lugs.
- (6) UG only interior moved up.

20.0

20.0

20.0

20.0

20.0

7) Offset design - no bussing. HQS block.

Installed

N/A

N/A

N/A

48707-82GP (1)(3)(8)

9804-9146 ⑦

9804-9147 (7)

47407-02

H35815-5 **48704-82**

Steel

Steel

Steel

Steel

Steel

HQ7SWD

HQ5SD

HQ7SD

HQ7SWD

HQ4SWD

® Ground lug included.

5

7

Ringless

Ringless

Ringless

Ringless Ringless 320

320

320

320

320

Type HQDSW/SWD 4-7 Terminal Clamping Jaw Lever Bypass

General Information:

Capacity: 320 ampere continuous, 400 ampere maximum, when wired to National Electrical Code ampacity; 600 volts.

Application: HQ-4D/SW: 1 phase, 3 wire; HQ-5D/SW: 1, 2 or 3 phase, 3 wire grounded or ungrounded: HQ-7D/SW: 3 phase, 4 wire wye or delta.

Enclosures: Constructed of 14 gauge galvannealed steel with polyester powder finish. All boxes have a ringless cover.

All enclosures are NEMA type 3R.

Bypass: Lever-operated jaw release. Moving lever up closes bypass and unclamps meter blades. Meter blade to jaw terminal arcing is

eliminated. The cover cannot be replaced with lever in bypassed position. Bypass capacity: 320 ampere continuous.

Terminals: 3/8" or 1/2" cold-headed zinc-plated steel studs with nuts and captive Belleville washers to accommodate various pressure type

lugs. Supplied without lugs unless otherwise indicated.

Connection lugs are available for use with these mounting devices. Lugs:

UL: HQ-4D/SW, HQ-5D/SW and HQ-7D/SW mounting devices are listed by UL for use on underground feed services with loads up to

320 amps continuous, 600 volts a.c. Units supplied with hubs are not UL labeled..

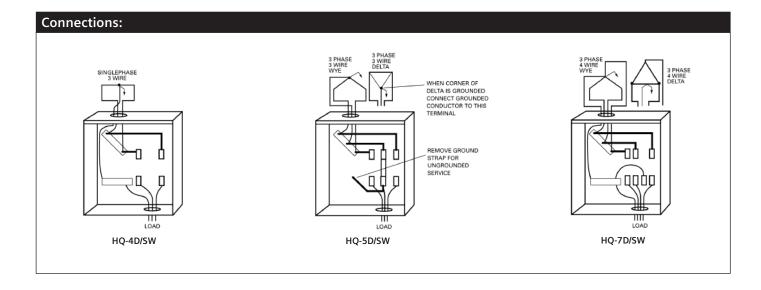
Safety Shield: Track resistant transparent polycarbonate insulating safety shield and insulating barriers provides protection from accidental

shorts and shocks.

Anti-Inversion An optional wire-type jaw insert (#H59676) can be used with HQ-4S to prevent inverted installation of Talon Class 320 Insert:

single phase meters. The insert rejects normal width terminal blades, yet admits the Talon Class 320 narrower upper

right-hand blade. The insert is field-installable but cannot be removed in the field.



Type K4 400/480A Bolt-In Meter Mounting Equipment

Common Features

- 400A and 480A continuous duty models available
- Heavy duty construction using 1/2" plated bolts
- Rake-type bypass available
- Factory installed lugs or 1/2" stud connection
- Steel or aluminum construction
- Polycarbonate safety shield available
- Non-UL listed units (due to wire bend)
- Plated copper current path



9809-8507

Consult the factory for other available options such as, but not limited to alternate hasp material, aluminum enclosures and special labeling.

Cont.		Terminal Connec	tor		Dimer	nsions (i	in.)					
Amp Rating	Service	Line	Load	Neutral	w	н	D	Hub Opening	Catalog Number	Enclosure Material	Bypass	Туре
400	OH/UG	(2) #4-500 kcmil (56427-M)	(2) #4-500 kcmil (56425-M)	(2) #4-500 kcmil (56490)	13.8	26.0	6.0	3" Hub Inst.	9809-8239 ①②	Steel	H56495	K4 - non UL
400	OH/UG	(2) #6-350 kcmil (56425)	(2) #6-350 kcmil (56425)	(4) #6-350 kcmil (56426)	13.8	26.0	6.0	HD Cl. Plate	9809-8244 ①	Steel	H56495	K4 - non UL
400	OH/UG	(2) #6-350 kcmil (56427)	(2) #6-350 kcmil (56425)	(4) #6-350 kcmil (56426)	13.8	26.0	6.0	3" Hub Inst.	9809-8205 ①	Steel	H56495	K4 - non UL
400	OH/UG	(2) #6-350 kcmil (56427)	(2) #6-350 kcmil (56425)	(4) #6-350 kcmil (56426)	13.8	26.0	6.0	3" Hub Inst.	9809-8214 ①④	Steel	H56495	K4 - non UL
400	UG	(2) #6-350 kcmil (56427)	(2) #6-350 kcmil (56425)	(4) #6-350 kcmil (56426)	13.8	26.0	6.0	Blank Top	9809-8200 ①	Steel	H56495	K4 - non UL
400	OH/UG	(2) #6-350 kcmil (56427)	(2) #6-350 kcmil (56425)	(4) #6-350 kcmil (56426)	13.8	26.0	6.0	HD Cl. Plate	9809-8203 ①	Steel	H56495	K4 - non UL
400	OH/UG	(2) #6-350 kcmil (56427)	(2) #6-350 kcmil (56425)	(4) #6-350 kcmil (56426)	13.8	26.0	6.0	HD Cl. Plate	9809-8212 ①⑤	Steel	H56495	K4 - non UL
400	OH/UG	(2) #6-350 kcmil (56427)	(2) #6-350 kcmil (56425)	(4) #6-350 kcmil (56426)	13.8	26.0	6.0	HD Cl. Plate	9809-8461 ①	Steel	H56495	K4 - non UL
400	OH/UG	1/2"-20 Stud	1/2"-20 Stud	1/2"-20 Stud	13.8	26.0	6.0	(2) 2" Hubs Inst.	9809-8436	Steel	H56495	K4 - non UL
400	OH/UG	1/2"-20 Stud	1/2"-20 Stud	1/2"-20 Stud	13.8	26.0	6.0	3" Hub Inst.	9809-8417	Steel	H56495	K4 - non UL
400	OH/UG	1/2"-20 Stud	1/2"-20 Stud	1/2"-20 Stud	13.8	26.0	6.0	3.5" Hub Inst.	9809-8455 ⑨	Steel	H56495	K4 - non UL
400	UG	1/2"-20 Stud	1/2"-20 Stud	1/2"-20 Stud	13.8	26.0	6.0	Blank Top	9809-8414	Steel	H56495	K4 - non UL
400	OH/UG	1/2"-20 Stud	1/2"-20 Stud	1/2"-20 Stud	13.8	26.0	6.0	HD Cl. Plate	9809-8416	Steel	H56495	K4 - non UL
400	OH/UG	1/2"-20 Stud	1/2"-20 Stud	1/2"-20 Stud	13.8	26.0	6.0	HD Cl. Plate	9809-8438	Steel	H56495	K4 - non UL
400	OH/UG	1/2"-20 Stud	1/2"-20 Stud	1/2"-20 Stud	13.8	26.0	6.0	HD Cl. Plate	9809-8459 ®	Steel	H56495	K4 - non UL
400	OH/UG	1/2"-20 Stud	1/2"-20 Stud	1/2"-20 Stud	13.8	26.0	6.0	HD Cl. Plate	9809-8507 6⑦	Steel	H56495	K4 - non UL
400	OH/UG	1/2"-20 Stud	1/2"-20 Stud	1/2"-20 Stud	13.8	26.0	6.0	HD Opening	9809-8236 ①③	Steel	H56495	K4 - non UL
400	OH/UG	3/0-800 kcmil	3/0-800 kcmil	3/0-800 kcmil	13.8	26.0	6.0	3" Hub Inst.	9809-8206 ①	Steel	H56495	K4 - non UL
400	UG	3/0-800 kcmil (56733)	3/0-800 kcmil (56477)	3/0-800 kcmil (56476)	13.8	26.0	6.0	Blank Top	9809-8449 ①	Steel	H56495	K4 - non UL
400	UG	3/0-800 kcmil (56733)	(2) #6-350 kcmil (56425)	(4) #6-350 kcmil (56426)	13.8	26.0	6.0	Blank Top	9809-8460 ①	Steel	H56495	K4 - non UL
400	OH/UG	3/0-800 kcmil (56733)	3/0-800 kcmil (56477)	3/0-800 kcmil (56476)	13.8	26.0	6.0	HD Cl. Plate	9809-8204 ①	Steel	H56495	K4 - non UL
400	OH/UG	3/0-800 kcmil (56733)	3/0-800 kcmil (56477)	3/0-800 kcmil (56476)	13.8	26.0	6.0	HD Cl. Plate	9809-8213 ①⑤	Steel	H56495	K4 - non UL
400	OH/UG	3/0-800 kcmil (56733)	(2) #6-350 kcmil (56425)	(4) #6-350 kcmil (56426)	13.8	26.0	6.0	HD Opening	9809-8462 ①④	Steel	H56495	K4 - non UL

- ① Ground lug included.
- ② Closure plate included.③ Device has neutral bar in place of stud.

- ④ Special K.O. config. Back K.O. 2, 2, 5, 3. ⑤ Special K.O. config. Back K.O. 2, 5, 3, 3, 5. ⑥ Special K.O. config. No K.O.s on side or back.
- ① Lug extender installed line side.
- (a) Cover includes hazardous voltage label.(b) "Residential Use" ink stamp.

Type K4 400/480A Bolt-In Meter Mounting Equipment

General Information:

Capacity: 400 amperes continuous - 300 volts a.c.

Application: For use with 3 wire single phase self-contained Type MS-K watt/hour meters.

Enclosures: Constructed of 14 gauge galvannealed steel suitable for indoor or outdoor installations. All enclosures are NEMA type 3R.

Bypass: Separate manual type #H56495.

Terminals: 1/2" - 20 steel studs with nuts and captive Belleville washers to accommodate various pressure-type lugs for conductors from

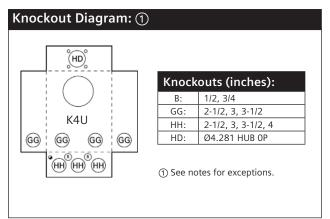
#6 to 800 KCMIL.

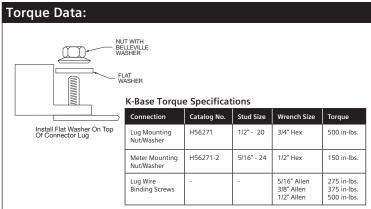
Blocks: Glass fiber reinforced polyester plastic. High strength arc and track resistant.

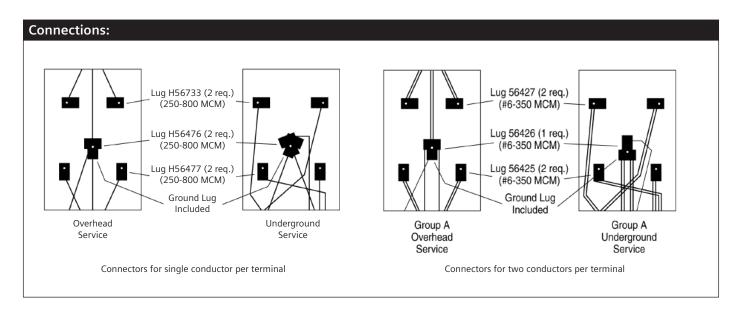
Meter Two position stud type. One set of studs provides out-of-service storage. The in-service studs are positioned so the meter

Mounting: Cannot be installed upside-down.

UL: Devices on this schedule are not UL listed due to wire bend requirements.







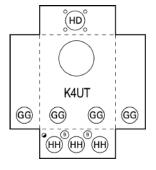
Type K4UT 400/480A Bolt-In Meter Mounting Equipment

Common Features

- 400A and 480A continuous duty models
- Heavy duty construction using 1/2" plated bolts
- Rake-type bypass available
- Factory installed lugs or 1/2" stud connection
- Steel or aluminum construction
- Polycarbonate safety shield available
- UL listed for top and bottom feed
- Plated copper current path



9810-8507



Knockouts (inches):												
① :	1/4											
B:	1/2, 3/4											
GG:	2-1/2, 3, 3-1/2											
HH:	2-1/2, 3, 3-1/2, 4											
HD:	Ø4.281 HUB OP											

Consult the factory for other available options such as, but not limited to alternate hasp material, aluminum enclosures and special labeling.

Cont.		Terminal Connec	tor		Dimen	sions (ir	1.)					
Amp Rating	Service	Line	Load	Neutral	w	н	D	Hub Opening	Catalog Number	Enclosure Material	Bypass ⑦	Туре
400	OH/UG	(2) #6-350 kcmil	(2) #6-350 kcmil	(4) #6-350 kcmil	17.8	36.0	6.0	HD Cl. Plate	9810-8502 ④	Steel	H56495	K4UT
		(56427)	(56425)	(56426)								
400	OH/UG	1/2"-20 Stud	1/2"-20 Stud	1/2"-20 Stud	17.8	36.0	6.0	HD Cl. Plate	9810-8507 ④	Steel	H56495	K4UT
400	OH/UG	1/2"-20 Stud	1/2"-20 Stud	1/2"-20 Stud	17.8	36.0	6.0	HD Cl. Plate	9810-8521 ⑤⑥	Steel	H56495	K4UT
400	OH/UG	1/2"-20 Stud	1/2"-20 Stud	(2) 1/2"-20 Stud	17.8	36.0	6.0	HD Cl. Plate	9810-8523 ②④	Steel	H56495	K4UT
400	OH/UG	1/2"-20 Stud	1/2"-20 Stud	1/2"-20 Stud	17.8	36.0	6.0	HD Cl. Plate	9810-8526 ①⑤	Steel	H56495	K4UT
400	OH/UG	(2) #2-500 kcmil	(2) #2-500 kcmil	(2) #2-500 kcmil	17.8	36.0	6.0	HD Cl. Plate	9810-8527 245	Steel	H56495	K4UT
		(56427-M)	(56425-M)	(56490)								
400	OH/UG	1/2"-20 Stud	1/2"-20 Stud	(2) 1/2"-20 Stud	17.8	36.0	6.0	HD Cl. Plate	9810-8528 ①②③	Steel	H56495	K4UT
400	OH/UG	(2) #2-500 kcmil	(2) #2-500 kcmil	(2) #2-500 kcmil	17.8	36.0	6.0	HD Cl. Plate	9810-8542 ②④	Ptd.	H56495	K4UT
		(56427-M)	(56425-M)	(56490)						Aluminum		
400	OH/UG	1/2"-20 Stud	1/2"-20 Stud	1/2"-20 Stud	17.8	36.0	6.0	3.5" Hub Inst.	9810-8545	Steel	H56495	K4UT
400	OH/UG	3/0-800 kcmil	3/0-800 kcmil	3/0-800 kcmil	17.8	36.0	6.0	HD Cl. Plate	N9810-8517	Steel	H56495	K4UT
		(56733)	(56477)	(56476)								
480	OH/UG	(2) #2-500 kcmil	(2) #2-500 kcmil	(2) #2-500 kcmil	17.8	36.0	6.0	(2) HD Cl. Plates	9810-9502 ④	Steel	H56495	K4UT
		(56427-M)	(56425-M)	(56490)								
480	OH/UG	1/2"-20 Stud	1/2"-20 Stud	1/2"-20 Stud	17.8	36.0	6.0	(2) HD Cl. Plates	9810-9507 ④	Steel	H56495	K4UT
480	OH/UG	(2) #2-500 kcmil	(2) #2-500 kcmil	(2) #2-500 kcmil	17.8	36.0	6.0	(2) HD Cl. Plates	9810-9542 ②④	Ptd.	H56495	K4UT
		(56427-M)	(56425-M)	(56490)						Aluminum		
480	OH/UG	(2) #2-500 kcmil	(2) #2-500 kcmil	(4) #6-350 kcmil	17.8	36.0	6.0	(2) HD Cl. Plates	9810-9546 ④	Steel	H56495	K4UT
480	OH/UG	(3) #6-250 kcmil	(3) #6-250 kcmil	(4) #6-350 kcmil	17.8	36.0	6.0	(2) HD Cl. Plates	9810-9549	Ptd.	H56495	K4UT
700	OH/OG	(67753-1)	(67753-1)	(56426)	17.0	30.0	0.0	(2) TID CI. Flates	9010-93-9	Aluminum	1130493	IN-UI

- 2 ground lugs included.
 Device has neutral bar with (2) studs.
 Lug extender (59299) installed on line side.
 Ground lug included.

- (§) Safety shield installed. (§) Includes 7/8" barrel lock K.O. and bracket
- Bypass not included.

Type K4UT 400/480A Bolt-In Meter Mounting Equipment

General Information:

Capacity: 400 or 480 ampere continuous, 300 volts a.c.

Application: For use with 3 wire single phase.

Enclosures: Constructed of 14 gauge G90 steel suitable for indoor or outdoor installation. All enclosures are NEMA type 3R.

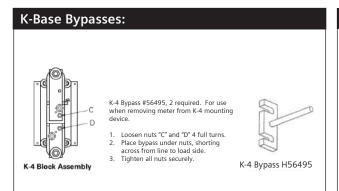
Bypass: Separate manual type #H56495.


Blocks: Glass fiber reinforced polyester plastic. High strength, arc and track resistant.

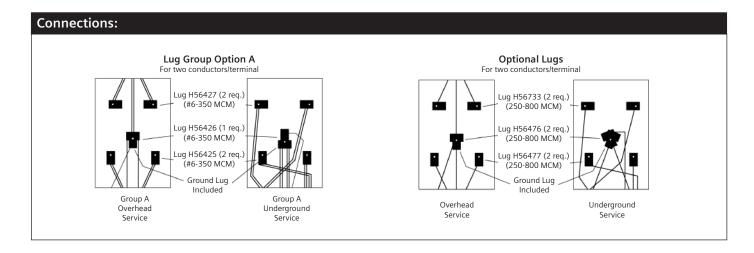
Terminals: 1/2" cold headed cadmium plated steel studs with nuts and captive Belleville washers to accommodate various pressure type

lugs for conductors from #6 to 800 KCMIL.

Hubs: No hub. 3", 3-1/2", 4" removable type. UL: Type K-4UT devices are UL listed.







Type K7 400/600A Bolt-In Meter Mounting Equipment

Common Features

- 400A and 480A continuous duty models
- Heavy duty construction using 1/2" plated bolts
- Rake-type bypass and rotary available
- Factory installed lugs or 1/2" stud connection
- Steel or aluminum construction
- Polycarbonate safety shield available
- Non-UL and UL listed units
- Plated copper current path



Consult the factory for other available options such as, but not limited to alternate hasp material, aluminum enclosures and special labeling.

Cont.			Terminal	Connector									
Amp		Pha	ase	Neu	ıtral	Dime	nsions	(in.)	Hub		Enclosure		
Rating	Service	Line	Load	Line	Load	W	Н	D	Opening	Catalog Number	Material	Bypass	Туре
400	OH/UG	(2)#6-350 kcmil (58853)	(2) #4-350 kcmil (56732)	(2) #4-350 kcmil (56732)	(2) #4-350 kcmil (56732)	20.3	34.0	6.1	HD Cl. Plate	9817-8005 ①	Steel	H58888 or H69623	K7
400	OH/UG	(2)#6-350 kcmil (58853)	(2) #4-350 kcmil (56732)	(2) #4-350 kcmil (56732)	(2) #4-350 kcmil (56732)	20.3	34.0	6.1	HD Cl. Plate	9817-8012	Steel	H58888 or H69623	K7
400	OH/UG	(2)#6-350 kcmil (58853)	(2) #4-350 kcmil (56732)	(2) #4-350 kcmil (56732)	(2) #4-350 kcmil (56732)	20.3	34.0	6.1	HD Cl. Plate	9817-8013 ①	Steel	H58888 or H69623	K7
400	OH/UG	1/2"-20 Stud	1/2"-20 Stud	1/2"-20 Stud	1/2"-20 Stud	20.3	34.0	6.1	HD Cl. Plate	9817-8029	Steel	H58888 or H69623	K7
400	OH/UG	1/2"-20 Stud	1/2"-20 Stud	1/2"-20 Stud	1/2"-20 Stud	20.3	34.0	6.1	3.5" Hub Inst.	9817-8043 ③④	Steel	H58888 or H69623	K7
400	OH/UG	3/0-800 kcmil (58852)	(2) #4-350 kcmil (56732)	3/0-800 kcmil (56476)	(2) #4-350 kcmil (56732)	20.3	34.0	6.1	HD Cl. Plate	9817-8052	Steel	H58888 or H69623	K7
400	OH/UG	1/2"-20 Stud (56732)	(2) #4-350 kcmil (56476)	3/0-800 kcmil (56476)	3/0-800 kcmil	20.3	34.0	6.1	HD Cl. Plate	9817-8053 ①	Steel	H58888 or H69623	K7
400	OH/UG	1/2"-20 Stud	1/2"-20 Stud	1/2"-20 Stud	1/2"-20 Stud	20.3	34.0	6.1	HD Cl. Plate	9817-8069 ①	Steel	H58888 or H69623	K7
400	OH/UG	(2)#6-350 kcmil (58853)	(2) #4-350 kcmil (56732)	(2) #4-350 kcmil (56732)	(2) #4-350 kcmil (56732)	20.3	34.0	6.1	HD Cl. Plate	9817-8113 ①⑥	Steel	H58888 or 69623	K5
400	OH/UG	3/0-800 kcmil (58852)	3/0-800 kcmil (56476)	3/0-800 kcmil (56476)	3/0-800 kcmil (56476)	20.3	34.0	6.1	HD Cl. Plate	N9817-8015 ①	Steel	H58888 or 69623	K7
400	OH/UG	3/0-800 kcmil (56476)	3/0-800 kcmil (56476)	3/0-800 kcmil (56476)	3/0-800 kcmil (56476)	20.3	34.0	6.1	3" Hub Inst.	N9817-8023 ①③	Steel	58888 or 69623	K7
400	OH/UG	(2) #4-350 kcmil (56732)	(2) #4-350 kcmil (56732)	(2) #4-350 kcmil (56732)	(2) #4-350 kcmil (56732)	20.3	34.0	6.1	4" Hub Inst.	N9817-8025 ①③	Steel	58888 or 69623	K7
400	OH/UG	3/0-800 kcmil (56476)	3/0-800 kcmil (56476)	3/0-800 kcmil (56476)	3/0-800 kcmil (56476)	20.3	34.0	6.1	4" Hub Inst.	N9817-8027 ①③	Steel	58888 or 69623	K7
400	UG	1/2"-20 Stud	1/2"-20 Stud	1/2"-20 Stud	1/2"-20 Stud	20.3	34.0	6.1	HD Cl. Plate	9817-8031	Steel	58888 or 69623	K7
400	UG	1/2"-20 Stud	1/2"-20 Stud	1/2"-20 Stud	1/2"-20 Stud	20.3	34.0	6.1	HD Cl. Plate	9817-8041 ①⑤	Steel	58888 or 69623	K7
400	UG	1/2"-20 Stud	1/2"-20 Stud	1/2"-20 Stud	1/2"-20 Stud	20.3	34.0	6.1	HD Cl. Plate	9817-8045 ①⑤	Steel	58888 or 69623	K7
400	UG	1/2"-20 Stud	1/2"-20 Stud	1/2"-20 Stud	1/2"-20 Stud	20.3	34.0	6.1	HD Cl. Plate	9817-8061 ①⑦	Steel	58888 or 69623	K7
400	UG	1/2"-20 Stud	1/2"-20 Stud	1/2"-20 Stud	1/2"-20 Stud	20.3	34.0	6.1	HD Cl. Plate	9817-8062 ①⑦	Alum	58888 or 69623	K7

- Ground lug included.
 Closure plate included.
- ③ Special K.O. config.: 1 K.O. on bottom 2.5" 4".
- (4) "Residential Use" ink stamp.
- (5) Installed jumper for center phase for UG use.
- (6) 3 phase, 3 wire or 1 phase 3 wire applications only.
- ① Unit is UL listed for UG use only.
- ® Bypass not included.

Type K7 400/600A Bolt-In Meter Mounting Equipment

General Information:

Capacity: 400 amperes continuous at 600 volts a.c.

Application: For use with self-contained Type MT-K watt/hour meters on 3 phase, 4 wire wye and 4 wire delta services.

Enclosures: Constructed of 14 gauge galvanized steel suitable for indoor or outdoor installations. Ringless cover. Aluminum enclosure

available. Consult factory. All enclosures are NEMA type 3R.

Bypass: Separate manual type (H58888). Three required, 400 ampere bypass capacity. Blocks: Glass fiber reinforced polyester plastic. High strength, arc and track resistant.

Terminals: 1/2" - 20 plated steel studs with nuts and captive Belleville washers to accommodate various pressure type lugs for conductors

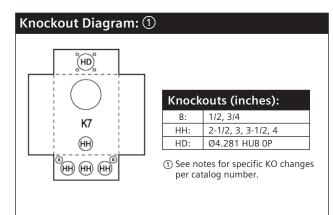
from #6 to 800 KCM Cu or Al. Use 3/4" insulated wrench to fasten connectors to block (#55598).

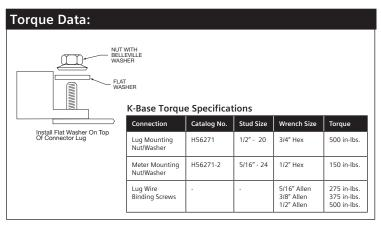
Meter Mounting: The meter is mounted on six studs using 5/16" - 24 studs with nuts with captive Belleville washers. The three upper studs are

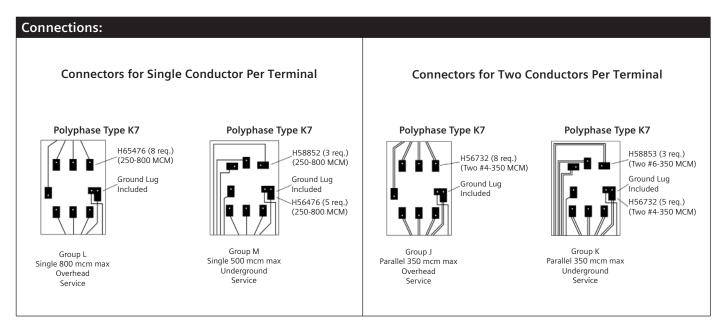
positioned so that the meter cannot be installed upside down. Use 1/2" insulated wrench (#55585). Another set of studs provides out-of-service storage. With the meter in this position the slide plate in the box cover can be reversed so the cover can

be reinstalled with the words "out of service" showing.

UL: Type K-7 and K-7T are UL listed.







Type K7T/K7SW 400/480A Bolt-In Meter Mounting Equipment

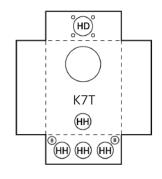
Common Features

- 400A and 480A continuous duty models available
- Heavy duty construction using 1/2" plated bolts
- Rake-type and rotary bypass available
- Factory installed lugs or 1/2" stud connection
- Steel or aluminum construction
- Polycarbonate safety shield available
- All units are UL listed
- Plated copper current path

Consult the factory for other available options such as, but not limited to alternate hasp material, aluminum enclosures and special labeling. Note: All K7T and K7SW are U.L. listed for OH and UG use. Installed lugs are intended for dedicated OH or UG applications. Please ensure lug listing complies with application requirements. Remove lugs if necessary to obtain proper configuration for needed application.







Knock	Knockouts (inches):											
B:	1/2, 3/4											
HH:	2-1/2, 3, 3-1/2, 4											
HD.	Ø4 291 ∐∐D ∩D											

Cont.	Terminal Connectors - See Note Below												
Amp		Pha	ase	Neu	ıtral	Dime	nsions	s (in.)			Enclosure		
Rating	Service	Line	Load	Line	Load	w	Н	D	Hub Opening	Catalog Number	Material	Bypass ⑥	Туре
480	OH/UG	1/2"-20 Stud	1/2"-20 Stud	1/2"-20 Stud	1/2"-20 Stud	20.3	43.1	6.1	(2) HD Cl. Pl.	9817-9404 ①⑤	Steel	Not Incl.	K5T
480	OH/UG	(2) #4-500 kcmil	(2) #4-500 kcmil	(2) #4-500 kcmil	(2) #4-500 kcmil	20.3	43.1	6.1	(2) HD Cl. Pl.	9817-9405 ①⑤	Steel	Not Incl.	K5T
480	OH/UG	(2) #4-500 kcmil	(2) #4-500 kcmil	(2) #4-500 kcmil	(2) #4-500 kcmil	20.3	43.1	6.1	(2) HD Cl. Pl.	9817-9406 ①⑤	Steel	Not Incl.	K5T
480	OH/UG	1/2"-20 Stud	1/2"-20 Stud	1/2"-20 Stud	1/2"-20 Stud	26.1	37.7	6.1	(2) HD Prov.	9817-9801 ①②	Steel	Not Incl	K7SW
480	OH/UG	1/2"-20 Stud	1/2"-20 Stud	1/2"-20 Stud	1/2"-20 Stud	26.1	37.7	6.1	(2) HD Cl. Pl.	9817-9802 123	Steel	Not Incl.	K7SW
480	OH/UG	1/2"-20 Stud	1/2"-20 Stud	1/2"-20 Stud	1/2"-20 Stud	26.1	37.7	6.1	(2) HD Cl. Pl.	9817-9803 ①	Steel	69623	K7SW
480	OH/UG	1/2"-20 Stud	1/2"-20 Stud	1/2"-20 Stud	1/2"-20 Stud	26.1	37.7	6.1	(2) HD Cl. Pl.	9817-9804 ①②	Steel	Not Incl.	K7SW
400	OH/UG	(2) #4-350 kcmil	(2) #4-350 kcmil	(2) #4-350 kcmil	(2) #4-350 kcmil	20.3	43.1	6.1	HD Opening	9817-8501 ①	Steel	Not Incl.	K7T
400	OH/UG	(2) #4-350 kcmil	(2) #4-350 kcmil	(2) #4-350 kcmil	(2) #4-350 kcmil	20.3	43.1	6.1	3" Hub Inst.	9817-8503 ①	Steel	Not Incl.	K7T
400	OH/UG	(2)#6-350 kcmil	(2) #4-350 kcmil	(2) #4-350 kcmil	(2) #4-350 kcmil	20.3	43.1	6.1	HD Cl. Plate	9817-8507 ①	Steel	Not Incl.	K7T
400	OH/UG	1/2"-20 Stud	1/2"-20 Stud	1/2"-20 Stud	1/2"-20 Stud	20.3	43.1	6.1	HD Opening	9817-8511 ①	Steel	Not Incl.	K7T
400	OH/UG	1/2"-20 Stud	1/2"-20 Stud	1/2"-20 Stud	1/2"-20 Stud	20.3	43.1	6.1	HD Cl. Plate	9817-8512 ①	Steel	Not Incl.	K7T
400	OH/UG	1/2"-20 Stud	1/2"-20 Stud	1/2"-20 Stud	1/2"-20 Stud	20.3	43.1	6.1	HD Cl. Plate	9817-8526 ②③	Steel	Not Incl.	K7T
400	OH/UG	1/2"-20 Stud	1/2"-20 Stud	1/2"-20 Stud	1/2"-20 Stud	20.3	43.1	6.1	HD Cl. Plate	9817-8528 ①	Steel	Not Incl.	K7T
400	OH/UG	1/2"-20 Stud	1/2"-20 Stud	1/2"-20 Stud	1/2"-20 Stud	20.3	43.1	6.1	HD Cl. Plate	9817-8529 ①	Alum.	Not Incl.	K7T
400	OH/UG	1/2"-20 Stud	1/2"-20 Stud	1/2"-20 Stud	1/2"-20 Stud	20.3	43.1	6.1	HD Cl. Plate	9817-8532 ①②	Steel	Not Incl.	K7T
400	OH/UG	1/2"-20 Stud	1/2"-20 Stud	1/2"-20 Stud	1/2"-20 Stud	20.3	43.1	6.1	HD Cl. Plate	9817-8534 ①③	Steel	Not Incl.	K7T
480	OH/UG	1/2"-20 Stud	1/2"-20 Stud	1/2"-20 Stud	1/2"-20 Stud	20.3	43.1	6.1	(2) HD Cl. Pl.	9817-9504 ①	Steel	Not Incl.	K7T
480	OH/UG	(2) #4-500 kcmil	(2) #4-500 kcmil	(2) #4-500 kcmil	(2) #4-500 kcmil	20.3	43.1	6.1	(2) HD Cl. Pl.	9817-9505 ①	Steel	Not Incl.	K7T
480	OH/UG	(2) #4-500 kcmil	(2) #4-500 kcmil	(2) #4-500 kcmil	(2) #4-500 kcmil	20.3	43.1	6.1	(2) HD Cl. Pl.	9817-9506 ①	Steel	Not Incl.	K7T
480	OH/UG	(2) #4-500 kcmil	(2) #4-500 kcmil	(2) #4-500 kcmil	(2) #4-500 kcmil	20.3	43.1	6.1	(2) 3.5" Hubs Inst.	9817-9510 ①	Steel	Not Incl.	K7T
480	OH/UG	(2) #4-500 kcmil	(2) #4-500 kcmil	(2) #4-500 kcmil	(2) #4-500 kcmil	20.3	43.1	6.1	(2) 4" Hubs Inst.	9817-9512 ①	Steel	Not Incl.	K7T
480	OH/UG	1/2"-20 Stud	1/2"-20 Stud	1/2"-20 Stud	1/2"-20 Stud	20.3	43.1	6.1	(2) HD Cl. Pl.	9817-9526 ①	Steel	Not Incl.	K7T
480	OH/UG	1/2"-20 Stud	1/2"-20 Stud	1/2"-20 Stud	1/2"-20 Stud	20.3	43.1	6.1	(2) HD Cl. Pl.	9817-9527 ①	Alum.	Not Incl.	K7T
480	OH/UG	1/2"-20 Stud	1/2"-20 Stud	1/2"-20 Stud	1/2"-20 Stud	20.3	43.1	6.1	(2) HD Cl. Pl.	9817-9562 ①②	Steel	Not Incl.	K7T
480	OH/UG	1/2"-20 Stud	1/2"-20 Stud	1/2"-20 Stud	1/2"-20 Stud	20.3	43.1	6.1	(2) HD Prov.	9817-9564 123	Steel	Not Incl.	K7T
480	OH/UG	(2) #4-500 kcmil	(2) #4-500 kcmil	(2) #4-500 kcmil	(2) #4-500 kcmil	20.3	43.1	6.1	(2) HD Cl. Pl.	9817-9565 ①	Ptd.Al	Not Incl.	K7T
480	OH/UG	(2) #4-500 kcmil	(2) #4-500 kcmil	(2) #4-500 kcmil	(2) #4-500 kcmil	20.3	43.1	6.1	(2) HD Cl. Pl.	9817-9566 ①②	Steel	Not Incl.	K7T
480	OH/UG	1/2"-20 Stud	1/2"-20 Stud	1/2"-20 Stud	1/2"-20 Stud	20.3	43.1	6.1	(2) HD Cl. Pl.	9817-9569 ①	Steel	69623	K7T
480	OH/UG	(2) #4-500 kcmil	(2) #4-500 kcmil	(2) #4-500 kcmil	(2) #4-500 kcmil	20.3	43.1	6.1	(1)3.5" Hub Inst.	9817-9570 ①④	Steel	Not Incl.	K7T

- (1) Ground lug included.
- 2 Polycarbonate safety shield installed.
- ③ 7/8" barrel lock K.O. and bracket included.
- 4 2 hub openings-(1) 3.5" hub inst. and 1 CL plate inst.
- (5) 5 terminal for 3 phase, 3 wire or 1 phase 3 wire
- (6) Indicates what bypass, if any, is installed. If no bypass use 69623 or 58888.
- ① Lug extender installed line side.
- ® Cover includes hazardous voltage label.
- (9) "Residential Use" ink stamp.

Type K7T/K7SW 400/480A Bolt-In Meter Mounting Equipment

General Information:

Capacity: 400 amperes continuous, 480 amperes continuous/480 amperes maximum - 600 volts a.c.

Application: For use with 3 or 4 wire, single phase and polyphase self-contained, Type K watt/hour meters.

Enclosures: Constructed of 14 gauge galvannealed steel suitable for indoor or outdoor installations. Aluminum enclosures also available-

contact factory. All enclosures are NEMA type 3R.

Bypass: Separate manual type (2 required for K-5, 3 required for K-7) or rotating link. Both types have 100% bypass capacity.

Blocks: Glass fiber reinforced polyester plastic. High strength, arc and track resistant.

Terminals: 1/2" - 20 plated steel studs with nuts and captive Belleville washers to accommodate various pressure type lugs for conductors

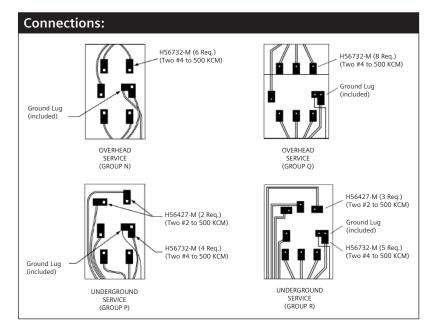
from #6 to 800 MCM Cu or Al. Require 3/4" socket wrench.

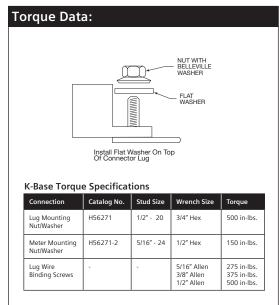
Meter Mounting: Stud type 5/16 - 24. 1/2" wrench required. Studs are positioned so the meter cannot be installed upside down.

JL: Type K-7 and K-7T are UL listed except as restricted by NEC wire-bending requirements. Both types may be wired for under

ground feed using parallel conductors on the line side. Type K-7T may also be wired using overhead feed with parallel conductors on the line side. All devices require parallel wiring on the load side for UL listing. Type K-7 devices are U.L. listed

for up to 600 amperes capacity when wired to NEC capacity.





K-Base Bypasses:

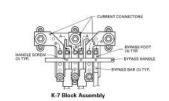
Instructions for installing and operating K-7 rotating link bypass #69623

To install bypass:

- 1. Remove the 3 nuts "A" from the studs extending from the 3 bypass bars.
- 2. Assure that bypass feet are vertically positioned in relation to the bypass handle as shown and the 3 handle screws are tight enough so that bypass feet do not turn.
- Install bypass assembly with the handle screws toward the top edge of the bypass handle as shown. Slide the 3 bypass feet over the exposed studs, through the holes in the bypass feet.
- 4. Loosen the 3 handle screws approximately 1/8 turn using a small standard-tip screwdriver
- 5. Re-install nuts "A" and tighten securely so that bypass feet are in the vertical, non-bypassed position.

To operate bypass:

- 1. Loosen the 3 nuts "A" located on the 3 bypass bars, 1 full turn.
- 2. Loosen the 3 nuts "B" located on the line side current connectors, 4 full turns
- 3. Slide the bypass handle from right to left, until the curved slots in the bypass feet rest against the studs on the current connectors.
- 4. Securely tighten all 6 nuts "A" and "B", while ensuring the bypass feet remain resting against the connector studs.





K-7 Bypass #58888 K-7 Bypass #H58888

K-7 Bypass #58888, 3 required. For use when removing meter from K-7 mounting device.

- Loosen nuts "A" and "B" 4 full turns.
 Place by pass under nuts shorting.
- Place bypass under nuts, shorting across from current connectors to bypass bars.
- Tighten all nuts securely

Owner's Meter Lever Bypass Multi-Position Metering

Common Features

- 125A continuous duty rated
- Ample wiring room
- 200A capable lever bypass position



UA3X11-ZG

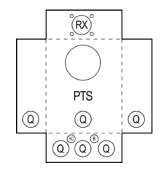
		Terminal Connectors					nsion	s (in.)					
Cover Style	Service	Line	Load	RH Pos. Load	Bypass for RH Position	w	н	D	Hub Opening	5th Jaw Kit No.	No. of Pos	Cont. Amps/Pos	Catalog Number
Ringless	OH/UG	#6-250 kcmil	#8-2/0	#6-250 kcmil	Lever	35.0	17.4	4.9	RX Cl. Plate	659-0121	3	125	UA3X11-ZG
Ringless	OH/UG	#6-250 kcmil	#8-2/0	#6-250 kcmil	Lever	43.2	17.4	4.9	RX Cl. Plate	659-0121	4	125	UA4X11-ZG
Ringless	OH/UG	#6-250 kcmil	#8-2/0	#6-250 kcmil	Lever	51.3	17.4	4.9	RX Cl. Plate	659-0121	5	125	UA5X11-ZG

Type PTS Transformer-Rated With Test Switch Provision

Common Features

- 20A continuous rated
- Ground lug available
- Steel or aluminum construction
- Split or solid cover construction
- OH and UG capabilities
- 600V rated
- Spacing for multiple test switch configurations
- Customized test switch and wiring





Knock	Knockouts (inches):								
B:	1/2, 3/4								
Q:	1, 1-1/4, 1-1/2								
AC:	1/4, 1/2								
RX:	Ø2.750 HUB 0P								

Consult the factory for other available options such as, but not limited to alternate enclosure and hasp material, kearnaloxed terminals, enclosures with special KO configurations, pre-wired units, test switch specifications and special labeling.

			Catalog	Numbers		Dimensions (in.)			Cont.		Ter-	Wire	
Socket Type	Ringless -Solid Cover		Ringless Split Cover		Ring Type - Split Cover		L W		D	Amp Rating	Hub Opening	minal Current	Range Potential
PTS6: 6 Jaw	9837-8200	9837-8201	9837-8202	9837-8203	9837-8204	9837-8205	20.0	12.0	4.5	20	RX Cl. Plate	#4-14	#8-14
	9837-8210	9837-8211	9837-8212	9837-8213	9837-8214	9837-8215	20.0	12.0	4.5	20	1" Hub Inst.	#4-14	#8-14
	9837-8220	9837-8221	9837-8222	9837-8223	9837-8224	9837-8225	20.0	12.0	4.5	20	1.25" Hub Inst.	#4-14	#8-14
	9837-8230	9837-8231	9837-8232	9837-8233	9837-8234	9837-8235	20.0	12.0	4.5	20	1.50" Hub Inst.	#4-14	#8-14
	9837-8240	9837-8241	9837-8242	9837-8243	9837-8244	9837-8245	20.0	12.0	4.5	20	RX Opening	#4-14	#8-14
PTS8: 8 Jaw	9837-8400	9837-8401	9837-8402	9837-8403	9837-8404	9837-8405	20.0	12.0	4.5	20	RX Cl. Plate	#4-14	#8-14
	9837-8410	9837-8411	9837-8412	9837-8413	9837-8414	9837-8415	20.0	12.0	4.5	20	1" Hub Inst.	#4-14	#8-14
	9837-8420	9837-8421	9837-8422	9837-8423	9837-8424	9837-8425	20.0	12.0	4.5	20	1.25" Hub Inst .	#4-14	#8-14
	9837-8430	9837-8431	9837-8432	9837-8433	9837-8434	9837-8435	20.0	12.0	4.5	20	1.50" Hub Inst.	#4-14	#8-14
	9837-8440	9837-8441	9837-8442	9837-8443	9837-8444	9837-8445	20.0	12.0	4.5	20	RX Opening	#4-14	#8-14
PTS13:13 Jaw	9837-8500	9837-8501	9837-8502	9837-8503	9837-8504	9837-8505	20.0	12.0	4.5	20	RX Cl. Plate	#4-14	#8-14
	9837-8510	9837-8511	9837-8512	9837-8513	9837-8514	9837-8515	20.0	12.0	4.5	20	1" Hub Inst.	#4-14	#8-14
	9837-8520	9837-8521	9837-8522	9837-8523	9837-8524	9837-8525	20.0	12.0	4.5	20	1.25" Hub Inst	#4-14	#8-14
	9837-8530	9837-8531	9837-8532	9837-8533	9837-8534	9837-8535	20.0	12.0	4.5	20	1.50" Hub Inst.	#4-14	#8-14
	9837-8540	9837-8541	9837-8542	9837-8543	9837-8544	9837-8544	20.0	12.0	4.5	20	RX Opening	#4-14	#8-14

General Information:

Capacity: 20 amperes, 600 volts a.c.

Application: Transformer-rated applications. Available with or without test switch and pre-wiring.

Enclosures: 14-gauge .063 aluminum or 16-gauge galvannealed steel suitable for indoor or outdoor installation.

Terminals: Set screw type.

Hubs: Interchangeable 1", 1-1/4", 1-1/2"

Finish: Aluminum unpainted unless specified. Steel enclosures have gray polyester powder coat finish.

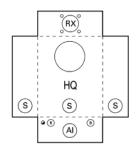
Test Switches: Standard 6 and 10 pole, 480-volt rated switches are available from stock. Special switches available upon request.

Type HQ-T Transformer-Rated Meter Mounting Equipment

Common Features

- Clamping jaw lever bypass
- 80A continuous rated
- Ground lug available
- Screw type terminals with pressure plate
- Steel or aluminum construction
- Glass filled polyester block construction
- 200% rated bypass
- Overhead and underground capabilities
- 600V rated





Knock	Knockouts (inches):							
① :	1/4							
B:	1/2, 3/4							
S:	1, 1-1/4, 1-1/2, 2, 2-1/2							
AI:	1, 1-1/4, 1-1/2, 2, 2-1/2, 3							
RX:	Ø2.750 HUB 0P							

Consult the factory for other available options such as, but not limited to alternate
enclosure and hasp material, kearnaloxed terminals, enclosures with special KO
configurations and special labeling.

	Catalog N	lumbers	Dimensions (in.)		Cont. Amp		Terminal Wire Range		
Socket Type	Removable Handle	Solid Handle	L	w	D	Rating	Hub Opening	Current Term	Potential Term
HQ-6T: 6 Jaw	9804-8544 9804-8548		17.5	10.0	5.0	80	RX Cl. Plate	#4-14	#8-14
	9804-8482	9804-8485	17.5	10.0	5.0	80	1" Hub Installed	#4-14	#8-14
	9804-8483	9804-8486	17.5	10.0	5.0	80	1.25" Hub Installed	#4-14	#8-14
HQ-8T: 8 Jaw	9804-8542	9804-8546	17.5	10.0	5.0	80	RX Cl. Plate	#4-14	#8-14
	9804-8419	9804-8456	17.5	10.0	5.0	80	1" Hub Installed	#4-14	#8-14
	9804-8422	9804-8459	17.5	10.0	5.0	80	1.25" Hub Installed	#4-14	#8-14
HQ-13T: 13 Jaw	9804-8543	9804-8547	17.5	10.0	5.0	80	RX Cl. Plate	#4-14	#8-14
	9804-8420	9804-8457	17.5	10.0	5.0	80	1" Hub Installed	#4-14	#8-14
	9804-8423	9804-8460	17.5	10.0	5.0	80	1.25" Hub Installed	#4-14	#8-14
	9804-8426	9804-8463	17.5	10.0	5.0	80	1.50" Hub Installed	#4-14	#8-14

General Information:

Enclosures:

Capacity: 80 ampere continuous, 600 volts a.c.

Application: 6 terminal, single phase 2 or 3 wire; 8 terminal 2 or 3 phase, 3 wire, HQ-13T - 3 phase, 4 wire wye or 4 wire delta. For use

with transformer-rated Class 10 or 20 meters. May also be used on self-contained applications up to 80 ampere load. Constructed of 16 gauge galvannealed steel with polyester powder coat finish. Also available in 12 gauge aluminum

upon request. All enclosures are NEMA type 3R.

Block Assembly: Glass fiber reinforced polyester. High strength, arc and track resistant.

Bypass: Lever-Operated Jaw Release - Moving lever up closes bypass, providing positive short circuiting of the current circuits and

releases jaw pressure on the meter current terminals providing easy removal of the meter. Also available is a removable bypass handle which allows a solid cover, #37943-2 for HQ-T or #54199-2 for HQ-TS, to be placed on the box with the bypass closed when it is necessary to remove the meter for in-shop repair or testing. Bypass capacity: 80 amp continuous.

Terminals: Set screw type with pressure plate. Current terminals will accommodate conductors from #4 to #14. Potential terminals will

accommodate from #8 to #14.

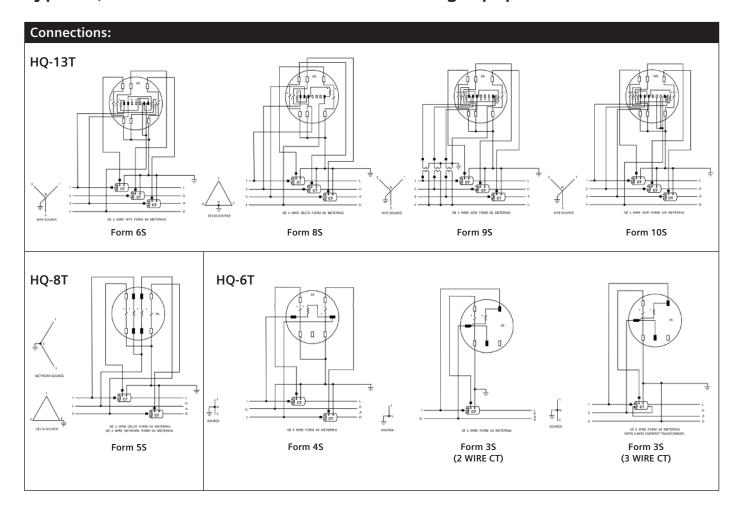
Hubs: Cover plate or single removable gasketless hubs are interchangeable.

UL: All sockets shown are UL approved.

Safety Shield: Track resistant polycarbonate transparent safety shield provides liberal insulation between potential jaws and terminals

and protection from accidental shorts and shocks.

Type HQ-T Transformer-Rated Meter Mounting Equipment

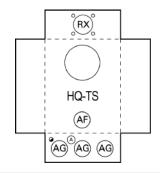


Type HQ-TS Transformer-Rated With Test Switch Provision

Common Features

- Clamping jaw lever bypass
- 80A continuous rated
- Ground lug available
- Screw type terminals with pressure plate
- Steel or aluminum construction
- Glass filled polyester block construction
- 200% rated bypass
- Overhead and underground capabilities
- 600V rated
- Spacing for multiple test switch configurations





Knock	Knockouts (inches):								
① :	1/4								
A:	1/2								
AF:	1, 1-1/2, 2, 2-1/2, 3								
AG:	3/4, 1, 1-1/4, 1-1/2, 2, 2-1/2, 3								
RX:	Ø2.750 HUB OP								

Consult the factory for other available options such as, but not limited to alternate
enclosure and hasp material, kearnaloxed terminals, enclosures with special KO
configurations and special labeling.

	Catalog N	lumbers	Dimensions (in.)		Cont. Amp		Terminal Wire Range		
Socket Type	Removable Handle	Solid Handle	L	. W D		Rating	Hub Opening	Current Term	Potential Term
HQ-6T: 6 Jaw	9804-8557	9804-8561		13.0	5.0	80	RX Cl. Plate	#4-14	#8-14
	9804-8494	9804-8497	19.0	13.0	5.0	80	1" Hub Installed	#4-14	#8-14
	9804-8495	9804-8498	19.0	13.0	5.0	80	1.25" Hub Installed	#4-14	#8-14
	9804-8496	9804-8499	19.0	13.0	5.0	80	RX Opening	#4-14	#8-14
HQ-8T: 8 Jaw	9804-8559	9804-8563	19.0	13.0	5.0	80	RX Cl. Plate	#4-14	#8-14
	9804-8518	9804-8521	19.0	13.0	5.0	80	1" Hub Installed	#4-14	#8-14
	9804-8519	9804-8522	19.0	13.0	5.0	80	1.25" Hub Installed	#4-14	#8-14
	9804-8669	9804-8523	19.0	13.0	5.0	80	RX Opening	#4-14	#8-14
HQ-13T: 13 Jaw	9804-8560	9804-8564	19.0	13.0	5.0	80	RX Cl. Plate	#4-14	#8-14
	9804-8530	9804-8533	19.0	13.0	5.0	80	1" Hub Installed	#4-14	#8-14
	9804-8531	9804-8534	19.0	13.0	5.0	80	1.25" Hub Installed	#4-14	#8-14
		9804-8532	19.0	13.0	5.0	80	RX Opening	#4-14	#8-14

General Information:

Capacity: 80 ampere continuous, 600 volts a.c.

Application: HQ-6TS - Single phase, 2 or 3 wire, HQ-8TS - 2 or 3 phase, 3 wire

HQ-13TS - 3 phase, 4 wire wye or 4 wire delta

For use with transformer-rated Class 10 or Class 20 meters and appropriate meter test switch.

Enclosures: Ringless. Constructed of 16 gauge galvannealed steel with baked enamel finish for indoor or outdoor installation. Also

available in 12 gauge aluminum upon request. Box is adequately dimensioned and has mounting holes provided for test

switch installation. All enclosures are NEMA type 3R.

Block Assembly: Glass fiber reinforced polyester. High strength, arc and track resistant.

Bypass: Jaw release type. Moving lever up closes bypass providing positive short circuiting of the current circuits and releases jaw

pressure on the meter current terminals providing easy removal of the meter. Also available is a removable bypass handle which allows a solid cover (#54199-2) to be placed on the box with the bypass closed when it is necessary to remove the

meter for in-shop repair or testing. Bypass capacity: 80 amp continuous.

Terminals: Set screw type with pressure plate. Current terminals will accommodate conductors from #4 to #14 copper or aluminum.

Potential terminals will accommodate conductors from #8 to #14 copper or aluminum.

Hubs: Available with cover plate or single removable gasketless hub. Hubs and cover plate are interchangeable.

UL: All sockets shown are UL approved.

Type HQ-TS Transformer-Rated With Test Switch Provision

General Information (continued):

Safety Shield: Track resistant polycarbonate transparent insulating safety shield provides protection from accidental shorts and shocks.

Potential terminals are mounted in the safety shield for ease of wiring and testing.

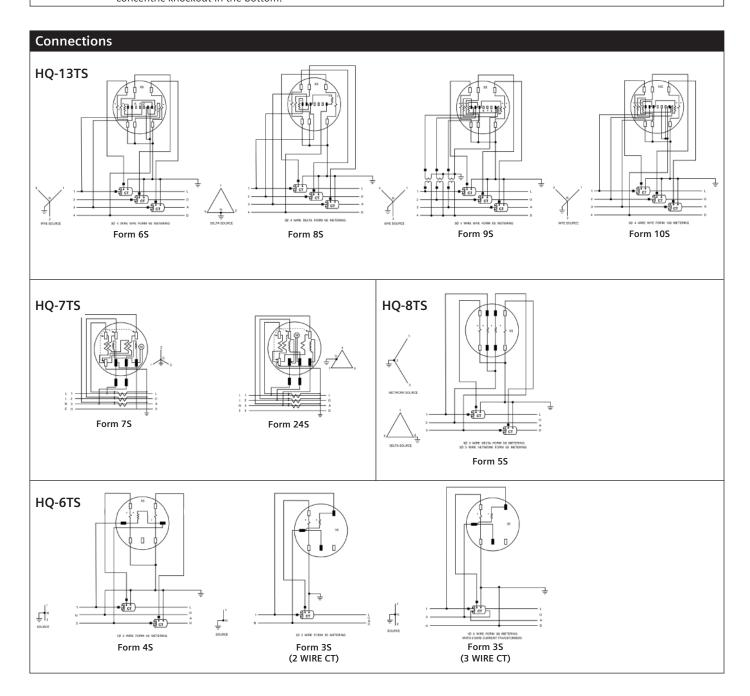
Test Switch An insulated mounting bracket is included below the meter socket for the customer installation of a standard test switch.

Mounting: Holes are provided for No. 10-32 mounting screws.

Knockouts: All box enclosures have one 1", 1 1/4", 1 1/2" concentric knockout in the back, and three 1", 1 1/4", 1 1/2" concentric

knockouts in the bottom. There are no knockouts in the sides. In addition, there are one 1/4" knockout and one 1/2", 3/4"

concentric knockout in the bottom.



200/320A 4-7 Terminal Pedestal And Breaker Combination

Common Features

- 200A and 320A continuous duty models available
- Factory installed lugs or studs
- Ground lug on all devices
- Horn or lever bypass (uses HQ lever bypass)
- Extension kits available for pedestals
- Breaker devices with provisions or installed breaker
- Pole mount units with breakers available
- Direct burial or pad mount capability







47604-9CH

UAB317-0PCH

UAPB317-PPCH

Pedestal

Cont.			Terminal Connec	tor		Dimensions (in,)		(in,)		F.1 .			
Amps Pos.	No. of Term.	Service	Line	Load	Bypass	W	Н	D	Hub Opening	5th Jaw Kit No.	Breaker	Breaker Type	Catalog Number
200	4	UG	4/0-comp. lug	#6-350 kcmil	Horn	8.0	64.5	4.5	Blank Top	H659-0121	None	N/A	UAP317-PPCH②
200	4	UG	#6-350 kcmil	#6-350 kcmil	Horn	8.0	64.5	4.5	Blank Top	H659-0121	None	N/A	UAP317-PPWI②
200	4	UG	4/0-comp. lug	See Breaker	Horn	8.0	64.5	4.5	Blank Top	H659-0121	200A-prov.	QPP	UAPB317-PPCH②
200	4	UG	4/0-comp. lug	See Breaker	Horn	8.0	64.5	4.5	Blank Top	H659-0121	200A-prov.	QPP	UAPB317-PPWI②
200	4	UG	4/0-comp. lug	#4-1/0	Horn	8.0	64.5	4.5	Blank Top	H659-0121	100A-inst.	QP	UAPC311-PPCH②
200	4	UG	4/0-comp. lug	#4-250 kcmil	Horn	8.0	64.5	4.5	Blank Top	H659-0121	200A-inst.	QPP	UAPC317-PPCH②
200	4	UG	4/0-comp. lug	#4-2/0	Horn	8.0	64.5	4.5	Blank Top	H659-0121	125A-inst.	QP	UAPC318-PPCH②
200	5	UG	#6-350 kcmil	#6-350 kcmil	Lever	11.0	56.0	6.0	Blank Top	N/A	None	N/A	40405P-9WI2
200	7	UG	#6-350 kcmil	#6-350 kcmil	Lever	11.0	56.0	6.0	Blank Top	N/A	None	N/A	40407P-9CH2
200	7	UG	#6-350 kcmil	#6-350 kcmil	Lever	11.0	56.0	6.0	Blank Top	N/A	None	N/A	40407P-9UE②
200	7	UG	(2) #4-350 kcmil	(2) #4-350 kcmil	Lever	11.0	56.0	6.0	Blank Top	N/A	None	N/A	40407P-9WI2
320	4	UG	3/8"-24 Stud	(2) #4-350 kcmil	Lever	13.0	56.0	5.0	Blank Top	H35815-2	None	N/A	47604P-9CH②
320	4	UG	1/0-600 kcmil	#6-350 kcmil	Lever	13.0	56.0	5.0	Blank Top	H35815-2	None	N/A	47604P-9WI②
320	4	UG	3/8"-24 Stud	#6-350 kcmil	Lever	13.0	56.0	5.0	Blank Top	H35815-2	(2) 200A-inst.	Q١	47604PB-9CH2
Comb	0												
200	4	ОН	#14-2/0	See Breaker	Horn	8.0	28.5	4.5	RX Opening	H659-0121	125A-prov.	QP	UAB111-0PCH②
200	4	ОН	#6-350 kcmil	#6-300 kcmil	Horn	8.0	28.5	4.5	RX Opening	H659-0121	200A-inst.	Q١	UAB317-0PCH①
200	4	OH/UG	(2) 1/0-600 kcmil	#6-350 kcmil	None	11.3	28.5	4.3	RX Cl. Plate	H659-0121	200A-inst.	Q١	UAB417-XG②
125	5	OH/UG	#6-250 kcmil	#2-1/0 CU, 2/0 AL	Horn	18.5	17.0	5.1	RX Cl. Plate	Installed	125A inst.	QN	LGMM0202B1125RJBX②
150	5	OH/UG	#6-250 kcmil	#1-300 KCMIL	Horn	18.5	17.0	5.1	RX Cl. Plate	Installed	150A inst.	QN	LGMM0202B1150RJBX②
200	5	OH/UG	#6-250 kcmil	#1-300 KCMIL	Horn	18.5	17.0	5.1	RX Cl. Plate	Installed	200A inst.	QN	LGMM0202B1200RJBX②
125	4	OH/UG	#14-2/0	See Breaker	None	10.9	20.8	4.4	RX Cl. Plate	H659-0121		QP	UAB111-XG②
100	4	OH/UG	#14-2/0	See Breaker	None	10.9	20.8	4.4	RX Cl. Plate	H659-0121		QP	UAB111-100②
125	4	OH/UG	#14-2/0	See Breaker	None	10.9	20.8	4.4	RX Cl. Plate	H659-0121		QP	UAB111-125②
200	4	OH/UG	#6-350 kcmil	See Breaker	None	11.6	27.8	5.2	RX Cl. Plate	H659-0121		QN/QP	UAB417-XPG②
150	4	OH/UG	#6-350 kcmil	See Breaker	None	11.6	27.8	5.2	RX Cl. Plate	H659-0121		QN	UAB417-150②
200	4	OH/UG	#6-350 kcmil	See Breaker	None	11.6	27.8	5.2	RX Cl. Plate	H659-0121		QN	UAB417-200②
200	4	UG	#6-350 kcmil	See Breaker	None	13.2	25.2	5.2	Blank Top	H659-0121		QN	UAB877-PG②
200	4	UG	#6-350 kcmil	See Breaker	None	13.2	25.2	5.2	Blank Top	H659-0121		QN	UAB877-200②

① Ring style cover.

Ringless style cover.

200/320A 4-7 Terminal Pedestal And Breaker Combination

General Information:

Capacity: HQ-4SP, HQ-5P, HW-7P: 200 and 320 amperes continuous, 600 volts a.c.

UAB: 100 and 200 amperes continuous, 600 volts a.c.

UAP: 200 amperes continuous, 600 volts, a.c.

Application: HQ-4SP, HQ-5P, HQ-7P: 3 phase, 4 wire wye or delta (7 terminal); 2 phase, 3 wire wye or delta (5 terminal). Single phase 3 wire

320 amp (4 terminal) for underground service.

UAB: Single phase, 3 wire (4 terminal) for overhead service. UAP: Single phase, 3 wire (4 terminal) for underground service.

Enclosures: HQ-4SP, HQ-5P, HQ-7P: and UAP: NEMA Type 3R ringless, 16 gauge polyester painted G-90 steel above ground, G-210 steel

below grade level.

UAB: NEMA Type 3R, ringless, 16 gauge polyester painted G-90 steel.

Block Assembly: HQ-4SP, HQ-5P, HQ-7P: Standard Type HQ block with glass filled polyester base.

UAB: Standard Type A residential block with strong, arc and track resistant, glass-filled polyester base.

UAP: Standard Type A residential block with strong, arc and track resistant, phenolic base.

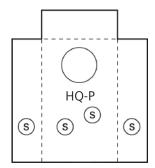
Terminals: HQ-4SP, HQ-5P, HQ-7P: Lay-in style tin-plated copper on load side; 3/8" studs on line side.

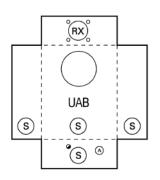
UAB and UAP: Lay-in style tin-plated extruded aluminum.

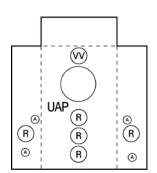
UL: All sockets shown are UL approved.

ANSI C-12.7: All sockets meet or exceed ANSI C-12.7 standards.

Knockout Diagrams:







Knock	Knockouts (inches):							
① :	1/4							
A:	1/2							
R:	1, 1-1/4, 1-1/2, 2							
S:	1, 1-1/4, 1-1/2, 2, 2-1/2							
VV:	2							
RX:	Ø2.750 HUB OP							

Breaker Table:									
Amps	Breaker	Туре							
100	L2100	UAPB/UAPC/UAB1							
125	L2125	UAPB/UAPC/UAB1							
150	L2150B	UAPB/UAPC							
200	L2200B	UAPB/UAPC							
200	∐22B200	UAB3, UAB4, 47604PB							
225	L2225B	UAPB/UAPC							

Extension Kits:	
Pedestal Type	Catalog Number
UAP	5007718
4040XP	5007720
47604P	5007719
Plate For Pad Mount	
UAP	5007714

Meter Mains

200A/400A Residential - 4 & 5 Terminal For 1 Phase, 3 Wire

		Dimensions (inches)		Hub						
Rating	Service	w	Н	D	Opening	Main Breaker	No. of Term.	Bypass	Cover Style	Catalog Number
200	OH/UG	30.0	14.0	5.0	RX Cl. Plate	200A inst.	4	None	Ringless	LG0408B1200RT
200	OH/UG	32.0	14.0	5.0	RX Cl. Plate	200A inst	4	None	Ringless	LG0816B1200RCT
200	OH/UG	27.0	14.0	5.0	RX Cl. Plate	None	4	None	Ringless	LG0606L1200R
200	OH/UG	27.0	14.0	5.0	RX Cl. Plate	None	4	None	Ringless	LG0606L1200RA*
400	ОН	29.0	27.0	6.0	HD Cl. Plate	None	4	Lever	Ringless	LG0404L1400RLM
400	ОН	29.0	27.0	6.0	HD Cl. Plate	200A inst. more 200A main	4	Lever	Ringless	LG0816B1400RLT

^{*} Aluminum enclosure.



LG0408B1200RT 4 space, 8 circuit feed thru lugs



LG0816B1200RCT 8 space, 16 circuit feed thru lugs



LG0606L1200R 12 space, 6 circuit LG0606L1200RA 2 or 4 pole breakers only




LG0404L1400RLM Accepts 2 main breakers 60-200A each




8 space, 10 circuit feed thru lugs

120/240V AC, 1 Phase, 3 Wire, Ring Type, 4 Jaw

Continuous				Dimens	ions (inc	hes)				
Duty Amps Per Pos.	Meter Pos. Per Pak	Vertical or Rectangular	Catalog Number	н	w	D	Hub Provisions	Main Bus Rating	Line Connectors (Factory Installed)	Milbank Equivalent
	2	Vertical	WTG2211	26.20	13.79	5.81	HD Cl. Plate	200amps	#6-300 kcmil	N/A
	3	Vertical	WTG3311	38.69	25.42	7.56	(2) HD Cl. Plate	300amps	#2-600 kcmil	N/A
125	4	Vertical	WTG4411	47.69	25.42	7.56	(2) HD Cl. Plate	400amps	(1) 1/0-750 kcmil or (2) 1/0-250 kcmil	N/A
	5	Rectangular	WTG4511	38.69	38.94	7.56	(2) HD Cl. Plate	400amps	(1) 1/0-750 kcmil or (2) 1/0-250 kcmil	N/A
	6	Rectangular	WTG4611	38.69	38.94	7.56	(2) HD Cl. Plate	400amps	(1) 1/0-750 kcmil or (2) 1/0-250 kcmil	N/A
	4	Vertical	WTG5411	47.69	26.47	7.56	(2) HD Cl. Plate	500amps	(2) #2-600 kcmil	N/A
	5	Rectangular	WTG6511	38.69	40.00	7.56	(2) HD Cl. Plate	600amps	(2) #2-600 kcmil	N/A
	6	Rectangular	WTG6611	38.69	40.00	7.56	(2) HD Cl. Plate	600amps	(2) #2-600 kcmil	N/A
	2	Vertical	WTG4212	29.69	28.53	7.56	(2) HD Cl. Plate	400amps	(1) 1/0-750 kcmil or (2) 1/0-250 kcmil	N/A
	3	Vertical	WTG4312	38.69	28.53	7.56	(2) HD Cl. Plate	400amps	(1) 1/0-750 kcmil or (2) 1/0-250 kcmil	N/A
200	4	Vertical	WTG4412	47.69	28.53	7.56	(2) HD Cl. Plate	400amps	(1) 1/0-750 kcmil or (2) 1/0-250 kcmil	N/A
200	4	Vertical	WTG6412	47.69	34.41	7.56	(2) HD Cl. Plate	600amps	(2) #2-600 kcmil	N/A
	5	Rectangular	WTG6512	38.69	46.22	7.56	(2) HD Cl. Plate	600amps	(2) #2-600 kcmil	N/A
	6	Rectangular	WTG6612	38.69	46.22	7.56	(2) HD Cl. Plate	600amps	(2) #2-600 kcmil	N/A
	6	Rectangular	WTG8612	38.69	51.03	7.56	(2) HD Cl. Plate	800amps	(2) 1/0-750 kcmil or (4) 1/0-250 or (4) 1/0-3/0	N/A







WTG6612

WTG3311

Service: Devices are rated for overhead and underground feed.


Hubs: Please see accessories on pages 72-73. Connectors: Included, see chart above.

Breakers: 125 Amp: use Siemens QP, Murray MP, or Talon LQ 200 Amp: use Siemens QS. See Page 63.


120/240V AC, 1 Phase, 3 Wire, Ringless, 5 Jaw

Continuous				Dimens	sions (in	ches)				
Duty Amps Per Pos.	Meter Pos. Per Pak	Vertical or Rectangular	Catalog Number	н	w	D	Hub Provisions	Main Bus Rating	Line Connectors (Factory Installed)	Milbank Equivalent①
	2	Vertical	WTG2211RJ	26.20	13.79	5.81	HD Cl. Plate	200amps	#6-300 kcmil	U2852-X
	3	Vertical	WTG3311RJ	38.69	25.42	7.56	(2) HD Cl. Plate	300amps	#2-600 kcmil	U2853-X
	4	Vertical	WTG4411RJ	47.69	25.42	7.56	(2) HD Cl. Plate	400amps	(1) 1/0-750 kcmil or (2) 1/0-250 kcmil	U2854-X
125	5	Rectangular	WTG4511RJ	38.69	38.94	7.56	(2) HD Cl. Plate	400amps	(1) 1/0-750 kcmil or (2) 1/0-250 kcmil	U2855-X
	6	Rectangular	WTG4611RJ	38.69	38.94	7.56	(2) HD Cl. Plate	400amps	(1) 1/0-750 kcmil or (2) 1/0-250 kcmil	U2856-X
	5	Rectangular	WTG6511RJ	38.69	40.00	7.56	(2) HD Cl. Plate	600amps	(2) #2-600 kcmil	None
	6	Rectangular	WTG6611RJ	38.69	40.00	7.56	(2) HD Cl. Plate	600amps	(2) #2-600 kcmil	None
	2	Vertical	WTG4212RJ	29.69	28.53	7.56	(2) HD Cl. Plate	400amps	(1) 1/0-750 kcmil or (2) 1/0-250 kcmil	U2862-X
	3	Vertical	WTG4312RJ	38.69	28.53	7.56	(2) HD Cl. Plate	400amps	(1) 1/0-750 kcmil or (2) 1/0-250 kcmil	U2863-X
200	4	Vertical	WTG4412RJ	47.69	28.53	7.56	(2) HD Cl. Plate	400amps	(1) 1/0-750 kcmil or (2) 1/0-250 kcmil	U2864-X
200	4	Vertical	WTG6412RJ	47.69	34.41	7.56	(2) HD Cl. Plate	600amps	(2) #2-600 kcmil	None
	5	Rectangular	WTG6512RJ	38.69	46.22	7.56	(2) HD Cl. Plate	600amps	(2) #2-600 kcmil	U2865-X
	6	Rectangular	WTG6612RJ	38.69	46.22	7.56	(2) HD Cl. Plate	600amps	(2) #2-600 kcmil	None
	6	Rectangular	WTG8612RJ	38.69	51.04	7.56	(2) HD Cl. Plate	800amps	(2) 1/0-750 kcmil or (4) 1/0-250 or (4) 1/0-3/0	U2866-X

① Milbank equivalents do not come equipped with line side lugs.



Lugs factory installed



WTG6612RJ

WTG3311RJ

Service: Devices are rated for overhead and underground feed.

Hubs: Please see accessories on pages 72-73..


Connectors: Included, see chart above.

Breakers: 125 Amp: use Siemens QP, Murray MP, or Talon LQ 200 Amp: use Siemens QS. See Page 63.


5th Terminal: Included.

120/240V AC, 1 Phase, 3 Wire, Ringless, 5 Jaw, Horn Bypass

Continuous				Dimens	ions (inch	ies)			l	
Duty Amps Per Pos.	Meter Pos. Per Pak	Vertical or Rectangular	Catalog Number	н	w	D	Hub Provisions	Main Bus Rating	Line Connectors (Factory Installed)	Milbank Equivalent
	2	Vertical	WTG2211RJB	26.20	13.79	5.81	HD Cl. Plate	200amps	#6-300 kcmil	N/A
	3	Vertical	WTG3311RJB	38.69	25.42	7.56	(2) HD Cl. Plate	300amps	#2-600 kcmil	N/A
	4	Vertical	WTG4411RJB	47.69	25.42	7.56	(2) HD Cl. Plate	400amps	(1) 1/0-750 kcmil or (2) 1/0-250 kcmil	N/A
125	5	Rectangular	WTG4511RJB	38.69	38.94	7.56	(2) HD Cl. Plate	400amps	(1) 1/0-750 kcmil or (2) 1/0-250 kcmil	N/A
	6	Rectangular	WTG4611RJB	38.69	38.94	7.56	(2) HD Cl. Plate	400amps	(1) 1/0-750 kcmil or (2) 1/0-250 kcmil	N/A
	5	Rectangular	WTG6511RJB	38.69	40.00	7.56	(2) HD Cl. Plate	600amps	(2) #2-600 kcmil	N/A
	6	Rectangular	WTG6611RJB	38.69	40.00	7.56	(2) HD Cl. Plate	600amps	(2) #2-600 kcmil	N/A
	2	Vertical	WTG4212RJB	29.69	28.53	7.56	(2) HD Cl. Plate	400amps	(1) 1/0-750 kcmil or (2) 1/0-250 kcmil	N/A
	3	Vertical	WTG4312RJB	38.69	28.53	7.56	(2) HD Cl. Plate	400amps	(1) 1/0-750 kcmil or (2) 1/0-250 kcmil	N/A
200	4	Vertical	WTG4412RJB	47.69	28.53	7.56	(2) HD Cl. Plate	400amps	(1) 1/0-750 kcmil or (2) 1/0-250 kcmil	N/A
	5	Rectangular	WTG6512RJB	38.69	46.22	7.56	(2) HD Cl. Plate	600amps	(2) #2-600 kcmil	N/A
	6	Rectangular	WTG6612RJB	38.69	46.22	7.56	(2) HD Cl. Plate	600amps	(2) #2-600 kcmil	N/A







WTG3311RJB

Service: Devices are rated for overhead and underground feed.

Hubs: Please see accessories on pages 72-73.

Connectors: Included, see chart above.


Breakers: 125amp: use Siemens QP, Murray MP, or Talon LQ 200amp: use Siemens QS. See Page 63.

5th Terminal: Included.

120/240V AC, 1 Phase, 3 Wire, Ringless, 5th or 7th Jaw, Lever Bypass

120/240V AC, 1 Phase, 3 Wire, Ringless, 5th or 7th Jaw, Lever Bypass

Continuous				Dimensions (inches)			Main Bus	Line Connectors		
Duty Amps Per Pos.		Rectangular	Catalog Number	н	w	D	Hub Provisions	Rating	(Order Lugs From Table Below)	Milbank Equivalent
	2	Vertical	WTGL4212RJ	36.75	33.50	9.00	(2) HD Cl. Plate	400amps	3/8" Studs	U4372-XT-5T9
	3	Vertical	WTGL4312RJ	49.75	33.50	9.00	(2) HD Cl. Plate	400amps	3/8" Studs	U4373-XT-5T9
200	4	Vertical	WTGL4412RJ	62.75	33.50	9.00	(2) HD Cl. Plate	400amps	3/8" Studs	U4374-XT-5T9
	5	Rectangular	WTGL6512RJ	49.75	53.38	9.00	(2) HD Cl. Plate	600amps	3/8" Studs	U4375-XT-5T9
	6	Rectangular	WTGL6612RJ	49.75	53.38	9.00	(2) HD Cl. Plate	600amps	3/8" Studs	U4363-XT-5T9



WTGL4412RJ

Service: Devices are rated for overhead and underground feed. Hubs: Please see accessories on pages 72-73.

Breakers: 125 Amp: use Siemens QP, Murray MP, or Talon LQ 200 Amp: use Siemens QS.

5th Terminal: Factory installed at the 9 o'clock position.

Bypass: Jaw clamping lever bypass, type HQ. Connector Kits (order 1 kit for line connections).

Connector Kits (order 1 kit for line connections)

L&G Kit #	Milbank Equivalent	Wire Range	Fits Catalog Numbers:
LK11600	K1540	up to (1) 600 kcmil per phase	All WTGLXXXXRJ
LK12350	K1350	up to (2) 350 kcmil per phase	All WTGLXXXXRJ
LK31600	K3441	up to (1) 600 kcmil per phase	All WTGLXXXXRJ
LK32350	K3442	up to (2) 350 kcmil per phase	All WTGLXXXXRJ

Circuit Breakers

Features

- Plug in
- UL listed for use with Talon branded meter combinations
- 1" Frame



Single Pole



Double Pole



4-Pole

Description	Amps	Catalog Number
1-Pole 120V	15	L115
1-Pole 120V	20	L120
2-Pole 120/240V	20	L220
2-Pole 120/240V	30	L230
2-Pole 120/240V	40	L240
2-Pole 120/240V	50	L250
2-Pole 120/240V	60	L260
2-Pole 120/240V	100	L2100
2-Pole 120/240V	125	L2125
4-Pole 120/240V	150	LN2150R
4-Pole 120/240V	200	LN2200R

Accessories	Catalog Number
Single Pole Padlocking Device	ECPLD1
Double Pole Padlocking Device	ECPLD2
4-Pole Padlocking Device	ECPQLN3
Handle Blocking Device (1 & 2 Pole)	ECQL1

Air Conditioning Disconnects

Fused and Non-fused

Features:

Flexibility

- 30-60 amperes
- 240 volts A.C.
- Padlock provisions
- Horsepower rated
- 10,000 A.I.C.
- New models available with internal GFCI receptacle
- Removable door
- Ample wiring space

Rugged Durability

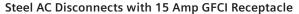
- Noryl® thermoplastic and powder coated G90 steel enclosures are corrosion resistant and extremely durable giving long maintenance free service
- Copper conductors
- Raised mounting embosses

Steel AC Disconnects

Ampere rating	Disconnect Type	Catalog Number	Horse power Rating		ons (inches V D	s)
30	Fused pullout	LF2030	3	7.3	5.0	2.1
60	Fused pullout	LF2060	10	8.0	5.0	2.1
60	Non-fused pullout	LN2060	10	7.3	5.0	2.1
60	Non-automatic switch	LNAS2060	10	7.3	5.0	2.1



Ampere rating	Disconnect Type	Catalog Number	Horse power Rating		ons (inches V D	;)
30	Fused pullout	LF2030PL	3	8.0	5.3	3.1
60	Fused pullout	LF2060PL	10	8.0	5.3	3.1
60	Non-fused pullout	LN2060PL	10	7.3	5.0	2.1
60	Non-fused pullout	LN2060PLX	10	8.0	6.0	5.8



Ampere rating	Disconnect Type	Catalog Number	Horse power Rating		ons (inches W D	s)
30	Fused pullout	LF2030GFCI	3	9.0	6.1	5.1
60	Fused pullout	LF2060GFCI	10	9.0	6.1	5.1
60	Non-fused pullout	LN2060GFCI	10	7.1	5.8	5.1
60	Non-automatic switch	LNAS2060GFCI	10	7.1	5.8	5.1



3					
		Copper		Aluminum	
Connector	Solid	Stranded	Solid	Stranded	
Line	#14-8	#14-3	#12-8	#12-3	
Load	#14-8	#14-3	#12-8	#12-3	
Neutral	#12-8	#12-2	#12-8	#12-2	
Equip. grnd.	#12-8	#12-2	#12-8	#12-2	









Spa Panels

For use as spa/hot tub service disconnect

Features:

- UL Listed
- Factory installed, 2-pole 50A or 60A GFCI breaker for 240V ground fault protection
- NEMA Type 3R outdoor enclosure
- 2 extra spaces (4 circuits manimum) for additional circuit breakers
- 125 Amp rated interior
- Factory installed 5 position ground bar
- Closure plate included
- Compact enclosure size
- Convenient standard package of 1
- Uses reliable Siemens circuit breakers

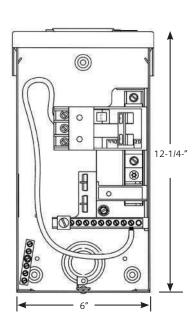
Amperage	Catalog Number	Receptacle Provision
30	LGP3S	TT130
50	LGP1S	L1450R







hub cover plate included



Metered Devices

Surface Mount Type





Features

- 125 ampere rating (125A MLO, 100A MB)
- 350 kcmil line side lugs
- Ring or ringless style covers
- Horn or lever bypass options
- Top and bottom feed options
- Factory installed light kit
- · Factory installed photocell
- Stainless steel latch and hasp
- Easy to open and close receptacle cover
- Pole-mounted water and CATV/phone kits
- High quality Siemens loadcenter interior and breakers

Pedestal Mount Types



Features

- 125 ampere rating (125A MLO, 100A MB)
- Ring or ringless style covers
- Single and back-to-back configurations
- 350 kcmil loopfeed lugs (back connected)
- Horn bypass option
- Direct burial and pad mount options
- · Factory installed light kit
- · Factory installed photocell
- · Stainless steel latch and hasp
- Easy to open and close receptacle cover
- Pole-mounted water and CATV/phone kits
- High quality Siemens loadcenter interior and breakers

Un-Metered Devices



Features

- 125 ampere rating (125A MLO, 100A MB)
- Loop feed models available
- Factory installed light kit
- Factory installed photocell
- Easy to open and close receptacle cover
- Slim design for 2 receptacle devices (7" wide)
- High quality Siemens loadcenter interior and breakers





Features

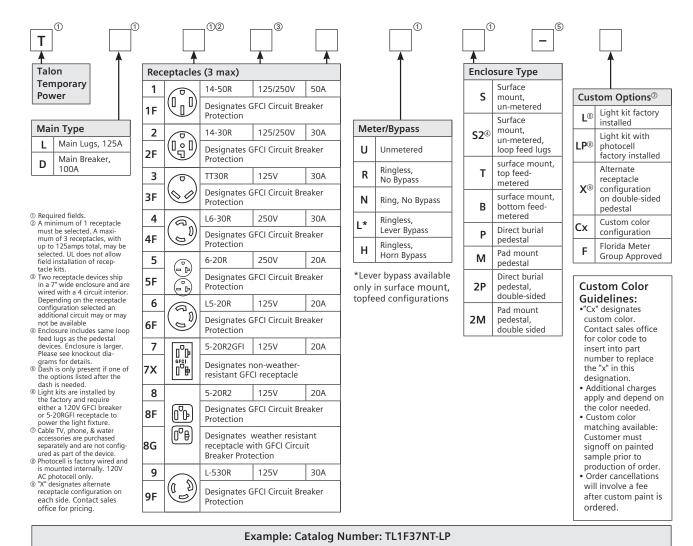
- 125 ampere rating (125A MLO, 100A MB)
- 350 kcmil loopfeed lugs (back connected)
- Single or back-to-back configurations
- Direct burial or pad mount options
- · Factory installed light kit
- Factory installed photocell
- Easy to open and close receptacle cover
- Externally attached water and CATV/phone kits
- High quality Siemens loadcenter interior and breakers





Build Your Own Catalog Numbering System

Follow the table below to configure a custom catalog number. Contact your local Talon agent or Siemens sales office for price and lead time. User assumes all responsibility for selecting proper configuration.



Given specifications:

- 125A Main Lugs
- 50A, 125/250V receptacle with GFCI circuit breaker
- 30A, 125V receptacle with a standard circuit breaker
- 20A, 125V GFCI weather resistant receptacle
- · Ring type meter at the top
- · Pedestal mount device
- Light option with photocell

Start with the power receptacle product line prefix identifier and choose the main type: (TL)

Step 2

Choose the first receptacle and its circuit breaker type: (1F)

Step 3

Choose the second receptacle and its circuit breaker type: (3)

Step 4

Choose the third receptacle and its circuit breaker type: (7)

Choose utility meter & bypass type required: (N)

Step 6

Choose enclosure type: (T)

Add dash and select light option with photocell: (-LP)

INSTALLER RESPONSIBLE FOR ENSURING UTILITY AND LOCAL CODE ACCEPTANCE

Most common items -See previous page to build your own catalog number

New Catalog Number	Mains Type	Enclosure Type	Meter Provision	Receptacle #1 ②	Receptacle #2 ②	Receptacle #3 ②	Options
Surface Moun	nt, Un-Metered						
TL17US①	125A Main Lug	Surface Mount	Un-Metered	14-50R	5-20R2 GFI W.R.	N/A	N/A
TL37US①	125A Main Lug	Surface Mount	Un-Metered	TT30R	5-20R2 GFI W.R.	N/A	N/A
TL77US①	125A Main Lug	Surface Mount	Un-Metered	5-20RGFI W.R.	5-20R2 GFI W.R.	N/A	N/A
TL137US①	125A Main Lug	Surface Mount	Un-Metered	14-50R	TT30R	5-20R2 GFI W.R.	N/A
TL577US①	125A Main Lug	Surface Mount	Un-Metered	6-20R	5-20R2 GFI W.R.	5-20R2 GFI W.R.	N/A
TL1F7US	125A Main Lug	Surface Mount	Un-Metered	14-50R, GFCI Brkr	5-20R2 GFI W.R.	N/A	N/A
TL1F3F7US	125A Main Lug	Surface Mount	Un-Metered	14-50R, GFCI Brkr	TT30R, GFCI Brkr	5-20R2 GFI W.R.	N/A
TL5F8G8GUS	125A Main Lug	Surface Mount	Un-Metered	6-20R, GFCI Brkr	5-20R2, GFCI Brkr, W.R.	5-20R2, GFCI Brkr, W.R.	N/A
TL1F3F7US2	125A Main Lug	Surface Mount	Un-Metered	14-50R, GFCI Brkr	TT30R, GFCI Brkr	5-20R2 GFI W.R.	Loop Feed Lugs
Surface Moun	nt, Metered						
TL77NT①	125A Main Lug	Top Feed	Metered- Ring	5-20R2 GFI W.R.	5-20R2 GFI W.R.	N/A	N/A
TL77NB①	125A Main Lug	Bottom Feed	Metered- Ring	5-20R2 GFI W.R.	5-20R2 GFI W.R.	N/A	N/A
TL77RT①	125A Main Lug	Top Feed	Metered- Ringless	5-20R2 GFI W.R.	5-20R2 GFI W.R.	N/A	N/A
TL77RB①	125A Main Lug	Bottom Feed	Metered- Ringless	5-20R2 GFI W.R.	5-20R2 GFI W.R.	N/A	N/A
TL137RT①	125A Main Lug	Top Feed	Metered- Ringless	14-50R	TT30R	5-20R2 GFI W.R.	N/A
TL577NT	125A Main Lug	Top Feed	Metered- Ring	6-20R	5-20R2 GFI W.R.	5-20R2 GFI W.R.	N/A
TL1F77NT	125A Main Lug	Top Feed	Metered- Ring	14-50R, GFCI Brkr	5-20R2 GFI W.R.	5-20R2 GFI W.R.	N/A
TL1F77RB	125A Main Lug	Bottom Feed	Metered- Ringless	14-50R, GFCI Brkr	5-20R2 GFI W.R.	5-20R2 GFI W.R.	N/A
TL5F77NT	125A Main Lug	Top Feed	Metered- Ring	6-20R, GFCI Brkr	5-20R2 GFI W.R.	5-20R2 GFI W.R.	N/A
TL5F77RT	125A Main Lug	Top Feed	Metered- Ringless	6-20R, GFCI Brkr	5-20R2 GFI W.R.	5-20R2 GFI W.R.	N/A
TL5F77RB	125A Main Lug	Bottom Feed	Metered- Ringless	6-20R, GFCI Brkr	5-20R2 GFI W.R.	5-20R2 GFI W.R.	N/A
Pedestal Mou	nt, Metered & Un	-Metered					
TL137UP	125A Main Lug	Burial Pedestal	Un-Metered	14-50R	TT30R	5-20R2 GFI W.R.	N/A
TL137NP	125A Main Lug	Burial Pedestal	Metered-Ring	14-50R	TT30R	5-20R2 GFI W.R.	N/A
TL1F3F7UP	125A Main Lug	Burial Pedestal	Un-Metered	14-50R, GFCI Brkr	TT30R, GFCI Brkr	5-20R2 GFI W.R.	N/A
TL138GUP	125A Main Lug	Burial Pedestal	Un-Metered	14-50R	TT30R	5-20R2, GFCI Brkr, W.R.	N/A
TL137UP-LP	125A Main Lug	Burial Pedestal	Un-Metered	14-50R	TT30R	5-20R2 GFI W.R.	Light & Photocell

Special Accessories

TL137U2P

special Accessories					
Catalog Number	Description	Notes			
TLAWATER ③	Water Connection Accessory	Accessories are intended to mount on each side of a direct burial or pad mount pedestal.			
TLATVP	Television & Phone Connection Accessory	 These accessories can be used independently provided they are mounted on a flat surface. Mounting these accessories to round poles is not recommended. 			
TLALFB	Loopfeed Replacement Block	Includes (1) assembly. Replacement only.			
TLA0816LG	Replacement interior for 10" wide devices	Replacement Only			
TLAMS200	TL Series Meter Socket	Replacement Only			
TLABULB	TL Series Light Bulb	Replacement Only			
TLAPC120V	TL Series Photocell	Replacement Only			

14-50R

TT30R

Un-Metered

① Stocked item. Status subject to change without notice.

125A Main Lug

- ② NEMA receptacle configurations listed.
- 3 Accessory consists of trough only. User must install pipe and water connection point.

Burial Pedestal-

Double Sided



5-20R2 GFI W.R.

Connector Lugs



Connector Lugs

Pressure type lugs for Talon's stud type meter mounting devices are made of 6061-T6 aluminum to provide high strength and high conductivity. All lugs are tin-plated to ensure low contact resistance and to reduce corrosion.

Allen or hex head pressure screws are furnished to provide excellent conductor spread for maximum binding action with the lug. All Talon lugs are listed with Underwriters Laboratories.

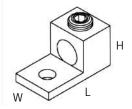
Pressure lug connectors for meter mounting devices

Device	Conductor	Stud	Pressure	Dimensions* (ir	iches)		Anti-Rotation	Catalog
Туре	Size	Opening	Screw Head	L	w	н	Feature	Number
	#6-350 kcmil	13/32"	9/16" Hex	2-1/4	1-1/8	1-1/4	No	H55890
HQ-4S	#6-350 kcmil	13/32"	5/16" Allen	2-1/4	1-1/8	1-1/4	No	H55890-1
HQ-5 S	#6-350 kcmil	13/32"	3/8" Allen	2-1/4	1-1/8	1-1/4	No	H57606-K
HQ-7S	(2) #6-250 kcmil	13/32"	5/16" Allen	2-3/16	1-5/8	1-3/16	No	H58022
HQ-4D	#4-500 kcmil	9/16"	3/8" Allen	2-13/16	1-1/2	1-9/16	No	H37892
HQ-5DM	(1) #4-600 kcmil or	9/16"	1/2" Allen	2-13/16	1-3/8	1-13/16	Yes	H60162
HQ-7D, HQ-7DF	(2) #1/0-250 kcmil	3/10	1/2 Alleli	2-13/10	1-5/6	1-15/10	No	H61300
K-4,5,7	(2) #6-350 kcmil	9/16"	5/16" Allen	2-7/8	1-57/64	1-1/4	No	H56425
K-4,5,7	(2) #4-500 kcmil	9/16"	3/8" Allen	2-13/16	2-1/16	1-9/16	No	H56425-M
K-4	(4) #6-350 kcmil	9/16"	5/16" Allen	2-7/8	3-15/16	1-1/4	No	H56426
K-4,5,7	(2) #6-350 kcmil	9/16"	5/16" Allen	4-15/16	1-1/8	2-1/16	Yes	H56427
K-4,5,7	(2) #2-500 kcmil	9/16"	3/8" Allen	4-1/4	1-1/8	1-13/16	Yes	H56427-M
K-5,7	#3/0-800 kcmil	9/16"	1/2" Allen	3-1/4	1-5/16	1-13/16	Yes	H56476
K-4,5,7	#3/0-800 kcmil	9/16"	1/2" Allen	3-1/4	1-5/16	1-13/16	Yes	H56477
K-5,7	(2) #4-500 kcmil	9/16"	3/8" Allen	2-13/16	2-5/32	1-9/16	No	H56490
K-5,7	(2) #4-350 kcmil	9/16"	5/16" Allen	2-7/8	1-59/64	1-1/4	Yes	H56732
K-5,7	(2) #4-350 kcmil	9/16"	5/16" Allen	2-7/8	1-59/64	1-1/4	No	H56732-1
K-5,7	(2) #4-500 kcmil	9/16"	3/8" Allen	2-13/16	2-5/32	1-13/16	Yes	H56732-M
K-4,5,7	#3/0-800 kcmil	9/16"	1/2" Allen	4-3/16	1-3/4	2-3/8	Yes	H56733
K-4,5,7 (Grd.)	#6-250 kcmil	9/16"	5/16" Allen	2-9/16	1-9/32	1-3/16	No	H56734
K-4,5,7	#3/0-800 kcmil	9/16"	1/2" Allen	3-15/16	1-3/4	1-13/16	Yes	H58852
K-4,5,7	(2) #6-350 kcmil	9/16"	5/16" Allen	3-15/16	1-1/8	1-1/2	Yes	H58853
K-4,5,7	(3) #6-250 kcmil	9/16"	5/16" Allen	2-7/8	2-31/64	1-7/16	Yes	H68752-1
K-4 extender	1/2-20 x 1-7/8" Stud	9/16"	None	4-1/4	1-1/4	2-3/8	Yes	H59299-1

Lug Extender

			Dimensions (inches)			Catalog
Device Type	Stud Opening	Stud Size	w	н	D	Number
K-4	9/16"	1/2-20 x 1-7/8"	4-1/4	1-1/4	2-3/8	H59299-1**

^{*} Dimensions do not include height of pressure screw with conductor installed.



^{**} Includes nut and washer assembly and washer.

Accessories

Removable Hub Kits



K-Base Accessories

	Description	Catalog Number
	K-7 only Isolated Neutral Kit	H69685-1
-111	K-7 Rotary Bypass - 600 Amp rated	H69623
No.	K-7 Rake Type Bypass - 600 Amp rated, temp use only	H58888
LEV .	K-4 Rake Type Bypass - 600 Amp rated, temp use only	H56495
**************************************	Insulated T-Handle Wrench Magnetic Hex Socket* *For use on meter Not for use on K7	H69232-1 H69546-1

Sealing Rings

Description	Catalog Number
Stainless Steel Snap Type	H54602
Stainless Steel Screw Type	H9738-8002
Black plastic meter opening cover	Н39968
Clear plastic meter opening cover (with plug-in feet)	H659-0162

UAT, UAS, MQ and HQ Accessories

	Description	Catalog Number
	Insulated 5th terminal kit - Type AS, AT only	H659-0120
	Grounded 5th terminal kit - Type AS, AT only	H659-0121
	Anti -Inversion Clip for HQ Sockets	H59676
	MQ 5th terminal kit - 9:00	H8059864
	HQ 5th terminal kit - 9:00 w/o wire	H35815-2
	HQ 5th terminal kit - 9:00 w/ wire	H35815-3
	HQ 5th teminal kit - 9:00 w/ 9" lead	H35815-5*
7-4	*For use with side wired devices only.	
	Grey touch-up paint -TUP61, 12 oz. can	XPT060
	Ground strap kit, HQ-5	35566-1
54	Ground lug kit, #14-2	H36503
	Add-on grounding lug for HQ/HQU	H55303
	HQ isolated neutral kit (for 200A only, not for use with 320A) *Includes neutral and isolation block	H64685-1*
10.	Neutral isolation kit for HQ (for 200A only, not for use with 320A) *Isolates existing neutral	H64690-1*
	Insulated Jumper	H36479
	7/8" Barrel Lock Guard	HBRLLOCK

Accessories

Cover Plates

Description	Catalog Number
Solid Cover for 10" x 17.5" Box	
Steel	H 37943-4
Aluminum	H 37943-5
Solid Cover for 13" x 19" Box	
Steel	H 54199-4
Aluminum	H 54199 -5
Solid Cover for 20" x 34" Box	
Steel	A-300706-4

C. T. Conversion Kits

Description	Catalog Number	
K-7 Adapter Block for CTs	A301555-3	
Blank Sliding Cover for K Base (order with A-301555-3)		
Steel (for K-4 or K-7)	HA-300529-3	
Aluminum (for K-4 or K-7)	HA-300529-4	

K- Base Lexan Shields and Replacement Sliding Plates

Description	Catalog Number
Lexan Shield for K7 (includes mounting hardware)	5007399-K
Lexan Shield for K4 (includes mounting hardware)	5007400-К
K-Base - All (Replacement)	
Steel Sliding Plate (w/ meter opening)	H56721
Aluminum Sliding Plate (w/ meter opening)	H56721-1

Conversion Kits ①

Description	Catalog Number
Convert 200A 7 Jaw Anchor to Talon HQ7	67959-1
Convert 200A 7 Jaw Anchor to Talon HQ7 with neutral	67959-3
Convert 200A 4/5 Jaw Anchor to Talon HQ5	68724-1

① Conversion kits are for use in anchor 200A lever bypass units. Self contained enclosures only.

Terms of Sale, Meter Mounting Device Applications

Terms of Sale

Transportation Charges: Prices listed are F.O.B. factory with freight prepaid and allowed on all shipments of orders of \$1,000 net or more for single shipments to one location.

Minimum Billing: \$400 net plus transportation charges.

Cancellation: Orders accepted by the factory can be cancelled only with the factory's consent and upon payment to the seller of reasonable charges incurred by the seller which will indemnify the seller against loss.

Returns: Goods may not be returned to Talon without written authorization from the factory. A minimum 20% restocking charge will be applicable on all returned goods. Credit will be given only for current production items in unopened cartons. All transportation charges paid by Talon will be deducted from such credit.

Terms: Standard/Stock Products:

2% 10th net 25th for invoices dated the 1st through the 15th of the month.

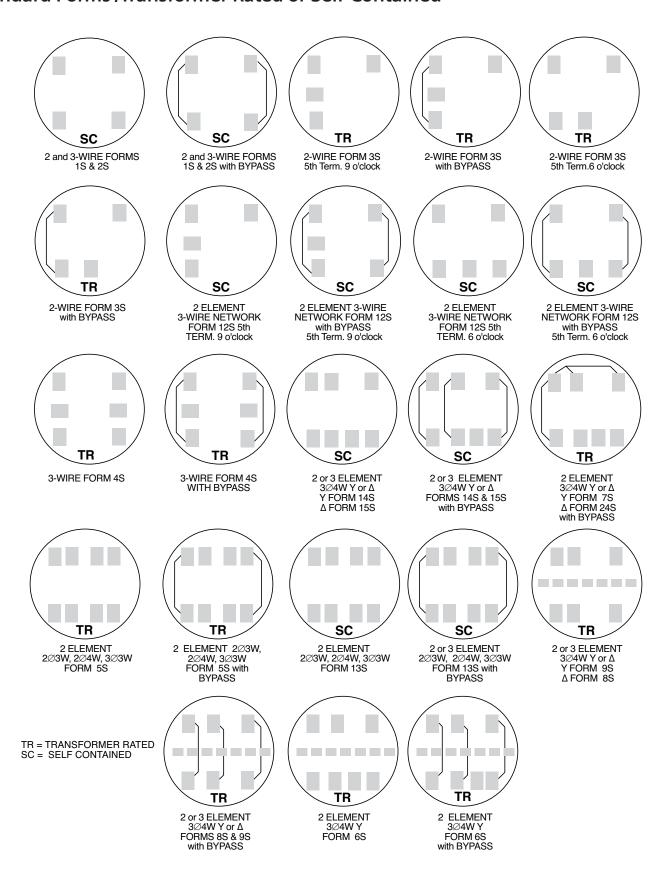
2% 25th net 10th for invoices dated the 16th through the 31st of the month.

Meter Mounting Device Applications

Electrical Service	Service Type	Meter Form	Socket Type	Standard Socket Catalog Number
1-phase	Self-contained, 3 wire	25	4 jaw 100A	AT-1
			4 jaw 200A	AT-3, AT-4, MQ-4, HQ-4
		2SE	4 jaw 320A	HQ-4S, HQ-4D
	Self-contained, bolt-in	2K	K4-400/480A	K-4, K-4UT
	Transformer-rated, 2 wire	35!	5 jaw 20A	HQ-6T, HQ-6TS, PTS-6
	Transformer-rated, 3 wire	45!	6 jaw 20A	HQ-6T, HQ-6TS
3-phase, 3 wire or network	Self-contained	125	5 jaw 100A	MQ-5, HQ-5
		125	5 jaw 200A	MQ-5, HQ-5
		12SE	5 jaw 320A	HQ-5SWT, HQ-5D
	Self contained bolt-in	12K	K-5 480/600A	K-5
	Transformer-rated	5S	8 jaw 20A	HQ-8T, HQ-8TS, PTS-8
3-phase, 4 wire Wye or Delta	Self-contained	145	7 jaw 100/200/320A MQ-7, H	MQ-7, HW-7
		15S		
		16S		
	Self-contained, bolt-in	14K	K-7 480/600A K-7	K-7, K-7T
		15K		
		16K		
	Transformer-rated	65	13 jaw 20A HQ-13T, HQ-13TS, PTS-13	
		85		HQ-13T, HQ-13TS, PTS-13
		95		

Watthour Meter Forms

Standard Forms /Transformer Rated or Self-Contained



Energization of Electrical Equipment

Important Information for Installers

Important Note

In addition to national and local electrical codes, many utilities have specific requirements for metering equipment. Always consult the serving utility for their specifications and requirements prior to ordering or installing meter mounting equipment.

Before Energizing

- A. Give equipment a thorough visual examination to determine that:
 - 1) No shipping or installation damage exists.
 - 2) Proper clearances have been maintained.
 - 3) All connections have been made.
 - 4) Equipment is clean and dry.
- B. Make a thorough examination to:
 - 1) Verify tightness of all bolted connections (see table below).
 - 2) Manually operate all circuit breakers, switches, relays, etc.
 - 3) Check rigidity of all mountings, bus bars and components.
 - 4) Use test equipment to check continuity of circuitry and integrity of insulation.
- C. All switches and circuit breakers should be in the "off" position.
- D. Verify that manual meter bypass (if applicable) is in non-bypass position.
- E. Install cover and/or close doors.
- F. If installation is not being energized at this time, follow "after-energizing" steps listed below. These steps will secure the installation in case of accidental energization.

When Energizing

- A. Use caution and follow established safety procedures:
 - 1) Wear safety apparel.
 - 2) Use safety equipment.
 - 3) Take action to prevent injury to yourself and others in the event of failure of the installation.
 - 4) Take action to prevent/decrease damage to property in the event of failure of the installation.
 - 5) If you are unsure how to safely energize the installation, get someone who is knowledgeable to do it.

After Energizing

- A. Secure the installation:
 - 1)To prevent accidental contact with energized parts, cover all openings with approved filler devices.
 - 2)To prevent unauthorized access, secure all covers and/or doors with approved security devices.
 - 3) Attach/post information to advise others of potential hazards associated with the installation.

Materials & Finishes

Reference Information

Materials

Steel Quality

The meter equipment listed in this catalog is made of galvanized steel (AISI* G90) to afford the best possible weather proofing.

*American Iron and Steel Institute.

Steel Sheet

16 gauge, galvanized, sheet: 1 1/4 oz./ sq.ft. class zinc-coated. (AISI G90).

14 gauge, galvanized, sheet: 1 1/4 oz./ sg.ft. class zinc-coated.

Aluminum Extrusion

Wire-Terminals: Alloy; 6061-T6, Tin-plated for Cu/Al wire.

Bus Bar: Alloy; 6101-O & 6063-O.

Aluminum Sheet

3000 series aluminum sheet, H14, or 5052 series aluminum sheet, H32. Where applicable thicknesses range from .064-.125.

Copper Sheet & Bus

Electrolytic copper with tin plating in most applications.

Insulating Materials

- In most units, support bases for current-carrying components are molded from fiberglass reinforced high-strength, track resistant, thermoset polyester molding compounds.
- Clear or black safety shields and polarity barriers are molded from high-strength, track resistant, polycarbonate molding compounds.
- Various sheet insulating materials, as appropriate for the application are utilized in the fabrication of flat, formed and punched component parts and barriers.

Finish

Process

ANSI 61 grey state-of-the-art electrostatically applied powder paint offers a durable, non-fading finish. For further information concerning the chemical analysis of the weather resistant finish, please contact the factory.

Metal Fastners

Zinc-coated with a chromate dip.

Legal Manufacturer

Talon Meter Mounting Devices Siemens Industry, Inc. 3617 Parkway Ln Peachtree Corners, GA 30092 United States of America

Telephone: +1 (800) 333-7421 www.talonmetering.com

Order No. RPSA-PRODS-1221

This document contains a general description of available technical options only, and its effectiveness will be subject to specific variables including field conditions and project parameters. Siemens does not make representations, warranties, or assurances as to the accuracy or completeness of the content contained herein. Siemens reserves the right to modify the technology and product specifications in its sole discretion without advance notice.

© 2021 by Siemens Industry, Inc.